THE SEMBLANCE OF SUCCESS IN NUDGING CONSUMERS TO PAY DOWN CREDIT CARD DEBT

CFPB 2019

BENEDICT GUTTMAN-KENNEY (U. CHICAGO BOOTH)

PAUL ADAMS (AUTORITEIT FINANCIËLE MARKTEN, AFM)
STEFAN HUNT (COMPETITION & MARKETS AUTHORITY, CMA)
DAVID LAIBSON (HARVARD)
NEIL STEWART (WARWICK BUSINESS SCHOOL)

NOT NECESSARILY REFLECTING POSITIONS OF THE FINANCIAL CONDUCT AUTHORITY (FCA), AFM OR CMA.

CREDIT CARD EXPERIMENT

Ex-ante test of potential regulation by UK Financial Conduct Authority (FCA) to reduce persistent credit card debt holding.

Pre-registered RCT with behaviorally-informed treatment.

Field experiment on 40.7k credit cards from large UK lender.

2nd UK lender stopped after one week of fieldwork.

FIXING MONTHLY PAYMENTS ABOVE MINIMUM PRODUCES BIG SAVINGS

Example: £1,000 debt (18.9% APR, no further spending)

Payment	Time to Repay Debt (years,months)	Interest Cost
Minimum Payment	18,6	£1,265
£25	5,1	£509
£50	2,0	£191

MINIMUM PAYMENT CALCULATION

Minimum payment = max{£5, total interest + fees + 1% balance}

AUTOMATIC MINIMUM PAYMENTS

Repeated minimum payers often enrolled in **automatic minimum payments** (type of 'Autopay'/'Direct Debit')

Automatic minimum payments...

'Good' - prevent forgetting to make payment 'Bad' - little debt pay down


[Sakaguchi, Stewart, & Gathergood, 2018]

3 | 17

DESIGN

CONTROL: AUTOMATIC PAYMENT OPTIONS WHEN OPEN CREDIT CARD (OPT-IN)

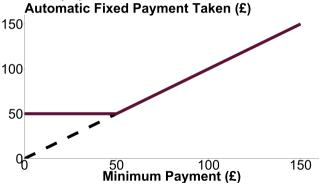
Automatic minimum, full + fixed payment options (or none)



remaining balance if this is lower

WHAT IS 'AUTOMATIC FIXED PAYMENT' OPTION?

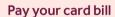
Automatic fixed payment taken = max{fixed £ amount, minimum payment} E.g. £50 automatic fixed payment



£5 automatic fixed payment = automatic minimum payment Why? Minimum payment = max{£5, total interest + fees + 1% balance}

TREATMENT: NO EXPLICIT AUTOMATIC MINIMUM PAYMENT OPTION

Automatic full + fixed payment options (or none)



Make a payment

Set up a Direct Debit

To set up a Direct Debit you'll need to be the account holder and be able to authorise payments from the account. Not the account holder or need joint signatures? Just download the Direct Debit instruction form fill it out and return it to

Not the account holder or need joint signatures? Just download the Direct Debit instruction form fill it out and return it to us by post. If your joint account only needs one signature, just complete the form below.

How much would you like to pay each month?

The amount will be reduced by any payments received since your last statement

Statement amount

You will clear your balance this way. If you make extra payments your direct debit will only reduce the difference to your last statement

This much



We'll collect your fixed amount or the minimum payment due, whichever is the greater. If you make extra payments, your direct debit will still collect the fixed amount or the remaining balance if this is lower

TREATMENT DESIGNED TO AUTOMATICALLY REDUCE DEBT

Increase automatic fixed payment enrolment



Increase automatic payments



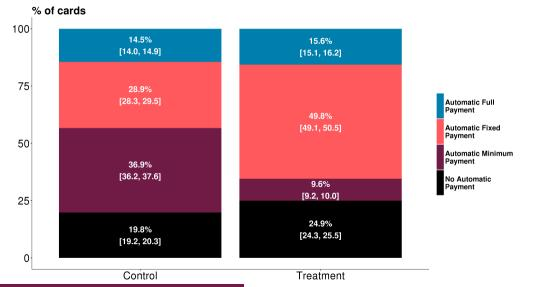
Increase payments above minimum



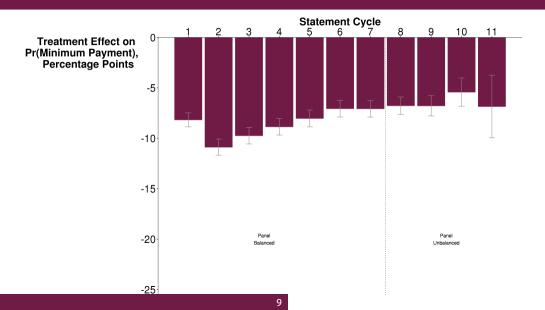
Decrease debt + interest costs

RESULTS

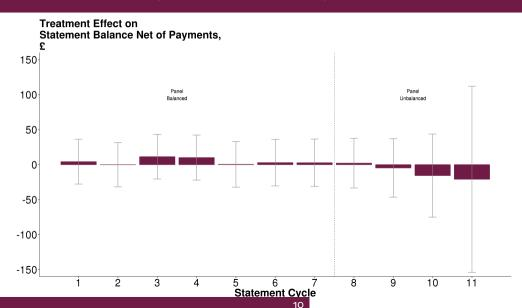
+21PP (+72%) AUTOMATIC FIXED PAYMENT ENROLMENT (STATEMENT 2)



-7PP (-24%) PAYING EXACTLY MINIMUM (AFTER 7 STATEMENTS)



NO CHANGE IN DEBT (AFTER 7 STATEMENTS)



PRECISE **ZERO AVERAGE TREATMENT EFFECTS** ON OTHER PRIMARY OUTCOMES (AFTER 7 STATEMENTS)

Outcome	Estimate (S.E.)
Any minimum payment	-0.0707***
	(0.0042)
Any full payment	0.0044
	(0.0037)
Any payment less than minimum payment	0.0038*
	(0.0019)
Statement balance net of payments	-0.0055
(% statement balance)	(0.0035)
Costs	-0.0003
(% statement balance)	(0.0006)
Transactions	0.0027
(% statement balance)	(0.0031)
CRA share of credit cards only paying minimum	-0.0264***
	(0.0027)
CRA share of credit cards making full payment	0.0013
	(0.0033)
CRA share of credit cards missing payment	-0.0001
	(0.0013)
CRA total credit card statement balances	-0.0056
net of payments (% statement balance)	(0.0031)

WHY NO DEBT REDUCTION?

3 OFFSETTING CONSUMER RESPONSES

- 1. Automatic fixed payments set 'too low'
- +17 pp automatic fixed payment enrolment

but only...

+8.7 pp where fixed payment not binding at minimum

(after 7 statements)

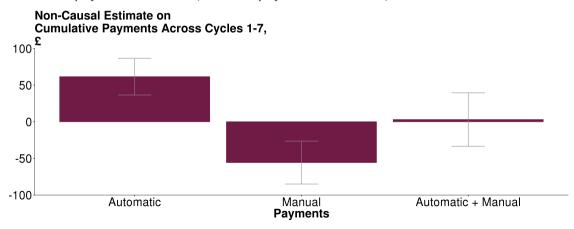
3 OFFSETTING CONSUMER RESPONSES

1. Automatic fixed payments set 'too low'

2. Manual payments decrease

DECOMPOSING FOR SUBSET **WITH** AUTOMATIC PAYMENTS (ENDOGENOUS, NON-CAUSAL ESTIMATE)

Automatic payments increase, manual payments decrease, zero net effect



ADDITIONAL MANUAL PAYMENTS INFREQUENT BUT LARGE

Of those with automatic payments set up... .. Manual payments are...

INFREQUENT: 8.5% make a manual payment

ADDITIONAL MANUAL PAYMENTS INFREQUENT BUT LARGE

Of those with automatic payments set up... .. Manual payments are...

INFREQUENT: 8.5% make a manual payment

LARGE: 40% of total (automatic+manual) payment value

	Automatic Payment	Manual Payment
Mean Payment Value	£110	£440
Median Payment Value	£50	£120

Note: Mean, median conditional on positive payment and rounded to nearest £10.

3 OFFSETTING CONSUMER RESPONSES

- 1. Automatic fixed payments set 'too low'
- 2. Manual payments decrease
- 3. Enrolment in any automatic payment fell

- **-4.3 pp any** automatic payment enrolment
- +0.4 pp missing (forgetting) a payment

TAKEAWAYS

I. REGULATION IS HARD

Sometimes evidence-based policy to not make policy. Test big interventions. But which? How much evidence needed?

II. CONSIDER OFFSETTING EFFECTS OF NUDGES

Offsetting effects can reduce effectiveness of nudges. Measure longer-term outcomes not just initial choices.

III. MORE RESEARCH INTO CREDIT CARD BORROWING

Less inert than 1st appeared. Rational inattention? Adjustment costs? What motivates + constrains timing + amounts of manual payments?

EXTRA SLIDES

SUMMARY STATISTICS

Outcome	Mean
Age (years)	36.46
Female (% cards)	46.06
Credit Limit (\pounds)	4312.49
Credit Score (0-100)	65.26
Purchases Rate (%)	22.85
Balance Transfer (% cards)	29.00
Any Automatic Payment Set-up (% cards)	78.33
Any Automatic Full Payment Set-up (% cards)	13.09
Any Automatic Fixed Payment Set-up (% cards)	29.77
Any Automatic Minimum Payment Set-up (% cards)	35.47
Credit Card Statement Balance (\pounds)	2164.49
Credit Card Statement Balance Net of Payments (£)	1962.52
Full Payment (% cards)	23.97
Between Full and Min Payment (% cards)	42.22
Minimum Payment (% cards)	30.12
Missed Payment (% cards)	3.69
Number of Full Payments Across Cycles 1-7	1.90
Number of Minimum Payments Across Cycles 1-7	2.04
Full Payments For 6+ Cycles (% cards)	18.05
Minimum Payments For 6+ Cycles (% cards)	19.18
Credit Card Statement Balance Net of Payments (% Statement Balance)	69.36
Payments Across Cycles 1-7 (£)	1277.27
Purchases Across Cycles 1-7 (£)	350.92
Costs Across Cycles 1-7 (£)	76.02
Interest Across Cycles 1-7 (£)	19.77
Fees Across Cycles 1-7 (£)	56.26
Total Credit Card Statement Balances (\pounds)	2364.92
Total Credit Card Statement Balances Net of Payments (£)	2001.35

PRIMARY OUTCOMES POOLED OVER STATEMENTS

Outcome	Estimate (S.E.)
Any minimum payment	-0.0809***
	(0.0033)
Any full payment	0.0044
	(0.0028)
Any payment less than minimum payment	0.004***
	(0.0011)
Statement balance net of payments	-0.006*
(% statement balance)	(0.0027)
Costs	-0.0001
(% statement balance)	(0.0002)
Transactions	0.0015
(% statement balance)	(0.002)
CRA share of credit cards only paying minimum	-0.0267***
	(0.0017)
CRA share of credit cards making full payment	0.0005
	(0.0023)
CRA share of credit cards missing payment	0.0004
	(0.0007)
CRA total credit card statement balances	-0.0039
net of payments (% statement balance)	(0.0022)

PRIMARY OUTCOMES DECOMPOSED BY AUTOMATIC PAYMENT ENROLMENT

Any minimum payment -0.088*** 0.0178**			
Any full payment	Outcome	Enrolled	Not Enrolled
Any full payment	Any minimum payment	-0.088***	0.0178**
Any payment less than minimum payment -0.0003 -0.0088 (0.0007) (0.007) Statement balance net of payments -0.0096** 0.012 (% statement balance) (0.0037) (0.0083) Costs -0.0007 -0.0004 (% statement balance) (0.0066) (0.0018) Transactions 0.0071* -0.0049 (% statement balance) (0.0035) (0.0067) (0.0067) (CRA share of credit cards only paying minimum -0.0355**** 0.0151*** (0.0032) (0.0052) (0.0052) (CRA share of credit cards making full payment 0.0048 -0.004 (0.0076) (CRA share of credit cards missing payment -0.0009 -0.0094*		(0.005)	(0.0066)
Any payment less than minimum payment	Any full payment	0.0078*	-0.0116
(0.0007) (0.007) (0.007)		(0.0039)	(0.0088)
Statement balance net of payments -0.0096** 0.012 (% statement balance) (0.0037) (0.0083) Costs -0.0007 -0.0004 (% statement balance) (0.0066) (0.0018) Transactions 0.0071* -0.0049 (% statement balance) (0.0035) (0.0067) CRA share of credit cards only paying minimum -0.0355**** 0.0151*** (0.0032) (0.0052) CRA share of credit cards making full payment 0.0048 -0.004 (0.0036) (0.0076) CRA share of credit cards missing payment -0.009 -0.0094*	Any payment less than minimum payment	-0.0003	-0.0088
(% statement balance) (0.0037) (0.0083) Costs -0.0007 -0.0004 (% statement balance) (0.0006) (0.0018) Transactions 0.0071* -0.0049 (% statement balance) (0.0035) (0.0067) CRA share of credit cards only paying minimum -0.0355**** 0.0151*** (0.0032) (0.0052) CRA share of credit cards making full payment 0.0048 -0.004 (0.0036) (0.0076) CRA share of credit cards missing payment -0.0099 -0.0094*		(0.0007)	(0.007)
Costs	Statement balance net of payments	-0.0096**	0.012
(% statement balance) (0.0006) (0.0018) Transactions 0.0071* -0.0049 (% statement balance) (0.0035) (0.0067) CRA share of credit cards only paying minimum -0.0355*** 0.0151*** (0.0032) (0.0052) CRA share of credit cards making full payment 0.0048 -0.004 (0.0036) (0.0076) CRA share of credit cards missing payment -0.0009 -0.0094*	(% statement balance)	(0.0037)	(0.0083)
Transactions 0.0071* -0.0049 (% statement balance) (0.0035) (0.0067) CRA share of credit cards only paying minimum -0.0355*** 0.0151*** (0.0032) (0.0052) CRA share of credit cards making full payment 0.0048 -0.004 (0.0036) (0.0076) CRA share of credit cards missing payment -0.009 -0.0094*	Costs	-0.0007	-0.0004
$ \begin{array}{cccccccccccccccccccccccccccccccccccc$	(% statement balance)	(0.0006)	(0.0018)
$ \begin{array}{cccccccccccccccccccccccccccccccccccc$	Transactions	0.0071*	-0.0049
CRA share of credit cards making full payment 0.0048 -0.004 CRA share of credit cards missing payment -0.0009 -0.0094*	(% statement balance)	(0.0035)	(0.0067)
CRA share of credit cards making full payment 0.0048 -0.004 (0.0036) (0.0076) CRA share of credit cards missing payment -0.0009 $-0.0094*$	CRA share of credit cards only paying minimum	-0.0355***	0.0151***
(0.0036) (0.0076) CRA share of credit cards missing payment -0.0009 -0.0094*		(0.0032)	(0.0052)
CRA share of credit cards missing payment -0.0009 -0.0094*	CRA share of credit cards making full payment	0.0048	-0.004
		(0.0036)	(0.0076)
(0.0006) (0.0047)	CRA share of credit cards missing payment	-0.0009	-0.0094*
(1200.0)		(0.0006)	(0.0047)
CRA total credit card statement balances -0.0092** 0.0046	CRA total credit card statement balances	-0.0092**	0.0046
net of payments (% statement balance) (0.0034) (0.0075)	net of payments (% statement balance)	(0.0034)	(0.0075)

SECONDARY OUTCOMES

Outcome	All
Any automatic payment set-up	-0.0427***
	(0.0041)
Any automatic minimum payment set-up	-0.2173***
	(0.0041)
Any automatic fixed payment set-up	0.1678***
	(0.0045)
Any automatic fixed payment set-up	0.0865***
exceeding contractual minimum payment	(0.0043)
Any automatic full payment set-up	0.0069*
	(0.0028)
Cumulative payments across statements	7.0689
	(16.219)
Cumulative automatic payments across statements	27.7215**
	(10.364)
Cumulative manual payments across statements	-18.888
	(13.9749)
Total payments (% statement balance)	0.0064
	(0.0034)
Automatic payments (% statement balance)	0.0075**
	(0.0027)
Manual payments (% statement balance)	-0.0005
	(0.003)
Payments via both automatic AND manual	0.0131***
	(0.0026)
Automatic payments as a % of total payments	-0.0061
	(0.0051)