EXHIBIT L

Captive Strategy

- Landscape loans will have choice of PMI / LDPRA
 - Estimated date February, 2007.
 - Borrower choice, all products and tiers.
- Use leverage to re-negotiate Captives with MI's.
 - Open RFP?
 - Additional players (MGIC / RMIC).
 - Self-adjusting captive risk corridors.
 - Premiums for Bulk.
 - Premiums for Lender Funded MI.
 - **Product**
 - Execution Information (what other's are doing).
 - Scoring Models.
- Engage Milliman
 - # of Captives
 - Corridors
 - **o** Risk Transferance / Optimization
 - <60 Credits
 - New RESPA Opinion

EXHIBIT M

From:	Rosenthal, Sam (MBS) [Sam.Rosenthal@mortgagefamily.com]
Sent:	1/8/2007 12:48:51 PM
To:	walkerdt@ugcorp.com; nnichole@ugcorp.com
Subject:	FW: Estimated Atrium Trust Values as of December 31, 2006

Attachments: Jan 2007 Estimate of Capital Release.xls

Hi gentlemen - let's talk this morning. I think that I can get on this page as our recommendation. I appreciate the creativity and willingness to work on this.

I believe that we might be able to go a bit further than you suggested. It is my understanding that Book Years 1996, 1995, 1994-1993 are finished. Thus, I don't think that we are obligated to hold any capital against them. It is no longer our risk - we are no longer receiving any premiums, Atrium is out of the transaction entirely.

Thus, I believe that the contingency reserve for these years should go to zero. If this is the case, then I calculate that we can receive 52,734,498.50 of capital back, as opposed to the \$44.9mm that your team calculated.

Take a peek at the page called "test". Let me know if you agree. If yes, I would like to present this page to the powers that be at Atrium and convince them that this is a good plan. (I realize that you still have to get this approved internally).

Give me a call, I am here all day and look forward to discussing this with you.

Thanks. Sam 856-917-0182

Message

----Original Message-----From: walkerdt@ugcorp.com [mailto:walkerdt@ugcorp.com] Sent: Thursday, January 04, 2007 9:14 AM To: Rosenthal, Sam (MBS) Cc: nnichole@ugcorp.com Subject: Estimated Atrium Trust Values as of December 31, 2006

Sam,

Attached is a spreadsheet showing estimated accounts for Atrium as of 12/31/2006 relevant to the required trust balances.

If UGRIC and Atrium agreed to an amendment of the capital required for the 2001 and prior books to equal just the required contingency reserves of those books on an ongoing basis, then the capital required as of 12-31-2006 would be reduced by our estimate by about \$44.9 million as shown in the attached spreadsheet. This \$44.9 million would be the potential release from the trusts.

I believe this to be a comparable number to the \$34 million we discussed in December, but updated to reflect the estimated 4th quarter accounts for Atrium.

I do not believe a commutation would be necessary -- just an amendment of the required capital -- although we are still investigating how the GSE's MI Eligibility requirements for captive capital might impact us here.

This would require approval, of course, of senior management and risk

(See attached file: Jan 2007 Estimate of Capital Release.xls)

Dan Walker Senior Vice President, Structured Products AIG United Guaranty 800-334-8966 ext 0270

This communication from United Guaranty Corporation or its subsidiary is directed to and is for the use of the individual or entity to which it is addressed. It may contain information that is confidential and exempt from disclosure under applicable law. If you are not the intended recipient, you are hereby notified that any distribution, dissemination, or copy of this communication is strictly prohibited. If you have received this communication in error, please contact the sender immediately, and then delete or destroy the material in its entirety.

EXHIBIT N

2014-CFPB-0002 Document 43-N Filed 10/31/2014 Page 2 of 4

AMENDMENT # 7 TO REINSURANCE AGREEMENT

BY AND BETWEEN

UNITED GUARANTY RESIDENTIAL INSURANCE COMPANY

AND

ATRIUM INSURANCE CORPORATION

Pursuant to Section16.2 of the Reinsurance Agreement by and between United Guaranty Residential Insurance Company ("UGRIC"), as Ceding Company, and Atrium Insurance Corporation, as Reinsurer, dated January 1, 1997, as amended by Amendment #1 dated as of January 1, 1998, as amended by Amendment #2 dated as of January 1, 2000, as amended by Amendment #3 dated as of November 27, 2001, as amended by Amendment #4 dated as of December 11, 2003, as amended by Amendment #5 dated as of June 1, 2005, as amended by Amendment #6 dated as of July 6, 2006, (collectively, the "Agreement") the Agreement is hereby amended effective as of February 1, 2007 as follows:

Section 13.2 is deleted in its entirety and replaced with the following:

13.2 For each Policy Year beginning on or after April 1, 1997 and prior to January 1, 2003, the capital fund portion of the Trust Account shall be funded in an initial amount of two million dollars (\$2,000,000) or twenty (20) basis points per one billion dollars (\$1,000,000,000) of new insurance written. This funding must be made on or before December 31 of the respective policy year. For all Policy Years, the Reinsurer shall deposit into the Trust Account such amounts, if any, as are necessary to attain a balance in the Trust Account equal to the reserves required in Section 13.3, plus an amount (the "Reinsurer's Capital Deposit") equal to the product of (i) ten percent of the difference between the Reinsurer Limit and the Reinsurer Attachment and (ii) the amount of the Original Risk in Force.

The Reinsurer shall not be entitled to receive dividends from the Trust Account, unless the Trust Account is, at the time of such proposed dividend, funded in an amount equal to the reserve required under Section 13.3, plus an amount equal to the total, for all Policy Years, of the amount determined for each Policy Year as follows:

a) for Policy Years 2002 and later, the greater of (i) the "Reinsurer's Capital Requirement", an amount equal to two times the Reinsurer's Capital Deposit, or (ii) the Contingency Reserve,

b) for Policy Years 2001 and prior, the Contingency Reserve,

<u>provided</u> that the capital portion of the Trust Account for all Policy Years combined shall not be less than the greater of the capital required by the Fannie Mae Mortgage Insurance Eligibility Guidelines or that required by 2014-CFPB-0002 Document 43-N Filed 10/31/2014 Page 3 of 4

the Freddie Mac Mortgage Insurance Eligibility Guidelines, as calculated by UGRIC.

Furthermore, no dividends shall be disbursed to the Reinsurer from the Trust Account by the Trustee prior to January 1, 2005.

Whenever the Trust Account is less than that required by Sections 13.2 and 13.3, Reinsurer is prohibited from paying any dividends. Ceding Company shall remit all Reinsurance Premiums to the Trustee under the Trust Agreement, and all investment income, dividends, and capital gain from, and other increase in, the assets of the Trust Account shall be added to the capital portion of the Trust Account, except that (i) operating and management expenses of up to one hundred thousand dollars (\$100,000) per year and (ii) federal income tax payments due from Reinsurer and attributable to this Agreement may be withdrawn from the investment income, dividends, capital gain from, or other increase in, such assets. The amount actually payable pursuant to clause (i) of this paragraph shall not exceed the Ceding Company's pro-rata share of operational expenses after taking into account the portion of all operating expenses fairly allocable to other mortgage guaranty insurance companies ceding business to the Reinsurer. In no event will the amount be payable pursuant to clauses (i) and (ii) of this paragraph if the Trust Account is less than the reserves required in Section 13.3 for all Policy Years, plus the greater of: (a) the aggregate Reinsurer's Capital Deposit for all Policy Years reduced by Net Losses paid by Reinsurer, or (b) the Contingency Reserve. If Reinsurer experiences an underwriting loss in any given calendar year and, as a result thereof, receives a federal income tax refund then Reinsurer shall remit to the Trust Account within 45 days after such receipt an amount equal to the lesser of: (i) the amount of the federal income tax refund attributable to the underwriting loss or (ii) the amount paid under clause (ii) of this paragraph for the prior two calendar years. Total capital shall consist of common capital stock, gross paid in and contributed surplus, unassigned funds (surplus), and statutory contingency reserves.

All other terms of this Agreement remain the same.

IN WITNESS WHEREOF, this Amendment #7 has been duly executed by the Parties hereto.

UNITED GUARANTY RESIDENTIAL INSURANCE COMPANY

Bv: Daniel T. Walker

Dated: 2-8-2007

Senior Vice President - Structured Products

mu Attest: Hilly Holly R. Morris

Structured Products Analyst

Dated: 2-8-07

ATRIUM REINSURANCE CORPORATION

Dated: 2/19/07 By: MNA 12-


Name and title: Mark & DAVALLY SUR, CFD

Attest: <u>Preduce</u>, <u>Kinkler</u>, Dated: <u>2/20/07</u> Name and title: <u>Fredric J. Kinkler</u>, <u>Tr.</u>, <u>Assistant</u> Secretary

EXPIRATION NOTICE: All parties to this Agreement 3-44 shall execute this Amendment #7 before 11:59 PM on February 28, 2007, or the amendment will be void in its entirety. After the expiration date, a new amendment will be circulated with a revised effective date of 30 days later than stated herein.

EXHIBIT O

Protective Order



Protective Order

rotective Order

10

4

CONFIDENTIAL PHH-MUNOZ 12183

Destanting Order	
Protective Order	

CONFIDENTIAL PHH-MUNOZ 12184

MUNOZ 12185

PHH-MUNOZ 12186

	FIOLE	17 - 31		
Protective Order		Document 43-O	Filed 10/31/2014	Page 8 of 17

CONFIDENTIAL PHH-MUNOZ 12187

.

Protective Order	

÷.

Protective Order	

CONFIDENTIAL PHH-MUNOZ 12194

Protective Order

EXHIBIT P

From:	Steven Beagles [steven.beagles@pmigroup.com]
Sent:	10/27/2006 4:02:19 PM
To:	Rosenthal, Sam (MBS) [Sam.Rosenthal@mortgagefamily.com]
CC:	Kim Schubert [kim.schubert@pmigroup.com]; Kwang Lim [kwang.lim@pmigroup.com]
Subject:	RE: data for captive analysis

Sam – as long as you think the tape that you send will be representative of your insured business mix then that should be fine.

Let's start with that and if we jointly decide that we need more then we can deal with that later.

Best,

Message

Steve

Steve Beagles

Director, Captive Reinsurance PMI Mortgage Insurance Co. 925-658-6630 (direct) 925-639-7951 (mobile) steven.beagles@pmigroup.com

From: Rosenthal, Sam (MBS) [mailto:Sam.Rosenthal@mortgagefamily.com]
Sent: Friday, October 27, 2006 4:44 AM
To: Steven Beagles
Cc: Kim Schubert; Kwang Lim
Subject: RE: data for captive analysis

I am going to work with someone on my team to create another tape. I am thinking that one more tape is probably sufficient – perhaps from the last large year where we 1) did a lot of volume and 2) did a significant amount of refinances. Let me know if you believe that is satisfactory. If you want more, we can probably provide – let's talk.

I have also listed some additional answers in the body of the e-mail below.

From: Steven Beagles [mailto:steven.beagles@pmigroup.com]
Sent: Thursday, October 26, 2006 6:23 PM
To: Rosenthal, Sam (MBS)
Cc: Kim Schubert; Kwang Lim
Subject: data for captive analysis

Sam,

It was great to have a chance to meet you in person at the MBA the other day.

I think we have some interesting things to work on and look forward to co-developing something that will be long-term sustainable.

In that regard, I think we discussed gathering some additional data to use in modeling a risk-based structure. There will essentially be 1) a model that we develop that will enable us to determine an entry point and layer given a mix of business at various time points and then 2) a model to help project what performance might look like under different scenarios.

2014-CFPB-0002 Document 43-P Filed 10/31/2014 Page 3 of 3 If possible – we would like to ask for the following data: (same format as the tape that you provided before):

- Production sample by vintage going back 3 to 5 years (ideally this should be split up into years so we can match to a book-year). This should be a representative sample of what would have been MI insured loans. As per the comment above.
- Expectation of go-forward loan mix (if it's the data that you already sent then that's fine). Again assuming that what you sent would have MI on it. My expectation is that it will look just like the data tape that we sent to you.
- Volume expectations on a go-forward basis. This doesn't necessarily have to be the amount of business that will come to PMI. We could look at it from an aggregate standpoint. We just want to make sure we scale properly in the analysis (e.g. so you don't see large jumps from one book year to another). I anticipate that we will create approximately \$2Billion of Insurable loans in 2007.

I think that will be a good start. What we will do in the meantime is develop some thinking and methodology around the actual risk-based entry point and layer for further discussion. Think high cede, late attachment, short corridor, low capital, fast dividend!


Again – it was great to meet you and we look forward to working with you. It was great meeting you guys too – we look forward to working with you as well. Sam

Steve

Steve Beagles

Director, Captive Reinsurance PMI Mortgage Insurance Co. 925-658-6630 (direct) 925-639-7951 (mobile) steven.beagles@pmigroup.com

EXHIBIT Q



PROPERTY AND CASUALTY

2008

2014-CFPB-0802 0200 2020 8 4 4 00 0014 0 0 9 3 of 196

ANNUAL STATEMENT FOR THE YEAR 2008 OF THE Atrium Insurance Corporation

Statement of Actuarial Opinion



15800 Bluemound Road Safe 400 Broothink, WI 53005-8069 USA Tel +1 262 784-2350 Fax +1 262 784-6388

milliman.com

STATEMENT OF ACTUARIAL OPINION

Annual Statement of Atrium Insurance Corporation For the Year Ended December 31, 2008

IDENTIFICATION

I, Michael C. Schmitz, am associated with the firm of Milliman, Inc. I am a member of the American Academy of Actuaries and meet its qualification standards for Statements of Actuarial Opinion regarding fire and casualty insurance company statutory Annual Statements. I am also a Fellow of the Casualty Actuarial Society. I was appointed by the Board of Directors of Atrium Insurance Corporation ("the Company") on December 31, 2001 to render this opinion.

The loss and loss adjustment expense reserves are the responsibility of the Company's management; my responsibility is to express an opinion on those reserves based on my review.

SCOPE

I have examined the reserves listed in Exhibit A, as shown in the Annual Statement of the Company as prepared for filing with state regulatory officials, as of December 31, 2008. The items upon which I am expressing an opinion, as shown in Exhibit A, reflect the disclosures shown in Exhibit B.

The Company writes no long duration contracts, defined as contracts, excluding financial guaranty contracts, mortgage guaranty contracts, and surely contracts, that fulfill both of the following conditions: (1) the contract term is greater than or equal to thirteen months and (2) the insurer can neither cancel nor increase the premium during the contract term.

In forming my opinion on the loss and loss adjustment expense reserves, I relied upon data and related information prepared by the Company. In this regard, I relied on Mr. Mark Danahy, Senior Vice President and Chief Financial Officer, Atrium Insurance Corporation, as to the accuracy and completeness of the data. I evaluated the data used directly in my analysis for reasonableness and consistency. My evaluation did not reveal any data points materially affecting my analysis that fell outside of the range of reasonable possibilities. In performing this evaluation. I have assumed that the Company (a) used its best efforts to supply acourate and complete data and (b) did not knowingly provide any inaccurate data. I also reconciled the earned prentium amounts, paid loss and loss adjustment expense amounts and case reserve amounts as of December 31, 2008 used in my analysis againt Schedule P. P ant 1 of the Company's current Annual Statement. As a note, direct tosses of the Company's cedants were used in my analysis as well, although such amounts do not appear in the Company's Schedule P. Additionally, oeded case reserves are reported by the Company's cedants as of December 31, 2008. However, the Company has established no assumed case reserves, but the Company has included such reserves in its Insured But Not Reported (IBNR) reserves. In other respects, the analysis underlying my opinion included the use of such actuarial assumptions and methods and such tests of calculations as I considered necessary.

Offices in Principal Cities Worldwide

CONFIDENTIAL PHH BOGANSKY CFPB 003170 CFPB-PHH-00096342

2014-CFPB-0802 OP308720200 8542410302011 OP308 4 of 196

ANNUAL STATEMENT FOR THE YEAR 2008 OF THE Atrium Insurance Corporation

Statement of Actuarial Opinion

-2-

STATEMENT OF ACTUARIAL OPINION

Annual Statement of Atrium Insurance Corporation For the Year Ended December 31, 2008

My review was limited to the items included in Exhibit A, and did not include an analysis of any income statement items or other balance sheet items. My opinion on the reserves is based upon the assumption that all reserves are backed by valid assets which have suitably scheduled maturities and/or adequate liquidity to meet cash flow requirements.

OPINION

In my opinion, the sum of the amounts carried on account of Items 1, and 2, and the sum of the amounts carried on account of Items 3, and 4, as shown in Exhibit A:

- A. Meet the requirements of the insurance laws of the State of New York;
- B. Are consistent with reserves computed in accordance with Standards of Practice issued by the Actuarial Standards Board (including the Casualty Actuarial Society's Statement of Principles Regarding Property and Casualty Loss and Loss Adjustment Expense Reserves); and
- C. Make a reasonable provision for all unpaid loss and loss expense obligations of the Company under the terms of its contracts and agreements.

RELEVANT COMMENTS

Risk of Material Adverse Deviation

There are a variety of risk factors that expose the Company's reserves to significant variability. The Company reinsures mortgage insurance on an excess-of-loss basis. Major risk factors in reinsuring mortgage insurance include the variability inherent in mortgage insurance coverage, including economic conditional variability associated with excess-of-loss reinsurance structures. The potential impact of these risk factors is described in more detail in the following paragraph and in the report supporting this opinion. The absence of other risk factors from this listing does not imply that additional risk factors will not be identified in the future as being a significant influence on the Company's reserves.

The uncertainty associated with my estimates is magnified by the nature of mortgage insurance. Mortgage insurance results are sensitive to economic factors such as unemployment, housing market conditions, interest rate levels, etc. Past experience may not be inficiative of future conditions. A loan underwritten in a given year is generally insured over several calendar years. Therefore, adverse economic conditions in a future calendar year could affect results not only for the current underwriting year, but also prior underwriting years. The Company's losses are subject to even greater uncertainty due to the excess-of-loss structure of its reinsurance business. The Company's reserves reflect a proportionale accrual for the Company's expected ultimate incurred losses in excess of the aggregate excess attachment points on its reinsurance agreements (i.e., an accrual proportional to the premium earned to date under such agreements). Excess losses tend to be more volatile as they are associated with more severe economic deteriorations. Future economic developments which give rise to future delinquencies will impact actual ultimate incurred losses. Mortgage insurance loss estimates are significantly more uncertain in light of severe economic deterioration we are experiencing, which is characterized by significantly elevated default rates and adverse house prior trends.

Mäßman

CONFIDENTIAL PHH BOGANSKY CFPB 003171 CFPB-PHH-00096343

2014-CFPB-0802 0200 2012 000 8 4 4 100 0011 0 00 9 5 of 196

ANNUAL STATEMENT FOR THE YEAR 2008 OF THE Atrium Insurance Corporation

Statement of Actuarial Opinion

-3-

STATEMENT OF ACTUARIAL OPINION

Annual Statement of Atrium Insurance Corporation For the Year Ended December 31, 2008

I believe that the risk factors above, ooupled with the variability that is inherent in any estimate of unpaid loss and loss adjustment expense obligations, could result in material adverse deviation from the carried net reserve amounts. In making this determination, I have considered a material adverse deviation to be one in which the actual net unpaid losses and loss adjustment expenses exceed the total of Items 1, and 2, on Exhibit A by an amount greater than \$5,950,782. This materiality standard, shown as item 5. In Exhibit B, is equal to 10% of the Company's statutory surplus shown on the Liabilities, Surplus and Other Funds page of the Annual Statement. My selection of the materiality standard was based on the fact that this opinion is prepared for the regulatory review of the Company. Other measures of materiality might be used for reserves that are being evaluated in a different context.

Uncertainty

In evaluating whether the reserves make a reasonable provision for unpaid losses and loss expenses, it is necessary to project future loss and loss adjustment expense payments. Actual future losses and loss adjustment expenses will not develop exactly as projected and may, in fact, vary significantly from the projections. Further, my projections make no provision for extraordinary future emergence of new classes of losses or types of losses not sufficiently represented in the Company's historical database or that are not yet quantifiable.

Reinsurance

The Company has represented to me that it has no needed reinsurance. Based on representations made by Company management and its description of the Company's coded and assumed reinsurance (as mentioned above, the Company has no ceded reinsurance), I am not aware of any reinsurance transaction that either has been or should have been accounted for as retroactive reinsurance or as financial reinsurance (defined as contractual arrangements that do not include transfer of both timing and underwriting risk).

IRIS Ratios

The booked reserves do not create exceptional values in the IRIS tests One-Year Reserve Development to Surplus, Two-Year Reserve Development to Surplus, and Estimated Current Reserve Deficiency to Surplus.

Other Disclosures

Salvage and Subrogation

The data underlying my review, and the resulting estimates, are generally net of salvage and subrogation. The Company has represented to me that it does not reduce reserves to reflect anticipated salvage and subrogation recoveries.

Discounting

I evaluated the loss and loss adjustment expense reserves on an undiscounted basis with regard to the time value of money. The Company has represented that it does not reduce reserves to reflect discounting.

Mäßman

CONFIDENTIAL PHH BOGANSKY CFPB 003172 CFPB-PHH-00096344

2014-CFPB-0802 02300 2012 000 8 4 4 100 0011 0 00 9 6 of 196

ANNUAL STATEMENT FOR THE YEAR 2008 OF THE Atrium Insurance Corporation

Statement of Actuarial Opinion

-4-

STATEMENT OF ACTUARIAL OPINION

Annual Statement of Atrium Insurance Corporation For the Year Ended December 31, 2008

Underwriting Pools and Associations

The Company has represented that it does not participate in pools and associations.

Asbestos and Environmental Exposure

I have reviewed the Company's exposure to asbestos and environmental claims. In my opinion, there is a remote chance of material liability, since the Company has no reported claims and the Company reinsures mortgage insurance business only.

Extended Loss and Expense Reserves

The Company has represented that it does not write extended loss and expense contracts and therefore carries no extended loss and expense reserves.

Contractual Liability for Service Contracts

The Company has represented that it does not provide contractual liability coverage for service contracts (vehicles, appliances, etc.).

Pre-Paid Loss Adjustment Expenses

The Company has represented that the reserve for unpaid loss adjustment expenses was established based on the estimated amount to adjust all open and unreported claims, regardless of pre-payments made to third party claims administrators.

Contingency Reserve

As required by the State of New York, the Company carries a statutory contingency reserve whereby 50% of earned premium in each calendar year is set aside and maintained for a period of ten years (unless earlier releases are permitted for the payment of certain losses). The contingency reserve provides a measure of protection against future incurred losses. The Company's contingency reserve is \$191,577,852 as of December 31, 2008. I have reviewed the calculation of this reserve and reconciled it to the Annual Statement.

SUPPORTING DOCUMENTS AND USAGE

An actuarial report, including underlying actuarial work papers supporting the findings expressed in this Statement of Actuarial Opinion, will be provided to the Company to be retained for a period of seven years in the administrative offices of the Company and made available for regulatory examination.

Magman

CONFIDENTIAL PHH BOGANSKY CFPB 003173 CFPB-PHH-00096345

2014-CFPB-0807 03987272908 8441030811 0398 7 of 196

ANNUAL STATEMENT FOR THE YEAR 2008 OF THE Atrium Insurance Corporation

Statement of Actuarial Opinion

-5-

STATEMENT OF ACTUARIAL OPINION

Annual Statement of Atrium Insurance Corporation For the Year Ended December 31, 2008

This Statement of Actuarial Opinion is solely for the use of, and only to be relied upon by, the Company and the various state departments with which it files its Annual Statement.

Masman

Millest

Michael C. Schmitz, FCAS, MAAA Fellow, Casualty Actuarial Society Member, American Academy of Actuaries mike.schmitz@milliman.com

Milliman, Inc. 15800 Bluemound Road, Suite 400 Brookfield, WI 53005 (262) 784-2250

February 26, 2009

JICLIENTITIE CEMENAnnens/GRO@12 21 GEdau

CONFIDENTIAL PHH BOGANSKY CFPB 003174 CFPB-PHH-00096346

2014-CFPB-0807 03987212408 8 441030817 0 398 8 of 196

ANNUAL STATEMENT FOR THE YEAR 2008 OF THE Atrium Insurance Corporation

Statement of Actuarial Opinion

- 8 -

STATEMENT OF ACTUARIAL OPINION

Annual Statement of Atrium Insurance Corporation For the Year Ended December 31, 2008

EXHIBIT A: SCOPE

Loss	Reserves	Column 1 Amount
1.	Reserve for Unpaid Losses (Liabilities, Surplus and Other Funds page, Col. 1, Line 1)	\$83,324,956
2.	Reserve for Unpaid Loss Adjustment Expenses (Liabilities, Surplus and Other Funds page, Col. 1, Line 3)	\$0
3.	Reserve for Unpaid Losses – Direct and Assumed (Schedule P, Part 1, Totals from Cols. 13 and 15, Line 12 * 1000)	\$83,325,000
4.	Reserve for Unpaid Loss Adjustment Expenses – Direct and Assumed (Schedule P, Part 1, Totals from Cols. 17, 10 and 21, Line 12 * 1000)	\$0

Maaman

CONFIDENTIAL PHH BOGANSKY CFPB 003175 CFPB-PHH-00096347

2014-CFPB-0807 03987212408 8-441030817 0398 9 of 196

ANNUAL STATEMENT FOR THE YEAR 2008 OF THE Atrium Insurance Corporation

Statement of Actuarial Opinion

-7-

STATEMENT OF ACTUARIAL OPINION

Annual Statement of Atrium Insurance Corporation For the Year Ended December 31, 2008

EXHIBIT B: DISCLOSURES

		Column 1	Column 2	Column 3	Columa 4
1.	Name of the Appointed Actuary		Schmitz	Michael	C.
2.	The Appointed Actuary's Relationship to the Company Enter E or C based upon the following: E if an Employee: or C if a Consultant			с	
3.	what qualification? Enter F, A, M, or O based upon the following: F if an FCAS; A if an ACAS; M if not a member of the CAS, but a Member of the American Academy of Actuaries approved by the Casualty Practice Counci, as documented with the attached approval letter, or	n			
	O for Other			F	
4.	Type of Opinion, as identified in the OPINION paragraph. Enter R, I. E. Q. on Nased upon the following: R if Rescanable: If I Inadequate or Deficient Provision; E if Excessive or Redundant Provision; Q if Qualified (use Q when part of the opinion is Qualified); or N if No Opinion			R	
5.	Materiality Standard expressed in US dollars (used to answer Question #8)	\$5,950,782			
8.	Is there a Significant Risk of Material Adverse Deviation?				
7.	Statutory Surplus (Liabilities, Col. 1, Line 35)	\$59,507,823	Yes[X] N	o [] Not Ap	plicable []
8.	Anticipated net salvage and subrogation included as a reduction to loss reserves as reported in Schedule P (Part Summary, Col 23, Line 12*1000)	1 S O			
9.	Discount included as a reduction to loss reserves and loss expense reserves as reported in Schedule P				
	9.1 Nontabular Discount [Notes, Line 31B23, (amounts 1, 2, 3 & 4)], Electronic Filing Colts 7, 8, 9 & 10	\$0			
	8.2 Tabular Discount Notes, Line 31A23, (amounts 1 & 2)], Electronic Filing Cols 7 & 8	\$0			

Magman

CONFIDENTIAL PHH BOGANSKY CFPB 003176 CFPB-PHH-00096348

2014-CFPB-00821 036 21200 814400001 0709 10 of 196

ANNUAL STATEMENT FOR THE YEAR 2008 OF THE Atrium Insurance Corporation

Statement of Actuarial Opinion

- 8 -

STATEMENT OF ACTUARIAL OPINION

Annual Statement of Atrium Insurance Corporation For the Year Ended December 31, 2008

EXHIBIT B: DISCLOSURES (continued)

		Column 1	Column 2	Column 3	Column 4
10.	The net reserves for losses and expenses for the company's share of voluntary and involuntary underwriting pools' and associations' unpaid losses and expenses that are included in reserves shown on the Liabilities, Surplus and Other Funds page, Losses and Loss Adjustment Expenses lines.	\$0			
11.	The net reserves for losses and loss adjustment expenses that the company carries for the following liabilities included on the Liabilities, Surplus and Other Funds page, Losses and Loss Adjustment Expenses lines.				
	11.1 Asbestos, as disclosed in the Notes to Financial Statements (Notes, Line 32403D, ending net asbestos reserves for ourrent year), Electronic Filing Col. 11	\$0			
	11.2 Environmental, as disclosed in the Notes to Financial Statements (Notes, Line 32003D, ending net environmental reserves for current year). Electronic Filing Col. 11	50			
12.	The total claims made extended loss and expense reserve (Schedule P Interrogatories).				
	12.1 Amount reported as loss reserves	\$0			
	12.2 Amount reported as unearned premium reserves	\$0			
13.	Statutory Contingency Reserve	\$191,577,852			

Maaman

CONFIDENTIAL PHH BOGANSKY CFPB 003177 CFPB-PHH-00096349

2014-CFPB-0082 0900 2200 8igd 50000 1 0700 * 11 of 196

ANNUAL STATEMENT FOR THE YEAR 2008 OF THE Atrium Insurance Corporation

Management's Discussion and Analysis

ATRIUM INSURANCE CORPORATION

Management's Discussion and Analysis For the Year Ended December 31, 2008

General Information:

Atrium Insurance Corporation ("Atrium" or the "Company") is a primary mortgage reinsurer licensed in the State of New York but assumes insurance on mortgages located in virtually all states. Atrium writes no direct insurance rather it assumes mortgage insurance from four cedents. Atrium was incorporated and began business on November 9, 1995.

Certain administrative functions of Atrium are provided by subsidiaries of PHH Corporation. This serves to streamline Atrium's expenses by facilitating a sharing of resources between some of the PHH Corporation companies. The method of allocation of expenses is enumerated in a Services Agreement, Expenses Allocation Agreement and a Lease Agreement, based upon arms length negotiated amounts.

During the year-ended December 31, 2008, Atrium's results of operations were negatively impacted by an increase in incurred losses due to increasing delinquencies in its mortgage loans subject to reinsurance and declining home values throughout 2008. Continued increases in mortgage loan delinquency rates could also have a negative impact on Atrium's business as further declines in real estate values and continued deterioration in economic conditions could adversely impact borrowers' ability to repay mortgage loans. While there were no paid losses under reinsurance agreements during 2008, reinsurance related reserves increased \$83,324,956 million, reflective of the recent trends. As a result of the continued weakness in the housing market and increasing delinquency and forcelosure experience, Atrium expects to increase loss reserves during 2009. We expect to begin to pay claims for certain book years and reinsurance agreements during 2009.

Results of Operations:

Net premiums assumed and net premiums earned increased \$5,450,790 or 17% from December 31, 2007 to 2008. Net premiums assumed are initially deferred and recognized as earned based upon the terms of the underlying policies. Premiums are generally earned ratably over the policy period. Therefore, the unearned premium is not fully recognized as net premiums earned until the end of the period.

Net investment income decreased \$7,406,711 in 2008 when compared to 2007 primarily due to the decrease of interest income from investments in Treasury Bills and an Institutional Money Market fund resulting from a decrease in the yield earned on the investments.

Financial Information:

As of December 31, 2008, Atrium assumed risks in the amounts of 3376,470,946, 314,070,789, 11,685,710 and 10,530,999 for four cedents. As of December 31, 2007, Atrium assumed risks in the amounts of 3362,887,837, 286,154,221, 88,701,203 and 7,510,514 for four cedents.

Total admitted assets increased 12% from December 31, 2007 to 2008 with the increase in invested assets from collection and investment of net premiums earned on assumed risk.

At December 31, 2008, loss reserves amounted to \$83,324,956, an increase of 158% over December 31, 2007 and represent solely Incurred But Not Reported losses. The reserve is based on actuarial assumptions, and the factors used in determining the reserve include delinquency statistics of the underlying mortgage loans, industry loss data and the actual loss history at Atrium and its ceding companies. Atrium has paid no losses to date since its inception. The methods used to determine such estimates and to establish the resulting reserves are continually reviewed and updated. It is management's belief that the loss reserve is adequate to cover insurance net losses and loss expenses at December 31, 2008.

Management is not aware of any material events that would cause reported financial information not to be indicative of future operating results or of future financial position.

Cash Flow and Liquidity:

At December 31, 2008, Atrium's invested assets represent cash of \$55,188,888, short-term government securities of \$180,633,510, and an Institutional Money Market Fund (classified as common stock) of \$80,523,484. Atrium has established an account in trust for each cedent, as Atrium is not licensed in the cedent's home state. This trust represents collateral that can be drawn on for losses. Cash and invested assets have increased 10% from 2007 to 2008. Net cash provided from operating activities was \$29,893,990. Management believes that Atrium's liquid assets and its net cash provided by operations will enable it to meet any foreseeable cash requirements.

CONFIDENTIAL PHH BOGANSKY CFPB 003178 CFPB-PHH-00096350

2014-CFPB-00821 036 212 00 8 12 07 196

ANNUAL STATEMENT FOR THE YEAR 2008 OF THE Atrium Insurance Corporation

Audited Financial Report

CONFIDENTIAL PHH BOGANSKY CFPB 003179 CFPB-PHH-00096351 PROPERTY AND CASUALTY COMPANIES-ASSOCIATION EDITION

ANNUAL STATEMENT FOR THE YEAR ENDED DECEMBER 31, 2008

OF THE CONDITION AND AFFAIRS OF THE

Atrium Insurance Corporation	1
------------------------------	---

NAIC Group Code 000		0000	NAIC Company	Code _	10362	_ Employer's	ID Number _	52-1936400
(Current		(Prior Period)		122300				
Organized under the Laws of		New Yo	rk		e of Domicile or	Port of Entry	2000 State	New York
Country of Domicile					ed States			
Incorporated/Organized 11/09/1995			Comme	nced Business		11/09/1	995	
Statutory Home Office	123	30 Avenue of the A	mericas, Suite 76	6		New	York, NY 100	20
		(Street and	Number)			(City or Toy	n, State and	Zip Code)
Main Administrative Office	1230 Av	venue of the Amer			New York, NY	10020		212-664-8057 de) (Telephone Number)
		(Street and Numb	and the second		(City or Town, State a	and Zip Code)	(Area Co	de) (Telephone Number)
Mail Address123		of the Americas, S				New York	111 10020	
	(Street and	d Number or P.O.	Box)			City or Town, S	tate and Zip (Code)
Primary Location of Books and	Records			766		rk, NY 10020		856-917-0186
		(Street	and Number)			State and Zip Cod	e) (Are	a Code) (Telephone Numbe
Internet Website Address					N/A			
Statutory Statement Contact	2	N	lark Danahy		18 1000 08		56-917-0186	
and develop			(Name)		(Ar	ea Code) (Tel	ephone Numb	er) (Extension)
mark.danahy	mail Addre					(Fax Numb	and a	
(6-	mail Addres	55)				(Fax Numi	per)	
			OFFIC	CERS				
Name		Title			Name			Title
Terry Edwards		Preside			William F Brow	/n j	Senior Vice	President & Secretar
Mark Danahy		Senior Vice Presi	dent & CFO	2		· · · · · · · · · · · · · · · · · · ·		
			OTHER OF	FEICER	RS			
		Executive Vice P		TIVE				
Sandra Bell #		Assistant Tr			Mark E Johnso	n	Vice Presi	dent & Treasurer
		Vice President 8				·		
Lee Kaplan		Secreta	ту		Claire McDonal	d,	Assist	ant Secretary
	2.5 R 1954	Vice President an		1.				
Michael D Orner #		Treasu		00000	Mark Rhodes 1	¥/ _	Vice P	resident - Tax
Donna A Van Osten		Vice Pres	ident					
		DIR	ECTORS O	R TRU	STEES			
Spiro Bantis		Sandra B	장 집안에서 이 것 것이 아니까? 김 가지		Richard Bradfield	4	Willia	m F Brown
Mark Danahy		Terry Edv			John J Erdmann			E Johnson
George Kilroy	11 - 10 - 10 - 10 - 10 - 10 - 10 - 10 -	Henry M			Aichael D Orner			A Van Osten

The officers of this reporting entity, being duly sworn, each depose and say that they are the described officers of said reporting entity, and that on the reporting period stated above, all of the herein described assets were the absolute property of the said reporting entity, free and clear from any liens or claims thereon, except as herein stated, and that this statement, together with related exhibits, schedules and explanations therein contained, annexed or referred to is a full and true statement of all the assets and liabilities and of the condition and affairs of the said reporting period stated above, and of its income and decurctions therein on the period ended, and have been completed in accordance with the NAIC Annual Statement Instructions and Accounting Practices and procedures Manual except to the extent that: (1) state law may differ; or; (2) that state rules or regulations require differences in reporting period accounting practices and procedures, according to the best of the information, knowledge and belief, respectively. Furthermore, the scope of this attestation by the described officers also includes the related corresponding electronic filing with the NAIC, when required, that is an exact copy (except for formatting differences due to electronif filing) of the enclosed statement. The electronic filing may be requested by various regulators in lieu of or in addition to the enclosed statement.

"un naurally V	manut	NW L	m
Terry Edwards President	William F Brown Senior Vice President & Secretary		Danahy President & CFO
ubscribed and sworn to before mouthing	,	a. Is this an original filing? b. If no, 1. State the amendment number	Yes [X] No [_]
Fraccine a Saya		 Date filed Number of pages attached 	

GERALDINE A. GAGER Notary Public of New Jersey mission Expires Sept. 23, 2012

ASSETS

Assets Nondmitted Assets (Coli: 1-2; (Coli: 1-2; 2) Fordinaris 1 Bonca (Schedule D): 2.1 Profites about a (Schedule B): 3.1 First lane 0 0 3.1 Stratistic Global AD: 3.2 Common stocks 00, 523, 464 0 0 3.1 Stratistic Global AD: 3.2 Common stocks 00, 523, 464 0 0 3.2 Common stocks 00, 523, 464 0 0 0 3.2 Common stocks 00, 523, 464 0						
Assets Nonadmitted Assets Net Admitted Assets 1. Bonds (Schedule D) 0 0 0 2. Dedreted stoks 0 0 0 2.1 Predireted stoks 0 0 0 3.2 Other then for lens 0 0 0 3.2 Other then fors 0 0 0 4.4 Properties occupied by the company (less 0 0 0 5			1		2	Prior Year 4
Assets Nondmitted Assets (Coli: 1-2; (Coli: 1-2; 2) Fordinaris 1 Bonca (Schedule D): 2.1 Profites about a (Schedule B): 3.1 First lane 0 0 3.1 Stratistic Global AD: 3.2 Common stocks 00, 523, 464 0 0 3.1 Stratistic Global AD: 3.2 Common stocks 00, 523, 464 0 0 3.2 Common stocks 00, 523, 464 0 0 0 3.2 Common stocks 00, 523, 464 0				2	3	4
1 Books (Schoola D) 2 Shooks (Schoola D) 2.1 Preferred stocks 0 2.2 Common stocks 0 3.3 Mortgage Lease on real estatel (Schoolade B): 31.523,484 3.2 Chert Han first Iens 20.523,484 3.2 Chert Han first Iens 20.523,484 4.3 Reparties coupled by the company (dess 4.1 Properties coupled by the company (dess 5 encumbrances) 4.2 Properties held for the production of income (des 5 encumbrances) 4.3 Properties held for stale (less 5 encumbrances) 2.5 6 contract Losse, (including \$ greatmum notes) 0 7 Other investion site is a site state is to 9) 316,345,881 0 3.5.6.4.4.8.B.A) 0 10 subtotale, cash and invested assets (chends BA) 0 10 subtotale, cash and invested assets (chends BA) 0 11 Trie plane state assets (chends BA) 0 0 12 Investment iscore due and accued 963,877 963,877 13 Accuest and invested assets (chendun S) 963,877 963 13 Accuest premiums, agend					Net Admitted Assets	Net Admitted
2 Stocks (Schedule D); 0 2.1 Preferred stocks 80, 523, 484			Assets	Nonadmitted Assets	(Cols. 1 - 2)	Assets
2 Stocks (Schedule D); 0 2.1 Profered stocks 0 3.1 Finite lens 0 3.2 Other than finit lons 0 4.8 Real state (Schedule A); 0 4.8 encumbrances) 0 5 encumbrances) 0 6 0 225, 622, 398 7 Finite lens 225, 622, 398 7 Schedule E, Port 2) and short-form 10 Schedule E, Port 2) and short-form 11 The plants lens. 0 12 Control tooks, (foldulg S) premum notes) 13 Control tooks, (foldulg S) premum notes) 14 Recovable for securities 0 13 Uncellant Animeted assets (Lines 1 to 9) 315, 345, 341 14 Anorde animeted assets (Lines 1 to 9) 316, 342, 441 13 Linestermatin timome due and accrued 963, 1077 14 Scale (Scale dires premium: and agentic blances in the course of collection 12, 423, 405 13 Linestermatin timome due and accrued 12, 423, 405 12, 423, 405 14 <td>1.</td> <td>Bonds (Schedule D)</td> <td>0</td> <td></td> <td>0</td> <td>0</td>	1.	Bonds (Schedule D)	0		0	0
2.1 Preference alcobs 0 2.2 Commen alcobs 00, 523, 464 3.3 Mortgage kome on real estate (Schedule B); 3.1 3.1 Check than first lines 0 3.2 Other than first lines 0 4.1 Reporties coupled by the company (less 0 5 encumbrances) 0 4.2 Properties held for the production of income 0 (less 5 encumbrances) 0 4.3 Reporties held for the production of income 0 (less 5 encumbrances) 0 5 Cash (\$\$_55,108,883, Schedule E, Part 2) and shortferm 0 investments (\$_100,613,510, Schedule A). 0 0 6 0 0 0 7 Other invested assets (Schedule BA). 0 0 10 Subclate, cash and moveded assets (Lines 1 to 5). 315,345,881 0 316,345,881 11 Ite parts insolances in the course of collection 12,423,465 12,423,465 12,423,465 12 Lovedred remums, agents' balances in the course of collection 12,423,465 12,423,465 12,423,465 13 Uncolinde premiums, agents' balances and installinen						
2 2 Common stocks 80,523,484 80,523 3 Mortgage lasso on real estate (Schedule B): 31 First lanes 3.2 Cher than first lens 32 4. Real estate (Schedule A): 32 5 menombranes) 42 4.2 Properties held for the production of income (%es \$ encumbranes) 42 5 Cash (% 50, 188, 188, 0.5chedule E, Port 1), cash equivalents (%	2.					
3 Mortgage kans on real estate (Schedule B):			V		0	0
3.1 Find lens		2.2 Common stocks				
3 2 Other than first lens	З.	Mortgage loans on real estate (Schedule B):				
3 2 Other than first lines.					0	0
4 Real astate (Schedule A): 4.1 Properties occupied by the company (less					0	
4.1 Properties occupied by the company (less					V	V
\$ encumbrances) 4.2 Properties held for the production of income	4.	Real estate (Schedule A):				
4.2 Properties held for the production of income (less \$		4.1 Properties occupied by the company (less				
4.2 Properties held for the production of income (less \$		s encumbrances)			0	0
(less \$					v	•
4.3 Properties hold for sale (less encumbrances) Cash (§		4.2 Properties held for the production of income				
4.3 Properties hold for sale (less encumbrances) Cash (§		(less \$ encumbrances)			0	0
\$ encumbrances)						
5. Cash (\$55, 168, 808 , Schedule E, Part 1), cash equivalents (\$0 0, 35, 160, 33, 100 , Schedule DA) 235, 822, 398 235, 822 6. Contract loans, (including \$0 schedule DA) 235, 822, 398 235, 822 7. Other invested assets (Schedule BA) 0 0 8. Receivables for securities 0 0 9. Aggregate write-ins for invested assets (Line 1 to 9) 315, 345, 881 0 316, 344 11. Title plants loss \$						
(\$					0	0
(\$	5.	Cash (\$				
investments (s 180, 633, 510 , schedule DA) 235, 822, 398 235, 822, 398 6 Contract cans, (including \$ premium notes) 0 0 7. Other invested assets (checkle BA) 0 0 0 9. Aggregate write-ins for invested assets (Lines 1 to 9) 316, 345, 881 0 316, 345, 881 10. Subtolast, cash and invested assets (Lines 1 to 9) 316, 345, 881 0 316, 345, 881 11. Title plants less \$ charged off (for Tille insurers only) 963, 877 965 12. Investment income due and accrued 963, 877 965 965 13. Uncollected premiums and agents' balances in the course of collection 12, 423, 405 12, 423, 405 12, 423, 405 13. 2 Deferred premiums, agents' balances and installments booked but deferred and noty due (including \$ earned but unbilled premium) 13, 3, 46, 607 14, 42 14. A finounts receivable left premiums 14, 2 Funds held by or deposited with reinsured companies 14, 42 14, 42 14, 42 14, 42 14, 42 14, 42 14, 42 14, 42 14, 44 14, 44 14, 44 14, 44 14, 44 14, 44 14, 44 14, 44 14, 44 14, 44 14, 44		(\$ 0 Schedule E Part 2) and short-term				
6 Contract loans, (including \$			205 200 600		005 000 000	004 550 500
7. Other invested assets (Schedule BA) 0 0 8. Receivables for securities 0 0 9. Aggregate which is for invested assets (Lines 1 to 9) 316, 345, 881 0 316, 345 10. Subtotals, cash and invested assets (Lines 1 to 9) 316, 345, 881 0 316, 345 11. The plants less \$ charged off (for Title insurers only) 963, 877		investments (\$				
7. Other invested assets (Schedule BA) 0 0 8. Receivables for securities 0 0 9. Aggregate which is for invested assets (Lines 1 to 9) 316, 345, 881 0 316, 345 10. Subtotals, cash and invested assets (Lines 1 to 9) 316, 345, 881 0 316, 345 11. The plants less \$ charged off (for Title insurers only) 963, 877	6.	Contract loans, (including \$			0	0
8. Receivables for securities 0 0 9. Aggregate vink-ins for invested assets (Lines 1 to 9) 316, 345, 881 0 316, 345, 881 0 10. Subbolab, cash and invested assets (Lines 1 to 9) 316, 1345, 881 0 316, 345, 881 0 11. Title plants less \$ charged off (for Title insurers 963, 877	7	Other invested assets (Schedule BA)	0	0	0	0
9. Aggregate write-ins for invested assets 0 0 10. Subtotals, cash and invested assets (Lines 1 to 9) 316,345,881 0 11. Title plants less \$ charged off (for Title insurers only) 316,345,881 0 12. Investment income due and accrued 963,877 965 13. Premiums and considerations: 12,423,405 12,423,405 13. Decleted premiums, agents' balances in the course of collection 12,423,405 12,423 13. Declered premiums, agents' balances and installments booked but deferred and not yet due (including \$ earned but unbilled premium 12,423,405 13. Accrued retrospective premium 13. Accrued retrospective premium 14. Amounts recoverable from reinsurers 14. I Amounts recoverable from reinsurers 14. I Amounts recoverable from reinsured plans 14. 2. Funds held by or deposited with reinsured companies 3.387,151 3.346,607 44 17. Guardh funds receivable relating to unissured plans 5. Amounts receivable relating to unissured plans 5. Amounts receivable relating to unissured plans 5. Amounts receivable relating to unissured plans 6.699,713 3.346,607 44 18. Electronic data processing equipment and software 19. Furniture and equipment, including health care delivery assets 6.906 0 0 0 </td <td></td> <td></td> <td></td> <td></td> <td>0</td> <td></td>					0	
10 Subtratels, cash and invested assets (Lines 1 to 9) 316,345,881 0 316,345,881 11 Tile plants less \$ charged off (for Title insurers only) 963,877 965 12 Investment income due and accrued 963,877 965 13 Premiums and considerations: 13.1 Uncollected premiums, agents' balances in the course of collection 12,423,405 12,423 13.2 Deferred premiums, agents' balances and installments booked but deferred and not yet due (including \$ earned 14.242,405 12,423 14.3 Other amounts receivable from reinsurers 14.4 <td></td> <td></td> <td></td> <td></td> <td></td> <td>U</td>						U
11. Title plants less \$ charged off (for Title insurers only)	9.	Aggregate write-ins for invested assets			0	0
only) 963,877 963,877 12. Investment income due and accrued 963,877 965 13. Premiums and considerations: 12,12,423,405 12,423,405 13. Declected premiums, agents' balances and installments booked but deferred and not yet due (including \$	10.	Subtotals, cash and invested assets (Lines 1 to 9)		0		
12. Investment income due and accrued 963,877 963 13. Premiums and considerations: 913,1000 913,1000 13. Dremiums and considerations: 913,1000 913,1000 13. Dremiums and considerations: 913,1000 913,1000 13. Deferred premiums, agents' balances and installments booked but deferred and not yet due (including \$	11.	Title plants less \$ charged off (for Title insurers				
12. Investment income due and accrued						
13. Premiums and considerations: 13. 1 Uncollected premiums and agents' balances in the course of collection 12, 423, 405 12, 423, 405 13.2 Deferred premiums, agents' balances and installments booked but deferred and not yet due (including \$					0	
13.1 Uncollected premiums and agents' balances in the course of collection 12, 423, 405 12, 423, 405 13.2 Deferred premiums, agents' balances and installments booked but deferred and not yet due (including \$	12.	Investment income due and accrued				2 , 259 , 707
collection 12, 423, 405 12, 423, 405 13.2 Deferred premiums, agents' balances and installments booked but deferred and not yet due (including \$ earned but unbilled premium) 13.3 Accrued retrospective premium 13.3 Accrued retrospective premium 14.1 Amounts recoverable from reinsurers 14.1 Amounts recoverable from reinsurers 14.1 Amounts recoverable from reinsurers contracts 14.1 Amounts receivable ounder reinsurance contracts 14.3 Other amounts receivable under reinsurance contracts 14.3 Other amounts receivable relating to unisured plans 6.699, 713 6.699 16.1 Current federal and foreign income tax recoverable and interest thereon 6, 699, 713 3, 346, 607 40 17. Guaranty funds receivable or on deposit 18. Electronic data processing equipment and software 19. Furniture and equipment, including health care delivery assets 6.906 0 6.692 18. Aggregate write-ins for other than invested assets 6.906 0 6.692 6.906 0 6.692 19. Furniture and equipment, including health care delivery assets 6.906 0 6.906 0 6.906 0 6.906 0 6.906 0 6.906 0 6.906 0 6.906 0 6.906 0 6.906	13.	Premiums and considerations:				
collection 12, 423, 405 12, 423, 405 13.2 Deferred premiums, agents' balances and installments booked but deferred and not yet due (including \$ earned but unbilled premium) 13.3 Accrued retrospective premium 13.3 Accrued retrospective premium 14.1 Amounts recoverable from reinsurers 14.1 Amounts recoverable from reinsurers 14.1 Amounts recoverable from reinsurers contracts 14.1 Amounts receivable ounder reinsurance contracts 14.3 Other amounts receivable under reinsurance contracts 14.3 Other amounts receivable relating to unisured plans 6.699, 713 6.699 16.1 Current federal and foreign income tax recoverable and interest thereon 6, 699, 713 3, 346, 607 40 17. Guaranty funds receivable or on deposit 18. Electronic data processing equipment and software 19. Furniture and equipment, including health care delivery assets 6.906 0 6.692 18. Aggregate write-ins for other than invested assets 6.906 0 6.692 6.906 0 6.692 19. Furniture and equipment, including health care delivery assets 6.906 0 6.906 0 6.906 0 6.906 0 6.906 0 6.906 0 6.906 0 6.906 0 6.906 0 6.906		13.1 Uncollected premiums and agents' balances in the course of				
13.2 Deferred premiums, agents' balances and installments booked but deferred and not yet due (including \$			12 422 405		12 422 405	
deferred and not yet due (including \$						
but unbilled premium) 13.3 Accrued retrospective premium 14. Reinsurance: 14.1 Amounts recoverable from reinsurers 14.1 Amounts recoverable from reinsurers 14.1 Amounts receivable under reinsurance contracts 14.2 Funds held by or deposited with reinsured companies 14.3 Other amounts receivable under reinsurance contracts 15. Amounts receivable relating to uninsured plans 6,699,713 16.1 Current tederal and foreign income tax recoverable and interest thereon 3,387,151 17. Guaranty funds receivable or on deposit 3,387,151 18. Electronic data processing equipment and software 11 19. Furniture and equipment, including health care delivery assets (\$		13.2 Deferred premiums, agents' balances and installments booked but				
but unbilled premium) 13.3 Accrued retrospective premium 14. Reinsurance: 14.1 Amounts recoverable from reinsurers 14.1 Amounts recoverable from reinsurers 14.1 Amounts receivable under reinsurance contracts 14.2 Funds held by or deposited with reinsured companies 14.3 Other amounts receivable under reinsurance contracts 15. Amounts receivable relating to uninsured plans 6,699,713 16.1 Current tederal and foreign income tax recoverable and interest thereon 3,387,151 17. Guaranty funds receivable or on deposit 3,387,151 18. Electronic data processing equipment and software 11 19. Furniture and equipment, including health care delivery assets (\$		deferred and not vet due (including \$earned				
13.3 Accrued retrospective premium 14. Reinsurance: 14.1 Amounts recoverable from reinsurers 14.2 Funds held by or deposited with reinsured companies 14.3 Other amounts receivable under reinsurance contracts 15. Amounts receivable relating to uninsured plans 16.1 Current federal and foreign income tax recoverable and interest thereon 16.2 Net deferred tax asset 17. Guaranty funds receivable or on deposit 18. Electronic data processing equipment and software 19. Furniture and equipment, including health care delivery assets (\$					0	
14. Reinsurance: 14.1 Amounts recoverable from reinsurers 14.1 Amounts recoverable from reinsured companies 14.2 Funds held by or deposited with reinsured companies 14.3 Other amounts receivable ender reinsurance contracts 15. Amounts receivable relating to uninsured plans 16.1 Current federal and foreign income tax recoverable and interest thereon 6, 699, 713 16.2 Net deferred tax asset 3, 387, 151 17. Guaranty funds receivable or on deposit 3, 387, 151 18. Electronic data processing equipment and software 19. 19. Furniture and equipment, including health care delivery assets (\$					0	v
14.1 Amounts recoverable from reinsurers 14.2 Funds held by or deposited with reinsured companies 14.2 Funds held by or deposited with reinsured companies 14.3 Other amounts receivable under reinsurance contracts 15. Amounts receivable relating to uninsured plans 6,699,713 16.1 Current federal and foreign income tax recoverable and interest thereon 6,699,713 16.2 Net deferred tax asset 3,346,607 17. Guaranty funds receivable or on deposit 3,387,151 18. Electronic data processing equipment and software 11 19. Furniture and equipment, including health care delivery assets (\$		13.3 Accrued retrospective premium				u
14.2 Funds held by or deposited with reinsured companies 14.3 Other amounts receivable under reinsurance contracts 15. Amounts receivable relating to uninsured plans 6.699,713 16.1 Current federal and foreign income tax recoverable and interest thereon 6,699,713 16.2 Net deferred tax asset 3,346,607 17. Guaranty funds receivable on on deposit 3,387,151 18. Electronic data processing equipment and software 1 19. Furniture and equipment, including health care delivery assets (\$	14.	Reinsurance:				
14.2 Funds held by or deposited with reinsured companies 14.3 Other amounts receivable under reinsurance contracts 15. Amounts receivable relating to uninsured plans 6.699,713 16.1 Current federal and foreign income tax recoverable and interest thereon 6,699,713 16.2 Net deferred tax asset 3,346,607 17. Guaranty funds receivable or on deposit 3 18. Electronic data processing equipment and software. 11 19. Furniture and equipment, including health care delivery assets (\$		14.1 Amounts recoverable from reinsurers			0	
14.3 Other amounts receivable under reinsurance contracts					0	0
15. Amounts receivable relating to uninsured plans						(
16.1 Current federal and foreign income tax recoverable and interest thereon .6, 699, 713 .6, 699 16.2 Net deferred tax asset .3, 387, 151 .3, 346, 607 .40 17. Guaranty funds receivable or on deposit					0	
162 Net deferred tax asset 3, 387, 151 3, 346, 607 44 17. Guaranty funds receivable or on deposit	15.	Amounts receivable relating to uninsured plans			0	0
17. Guaranty funds receivable or on deposit	16.1	I Current federal and foreign income tax recoverable and interest thereon				0
17. Guaranty funds receivable or on deposit	16 3	Net deferred tax asset	3.387.151	3.346.607		41,122
18. Electronic data processing equipment and software. 19. Furniture and equipment, including health care delivery assets (\$					0	
19. Furniture and equipment, including health care delivery assets						·······
(\$) 20. Net adjustment in assets and liabilities due to foreign exchange rates 21. Receivables from parent, subsidiaries and affiliates 22. Health care (\$) and other amounts receivable 23. Aggregate write-ins for other than invested assets 24. Total assets excluding Separate Accounts, Segregated Accounts and Protected Cell Accounts (Lines 10 to 23) 25. From Separate Accounts, Segregated Accounts and Protected Cell Accounts. Segregated Accounts and Protected Cell Accounts. 26. Total (Lines 24 and 25) 339, 826, 934 339, 826, 934 339, 826, 934 339, 826, 934 339, 826, 934 339, 826, 934 339, 826, 934 339, 826, 934 339, 826, 934 339, 826, 934 339, 826, 934 339, 826, 934 339, 826, 934 339, 826, 934 336, 480 0901. 0902. 0903. 0904. 0905. 0906. 0907. 0908. Summary of remaining write-ins for Line 9 from overflow page	18.	Electronic data processing equipment and software			0	
20. Net adjustment in assets and liabilities due to foreign exchange rates	19.	Furniture and equipment, including health care delivery assets				
20. Net adjustment in assets and liabilities due to foreign exchange rates		(\$)			0	l a
21. Receivables from parent, subsidiaries and affiliates	20				0	
22. Health care (\$) and other amounts receivable						
23. Aggregate write-ins for other than invested assets .6,906 .0 24. Total assets excluding Separate Accounts, Segregated Accounts and Protocted Cell Accounts (Lines 10 to 23)					0	
24. Total assets excluding Separate Accounts, Segregated Accounts and Protected Cell Accounts (Lines 10 to 23) 339,826,934 3,346,607 336,480 25. From Separate Accounts, Segregated Accounts and Protected Cell Accounts 339,826,934 3,346,607 336,480 26. Total (Lines 24 and 25) 339,826,934 3,346,607 336,480 0901. 0902 0903 0 0903. 0 0 0	22.	Health care (\$			0	0
24. Total assets excluding Separate Accounts, Segregated Accounts and Protected Cell Accounts (Lines 10 to 23)	23.	Aggregate write-ins for other than invested assets		0		
Protected Cell Accounts (Lines 10 to 23) 339,826,934 3,346,607 336,480 25. From Separate Accounts. Segregated Accounts and Protected Cell Accounts 339,826,934 3,346,607 336,480 26. Total (Lines 24 and 25) 339,826,934 3,346,607 336,480 0901. 0902 0 0 0 0902. 0903. 0 0 0						
25. From Separate Accounts, Segregated Accounts and Protected Cell Accounts	~7.		220.026.024	2 246 607	200 400 200	200 201 202
Cell Accounts.						
26. Total (Lines 24 and 25) 339,826,934 3,346,607 336,480 DETAILS OF WRITE-INS <td>25.</td> <td>From Separate Accounts, Segregated Accounts and Protected</td> <td></td> <td></td> <td></td> <td></td>	25.	From Separate Accounts, Segregated Accounts and Protected				
DETAILS OF WRITE-INS		Cell Accounts			0	
DETAILS OF WRITE-INS	26	Total (Lines 24 and 25)	339.826.934	3.346.607	336,480,327	299, 391, 263
0901.				- / /		
0902.		DETAILS OF WRITE-INS				
0903.	0901.					
0903.	0902.					
0998. Summary of remaining write-ins for Line 9 from overflow page0						
·····			^	<u>^</u>	^	
					0	(
0999. Totals (Lines 0901 through 0903 plus 0998)(Line 9 above) 0 0	0999.	Totals (Lines 0901 through 0903 plus 0998)(Line 9 above)	0	0	0	(
	2301		2.302			7,172
		security beposit	4,004		4,604	4,604
2303.	2303.					
2398. Summary of remaining write-ins for Line 23 from overflow page0	2398.	Summary of remaining write-ins for Line 23 from overflow page	0		0	(
	2399		6.906	n –	6,906	11,776

CONFIDENTIAL PHH BOGANSKY CFPB 003181 CFPB-PHH-00096353

LIABILITIES, SURPLUS AND OTHER FUNDS

	LIABILITIES, SURPLUS AND OTHER F	1 1	2
		Current Year	Prior Year
1. L	.osses (Part 2A, Line 35, Column 8)		
2. F	Reinsurance payable on paid losses and loss adjustment expenses (Schedule F, Part 1, Column 6)		0
3. L	.oss adjustment expenses (Part 2A, Line 35, Column 9)	0	0
4. C	Commissions payable, contingent commissions and other similar charges		
5. C	Other expenses (excluding taxes, licenses and fees)		
6. T	Taxes, licenses and fees (excluding federal and foreign income taxes)		0
7.10	Current federal and foreign income taxes (including \$		
7.2 1	let deferred tax liability		0
8. E	Borrowed money \$		0
(;	Jnearned premiums (Part 1A, Line 38, Column 5) after deducting unearned premiums for ceded reinsurance of \$ eserves of \$		
10. A	Advance premium		0
11. C	Dividends declared and unpaid:		
1	1.1 Stockholders		0
1	1.2 Policyholders		0
	Zeded reinsurance premiums payable (net of ceding commissions)		
	Funds held by company under reinsurance treaties (Schedule F, Part 3, Column 19)		.0
			0
	Amounts withheld or retained by company for account of others		
	Provision for reinsurance (Schedule F, Part 7)		0
	Vet adjustments in assets and liabilities due to foreign exchange rates		0
	Drafts outstanding		0
19. F	Payable to parent, subsidiaries and affiliates		0
20. F	Payable for securities		0
21. L	iability for amounts held under uninsured plans		0
22. C	Capital notes \$		0
23. A	Aggregate write-ins for liabilities	191,577,852	178,832,098
24. T	Total liabilities excluding protected cell liabilities (Lines 1 through 23)	276,972,504	217,038,066
25. F	Protected cell liabilities		0
	Fotal liabilities (Lines 24 and 25)	276,972,504	217,038,066
	Aggregate write-ins for special surplus funds	.0	
	Zommon capital stock	1,000,000	1,000,000
		1,000,000	
	Preferred capital stock		
	Aggregate write-ins for other than special surplus funds		0
	Surplus notes		
	Gross paid in and contributed surplus		
	Jnassigned funds (surplus)		
34. L	ess treasury stock, at cost:		
3	4.1 shares common (value included in Line 28 \$)		0
3	14.2		0
35. 5	Surplus as regards policyholders (Lines 27 to 33, less 34) (Page 4, Line 39)		
36. 1	Totals (Page 2, Line 26, Col. 3)	336,480,327	299,391,263
	DETAILS OF WRITE-INS		
2301. S	itatutory Contingency Reserve		
2302			0
2303			
	Summary of remaining write-ins for Line 23 from overflow page		
	Fotals (Lines 2301 through 2303 plus 2398) (Line 23 above)	191,577,852	178,832,098
2701			
2701 2702			
2703.			-
	Summary of remaining write-ins for Line 27 from overflow page		0
	Totals (Lines 2701 through 2703 plus 2798) (Line 27 above)	0	0
3001			
3002			
3003			
3098. S	Summary of remaining write-ins for Line 30 from overflow page	0	0
	Totals (Lines 3001 through 3003 plus 3098) (Line 30 above)	0	0

STATEMENT OF INCOME

		1 Current Year	2 Prior Year
	UNDERWRITING INCOME	-	
1.	Premiums earned (Part 1, Line 35, Column 4)		
	DEDUCTIONS:		
	Losses incurred (Part 2, Line 35, Column 7)		
3. 4.	Loss adjustment expenses incurred (Part 3, Line 25, Column 1)	4,738,444	
	Aggregate write-ins for underwriting deductions	0	0
	Total underwriting deductions (Lines 2 through 5)	55,783,160	19,362,654
	Net income of protected cells	(17,856,784)	
0.	Net underwinding gain (loss) (Line 1 minus Line 6 plus Line 7)		
	INVESTMENT INCOME		
	Net investment income earned (Exhibit of Net Investment Income, Line 17)	6,060.336	
	Net realized capital gains (losses) less capital gains tax of \$	0,000,330	
	Net investment gain (loss) (Lines 9 + 10)		
	OTHER INCOME		
12.	Net gain (loss) from agents' or premium balances charged off (amount recovered \$		
	charged off \$		0
	Finance and service charges not included in premiums	0	0
	Aggregate write-ins for miscellaneous income	0	0
	Net income before dividends to policyholders, after capital gains tax and before all other federal and foreign income taxes		
	(Lines 8 + 11 + 15)	(11, 796, 448)	
	Dividends to policyholders		U
	(Line 16 minus Line 17)	(11, 796, 448)	
	Federal and foreign income taxes incurred	(1,697,405)	8,711,359
20.	Net income (Line 18 minus Line 19) (to Line 22)	(10,099,043)	17,868,621
	CAPITAL AND SURPLUS ACCOUNT		
21.	Surplus as regards policyholders, December 31 prior year (Page 4, Line 39, Column 2)	82,353,197	95,243,500
22.	Net income (from Line 20)	(10,099,043)	
	Net transfers (to) from Protected Cell accounts		0
	Change in net unrealized capital gains or (losses) less capital gains tax of \$ Change in net unrealized foreign exchange capital gain (loss)		0
	Change in net deferred income tax	2,430,188	(787,819)
	Change in nonadmitted assets (Exhibit of Nonadmitted Assets, Line 26, Col. 3)	(2,430,765)	
	Change in provision for reinsurance (Page 3, Line 16, Column 2 minus Column 1) Change in surplus notes	0	0
	Surplus (contributed to) withdrawn from protected cells		
	Cumulative effect of changes in accounting principles		0
32.	Capital changes:		
	32.1. Paid in		0
	32.3. Transferred to surplus		0
33.	Surplus adjustments:		
	33.1. Paid in		0
	33.2. Transferred from capital (Stock Dividend)		0
	Net remittances from or (to) Home Office		0
	Dividends to stockholders	0	
	Change in treasury stock (Page 3, Lines 34.1 and 34.2, Column 2 minus Column 1)		0 (14,229,111)
	Aggregate write-ins for gains and losses in surplus Change in surplus as regards policyholders for the year (Lines 22 through 37)	(22,845,374)	(12,890,303)
	Surplus as regards policyholders, December 31 current year (Line 21 plus Line 38) (Page 3, Line 35)	59,507,823	82,353,197
	DETAILS OF WRITE-INS		
0501. 0502.			
0502.			
	Summary of remaining write-ins for Line 5 from overflow page	0	0
	Totals (Lines 0501 through 0503 plus 0598) (Line 5 above)	0	0
1402.			
	Summary of remaining write-ins for Line 14 from overflow page	0	0
	Totals (Lines 1401 through 1403 plus 1498) (Line 14 above)	(12 745 754)	(14, 220, 111)
	Statutory Contingency Reserve	(12,745,754)	(14,229,111)
3702.			0
	Summary of remaining write-ins for Line 37 from overflow page		0
3799.	Totals (Lines 3701 through 3703 plus 3798) (Line 37 above)	(12,745,754)	(14,229,111)

	1 Current Year	2 Prior Year
Cash from Operations	Canona roan	
1. Premiums collected net of reinsurance		
2. Net investment income		14,023,705
3. Miscellaneous income		14,025,700
4. Total (Lines 1 through 3)		47,565,751
5. Benefit and loss related payments		0
 Beneficial dispersion of the second se		0
 Not iteristics to opparate Accounts, orgaging and Accounts and Proceeding Accounts. Commissions, expenses paid and aggregate write-ins for deductions		4,215,622
8. Dividends paid to policyholders		0
 Federal and foreign income taxes paid (recovered) net of \$ tax on capital gains (losses). 		19,582,807
10. Total (Lines 5 through 9)		23,798,429
11. Net cash from operations (Line 4 minus Line 10)		23,767,323
Cash from Investments	20,000,000	20,101,020
12. Proceeds from investments sold, matured or repaid:		
12.1 Bonds	0	0
12.2 Stocks		5,900,000
12.3 Mortgage loans		0
12.4 Real estate		0
12.5 Other invested assets		0
12.6 Net gains or (losses) on cash, cash equivalents and short-term investments		0
12.7 Miscellaneous proceeds		0
12.8 Total investment proceeds (Lines 12.1 to 12.7)	0	
13. Cost of investments acquired (long-term only):		
13.1 Bonds		0
13.2 Stocks		
13.3 Mortgage loans		0
13.4 Real estate		0
13.5 Other invested assets		0
13.6 Miscellaneous applications	0	0
13.7 Total investments acquired (Lines 13.1 to 13.6)	15,630,125	13,612,389
14. Net increase (decrease) in contract loans and premium notes	0	0
15. Net cash from investments (Line 12.8 minus Line 13.7 minus Line 14)	(15,630,125)	(7,712,389)
Cash from Financing and Miscellaneous Sources		
16. Cash provided (applied):		
16.1 Surplus notes, capital notes		0
16.2 Capital and paid in surplus, less treasury stock		0
16.3 Borrowed funds		0
16.4 Net deposits on deposit-type contracts and other insurance liabilities		0
16.5 Dividends to stockholders		
16.6 Other cash provided (applied)		0
17. Net cash from financing and miscellaneous sources (Lines 16.1 to 16.4 minus Line 16.5 plus Line 16.6)	0	(16,500,000)
RECONCILIATION OF CASH, CASH EQUIVALENTS AND SHORT-TERM INVESTMENTS		
18. Net change in cash, cash equivalents and short-term investments (Line 11, plus Lines 15 and 17)	14,263,865	(445,066)
19. Cash, cash equivalents and short-term investments:		
19.1 Beginning of year		
19.2 End of year (Line 18 plus Line 19.1)	235,822,398	221,558,532

CASH FLOW

UNDERWRITING AND INVESTMENT EXHIBIT PART 1 - PREMIUMS EARNED

	PART 1 - P	REMIUMS EARN			
	Lines of Business	1 Net Premiums Written per Column 6, Part 1B	2 Unearned Premiums Dec. 31 Prior Year - per Col. 3, Last Year's Part 1	3 Unearned Premiums Dec. 31 Current Year - per Col. 5 Part 1A	4 Premiums Earned During Year (Cols. 1 + 2 - 3)
1.	Fire		0	0	0
2.	Allied lines	0	0		0
3.	Farmowners multiple peril	0	0		
			0		
4.	Homeowners multiple peril				0
5.	Commercial multiple peril		0	0	0
6.	Mortgage guaranty				
8.	Ocean marine		0	0	0
9.	Inland marine		0	0	0
10.	Financial guaranty	0	0	0	0
11.1	Medical malpractice - occurrence		0	0	0
11.2	Medical malpractice - claims-made		0	0	0
12.	Earthquake		0	0	0
13.	Group accident and health		0	0	0
14.	Credit accident and health (group and individual)		0	0	0
15.	Other accident and health		0	0	0
16.	Workers' compensation		0	0	0
17.1	Other liability - occurrence		0	0	0
17.2	Other liability - claims-made		0	0	0
18.1	Products liability - occurrence		0	0	0
18.2	Products liability - claims-made		0	0	0
19.1,19.	2 Private passenger auto liability		0	0	0
19.3,19.	4 Commercial auto liability		0	0	0
21.	Auto physical damage		0	0	0
22.	Aircraft (all perils)		0	0	0
23.	Fidelity		0	0	0
24.	Surety		0	0	0
26.	Burglary and theft		0	0	0
27.	Boiler and machinery		0	0	0
28.	Credit		0	0	0
29.	International	0		0	0
30.	Warranty	0			0
31.	Reinsurance - Nonproportional Assumed Property	0	0		0
31.	Reinsurance - Nonproportional Assumed Property	0		0	
33.	Reinsurance - Nonproportional Assumed Financial Lines				
34. 35.	Aggregate write-ins for other lines of business	0	0	0	0
	TOTALS DETAILS OF WRITE-INS	37,918,283	587,452	579,359	37,926,376
3401.					
3402.					
3403.					
3498.	Sum. of remaining write-ins for Line 34 from overflow page		0	0	0
3499.	Totals (Lines 3401 through 3403 plus 3498) (Line 34 above)	0	0	0	0

UNDERWRITING AND INVESTMENT EXHIBIT

PART 1A - RECAPITULATION OF ALL PREMIUMS

		1 Amount Unearned	2 Amount Uncorned	3	4 Decense for Date	5
	Line of Business	(Running One Year or Less from Date of Policy) (a)	Amount Unearned (Running More Than One Year from Date of Policy) (a)	Earned but Unbilled Premium	Reserve for Rate Credits and Retrospective Adjustments Based on Experience	Total Reserve for Unearned Premiums Cols. 1 + 2 + 3 + 4
1.	Fire					0
2.	Allied lines					
3.	Farmowners multiple peril					
4.	Homeowners multiple peril					0
5.	Commercial multiple peril					
6.	Mortgage guaranty					
8.	Ocean marine					0
9.	Inland marine					0
10.	Financial guaranty					
11.1	Medical malpractice - occurrence					0
11.2	Medical malpractice - claims-made					0
12.	Earthquake					
13.	Group accident and health					0
14.	Credit accident and health (group and individual)					0
15.	Other accident and health					0
16.	Workers' compensation					0
17.1	Other liability - occurrence					0
17.2	Other liability - claims-made					0
18.1	Products liability - occurrence					0
18.2	Products liability - claims-made					0
19.1,19.	2 Private passenger auto liability					0
19.3,19.	4 Commercial auto liability					0
21.	Auto physical damage					0
22.	Aircraft (all perils)					0
23.	Fidelity					0
24.	Surety					0
26.	Burglary and theft					0
27.	Boiler and machinery					0
28.	Credit					0
29.	International					0
30.	Warranty					0
31.	Reinsurance - Nonproportional Assumed Property					0
32.	Reinsurance - Nonproportional Assumed Liability					0
33.	Reinsurance - Nonproportional Assumed Financial Lines					
34.	Aggregate write-ins for other lines of business	0	0	0	0	0
35.	TOTALS	579,359	0	0	0	579,359
36.	Accrued retrospective premiums based on experien	ce				
37.	Earned but unbilled premiums					
38.	Balance (Sum of Line 35 through 37)		1	1		579,359
	DETAILS OF WRITE-INS					
3401.						
3402.						
3403.						
5100.		1	1	1	1	1
3498.	Sum. of remaining write-ins for Line 34 from overflow page	0	0	0	0	0

(a) State here basis of computation used in each case .

CONFIDENTIAL PHH BOGANSKY CFPB 003186 CFPB-PHH-00096358

UNDERWRITING AND INVESTMENT EXHIBIT

PART 1B - PREMIUMS WRITTEN

1		1	Reinsurance	Assumed	Reinsuran	ce Ceded	6
	Line of Business	Direct Business (a)	2 From Affiliates	3 From Non-Affiliates	4 To Affiliates	5 To Non-Affiliates	Net Premiums Written Cols. 1 + 2 + 3 - 4 - 5
2		(a)	Annates	Non-Annales	Anniates	Non-Anniates	
1.	Fire						
2. 3.	Allied lines						
	Farmowners multiple peril						0
4.	Homeowners multiple peril						0
5.	Commercial multiple peril						
6.	Mortgage guaranty		<u></u>				
8.	Ocean marine						0
9.	Inland marine						0
10.	Financial guaranty						0
11,1	Medical malpractice - occurrence	mi inteller i meleria	n las sono e longe las las				0
11.2	Medical malpractice - claims-made						
12.	Earthquake						0
13.	Group accident and health						0
14.	Credit accident and health (group and individual)						
15.	Other accident and health						0
16.	Workers' compensation						0
17.1	Other liability - occurrence						0
17.2	Other liability - claims-made						o
18.1	Products liability -						
18.2	Products liability - claims-made						
19.1,19	2 Private passenger auto liability	militari (militari)					0
19.3,19	.4 Commercial auto liability						0
21.	Auto physical damage						0
22.	Aircraft (all perils)						
23.	Fidelity		1				0
24.	Surety						Ø
26.	Burglary and theft						0
27.	Boiler and machinery						0
28.	Credit						0
29.	International						0
30.	COMPANY STOLEN						0
	Warranty						
31.	Reinsurance - Nonproportional Assumed Property						
32.	Reinsurance - Nonproportional Assumed						
	Liability	XXX					0
33.	Reinsurance - Nonproportional Assumed Financial Lines	xxx		37,918,283			37,918,283
34.	Aggregate write-ins for other lines of business	0	0	0	0	0	0
35.	TOTALS	0	0	37,918,283	0	0	37,918,283
	DETAILS OF WRITE-INS			0.7010/200			0110101200
3401.							
3402.							
3403.							
3498.	Summary of remaining						
430.	write- ins for Line 34 from overflow page	0	0	0	0	0	
3499.	Totals (Lines 3401 through 3403 plus 3498) (Line 34						0

(a) Does the company's direct premiums written include premiums recorded on an installment basis? Yes [] No [X]

If yes: 1. The amount of such installment premiums \$

2. Amount at which such installment premiums would have been reported had they been reported on an annualized basis \$

ANNUAL STATEMENT FOR THE YEAR 2008 OF THE Atrium Insurance Corporation

UNDERWRITING AND INVESTMENT EXHIBIT

PART 2 - LOSSES PAID AND INCURRED

			Losses Paid	Lees Salvage		E	6	7	8
		1	2 2 2 2 2 2 2 2 2 2 2 2 2 2 2 2 2 2 2	2 2 2 2 2 2 2 2 2 2 2 2 2 2 2 2 2 2 2	4		U U	,	Percentage of Losses
		· ·	2		4	Net Losses			Incurred
						Unpaid	Net Losses	Losses Incurred	(Col. 7, Part 2)
			Reinsurance	Reinsurance	Net Payments	Current Year	Unpaid	Current Year	to Premiums Earned
	Line of Business	Direct Business	Assumed	Recovered	(Cols. 1 + 2 - 3)	(Part 2A, Col. 8)	Prior Year	(Cols. 4 + 5 - 6)	(Col. 4. Part 1)
		Direct business	Assumed	Recovered	- · · · · · · · · · · · · · · · · · · ·	(Part 2A, Col. 6)	Phor rear		(Col. 4, Part 1)
1.	Fire				0	0		0	
2.	Allied lines					0	0	0	
3.	Farmowners multiple peril					0	0	0	
4.	Homeowners multiple peril					0	0	0	
5.	Commercial multiple peril				0	0	0	0	
6.	Mortgage guaranty				0	0	0	0	
8.	Ocean marine				0	0	0	0	
9.	Inland marine				0	0	0	0	
10.	Financial guaranty				0	0	0	0	
11.1	Medical malpractice - occurrence					0	0	0	
11.2	Medical malpractice - claims-made				0	0	0	0	
12.	Earthquake				0	0	0	0	0.0
13.	Group accident and health				0	0	0	0	0.0
14.	Credit accident and health (group and individual)				0	0	0	0	0.0
15.	Other accident and health (group and individual)					0	0	0 0	0.0
16.	Workers' compensation					0			0.0
16.									0.0
	Other liability - occurrence							0	0.0
17.2	Other liability - claims-made					0			
18.1	Products liability - occurrence								0.0
18.2	Products liability - claims-made					0	0	0	
19.1,19	2 Private passenger auto liability					0	0	0	0.0
	.4 Commercial auto liability				0	0	0	0	0.0
21.	Auto physical damage				0	0	0	0	0.0
22.	Aircraft (all perils)				0	0	0	0	0.0
23.	Fidelity				0	0	0	0	
24.	Surety				0	0	0	0	
26.	Burglary and theft					0	0	0	
27.	Boiler and machinery					0	0	0	
28.	Credit					0	0	0	
29.	International				0	0	0	0	0.0
30.	Warranty				0	0		0	0.0
31.	Reinsurance - Nonproportional Assumed Property	XXX			0	n n	0	0	.0.0
32.	Reinsurance - Norproportional Assumed Floperty	XXX	[n	n	n	0 0	
33.	Reinsurance - Nonproportional Assumed Financial Lines	XXX	1						134.6
34.	Aggregate write-ins for other lines of business	0	0	0					
34.	TOTALS		0 ^	0		0 83.324.956		0	134.6
35.	DETAILS OF WRITE-INS	0	0			03,324,900	32,200,240	31,044,/10	134.0
L									
3401.					·				
3402.									
3403.									
3498.	Summary of remaining write-ins for Line 34 from overflow page	0	0	0	J0	J0	0	0	
3499.	Totals (Lines 3401 through 3403 + 3498) (Line 34 above)	0	0	0	0	0	0	0	0.0

CONFIDENTIAL PHH BOGANSKY CFPB 003188

CFPB-PHH-00096360

ANNUAL STATEMENT FOR THE YEAR 2008 OF THE Atrium Insurance Corporation

UNDERWRITING AND INVESTMENT EXHIBIT

PART 2A - UNPAID LOSSES AND LOSS ADJUSTMENT EXPENSES

			Reporte	d Losses	//2000 Hill 2111		ncurred But Not Reporte	d	8	9
		1	2	3	4	5	6	7	1 °	
	Line of Business	Direct	Reinsurance Assumed	Deduct Reinsurance Recoverable from Authorized and Unauthorized Companies	Net Losses Excl. Incurred But Not Reported (Cols. 1 + 2 - 3)	Direct	Reinsurance Assumed	Reinsurance Ceded	Net Losses Unpaid (Cols. 4 + 5 + 6 - 7)	Net Unpaid Loss Adjustment Expenses
1.	Fire				0				0	
2.	Allied lines				0				0	
З.	Farmowners multiple peril				0					
4.	Homeowners multiple peril				0					
5.	Commercial multiple peril				0				0	
6.	Mortgage guaranty				0				. 0	
8.	Ocean marine				0				0	
9.	Inland marine				0				0	
10.	Financial guaranty				0				. 0	
11.1	Medical malpractice - occurrence				0				0	
11.2	Medical malpractice - claims-made				0				0	
12.	Earthquake				0				0	
13.	Group accident and health				0				. (a)0	
14.	Credit accident and health (group and individual)				0				0	
15.	Other accident and health				0				. (a)0	
16.	Workers' compensation				0				0	
17.1	Other liability - occurrence				0				0	
17.2	Other liability - claims-made				0				0	
18.1	Products liability - occurrence				0					
18.2	Products liability - claims-made				0				0	
	2 Private passenger auto liability				0				0	
19.3.19	4 Commercial auto liability				0				0	
21.	Auto physical damage				0				0	
22.	Aircraft (all perils)				0				0	
23.	Fidelity				0				0	
24.	Surety				0				0	
26.	Burglary and theft				0				Ő	
27.	Boiler and machinery				0				0	
28.	Credit				0				0	
29.	International				0				0	
30.	Warranty				0				l ő	
31.	Reinsurance - Nonproportional Assumed Property	XXX			0	XXX			0	
32.	Reinsurance - Nonproportional Assumed Liability	XXX			0	XXX			0	
33.	Reinsurance - Nonproportional Assumed Financial Lines	XXX			0	XXX	83,324,956		83,324,956	
34.	Aggregate write-ins for other lines of business	0	0	0	0	0	0	0	0	0
35.	TOTALS	0	0	Ō	0	0	83,324,956	Ô	83,324,956	ĺ ĺ
- 55.	DETAILS OF WRITE-INS		1	· · · · ·	•		50/021/000	ľ	00,021,000	t
3401.	DETAILS OF WRITEINS									
3401.									-	
3402.									-	
3403.	Summary of remaining write-ins for Line 34 from overflow page	n	0	n	0	n	n .	n	n	n
3498.	Totals (Lines 3401 through 3403 + 3498) (Line 34 above)	U	0 ^		U					0
3499.	Totals (Lines 3401 through 3403 + 3498) (Line 34 above)	U	1 0	U 0	U	V	1 0	I	1 0	<u> </u>

(a) Including \$ for present value of life indemnity claims.

10

CONFIDENTIAL PHH BOGANSKY CFPB 003189

CFPB-PHH-00096361

UNDERWRITING AND INVESTMENT EXHIBIT

	PART 3	- EXPENSES			
		1 Loss Adjustment Expenses	2 Other Underwriting Expenses	3 Investment Expenses	4 Total
1.	Claim adjustment services:				
	1.1 Direct				
	1.2 Reinsurance assumed				
	1.3 Reinsurance ceded				
	1.4 Net claim adjustment services (1.1 + 1.2 - 1.3)	0	0	0	
2.	Commission and brokerage:				
	2.1 Direct, excluding contingent				
	2.2 Reinsurance assumed, excluding contingent		3.954.652		3,954,65
			- , ,		
	2.4 Contingent-direct				
	2.5 Contingent-reinsurance assumed				
	2.6 Contingent-reinsurance ceded				
	-				
	2.7 Policy and membership fees	<u>^</u>	2.054.052		
	2.8 Net commission and brokerage (2.1 + 2.2 - 2.3 + 2.4 + 2.5 - 2.6 + 2.7)	0	3,954,652	0	3,954,65
3.					
4.	Advertising				
5.	Boards, bureaus and associations				
6.	Surveys and underwriting reports				
7.	Audit of assureds' records				
8.	Salary and related items:				
	8.1 Salaries				
	8.2 Payroll taxes		8,076		
9.	Employee relations and welfare				
10.	Insurance				
11.	Directors' fees				
12.	Travel and travel items				
13.	Rent and rent items				
14.	Equipment				
15.	Cost or depreciation of EDP equipment and software				
16.	Printing and stationery				
	Postage, telephone and telegraph, exchange and express		253		
					367,84
18.	Legal and auditing	<u>^</u>			
	Totals (Lines 3 to 18)	0	515,392	0	
20.	Taxes, licenses and fees:				
	20.1 State and local insurance taxes deducting guaranty association				
	credits of \$				
	20.2 Insurance department licenses and fees				
	20.3 Gross guaranty association assessments		3,600		
	20.4 All other (excluding federal and foreign income and real estate)				
	20.5 Total taxes, licenses and fees (20.1 + 20.2 + 20.3 + 20.4)	0		0	
21.	Real estate expenses				
22.	Real estate taxes				
23.	Reimbursements by uninsured plans				
24.	Aggregate write-ins for miscellaneous expenses	0	157,403	0	157,40
25.	Total expenses incurred	0		0	(a)4,738,44
26.	Less unpaid expenses - current year	0		0	
20.		0		0	
27.	Amounts receivable relating to uninsured plans, prior year	0		0	1,1,0,00
20. 29.	Amounts receivable relating to uninsured plans, prior year	0	0	0	
		^			4 410 00
30.	TOTAL EXPENSES PAID (Lines 25 - 26 + 27 - 28 + 29)	0	4,413,902	0	4,413,90
	DETAILS OF WRITE-INS				
401.	5				
402.	Dues & Subscriptions		4,457		
403.	Miscellaneous Expense		142		14
498.	Summary of remaining write-ins for Line 24 from overflow page	0	0	0	
499.	Totals (Lines 2401 through 2403 plus 2498) (Line 24 above)	0	157,403	0	157,40

(a) Includes management fees of \$ to affiliates and \$ to non-affiliates

CONFIDENTIAL PHH BOGANSKY CFPB 003190 CFPB-PHH-00096362

EXHIBIT OF NET INVESTMENT INCOME

	=/\\\\\\	••••••						
						1 Collected uring Year		2 Earned During Year
1.	U.S. Government bonds				(a)			-
1.1	Bonds exempt from U.S. tax							
1.2 1.3	Other bonds (unaffiliated) Bonds of affiliates							
2.1	Preferred stocks (unaffiliated)					0		
2.11					(b)	0		
2.2	Common stocks (unaffiliated)					1,179,472		1,179,472
2.21	Common stocks of affiliates					0		
3. 4.	Mortgage loans Real estate				(c) (d)			
5.	Contract loans				(u)			
6.	Cash, cash equivalents and short-term investments				(e)			
7.	Derivative instruments				(f)			
8. 9.	Other invested assets					0		0
10.	Total gross investment income					7,356,166		
11.	Investment expenses			I		.,,	(a)	
12.	Investment taxes, licenses and fees, excluding federa	al income taxes					(g)	
13.	Interest expense						(h)	
14.	Depreciation on real estate and other invested assets						(i)	
15. 16.	Aggregate write-ins for deductions from investment in Total deductions (Lines 11 through 15)	ncome						0
17.	Net investment income (Line 10 minus Line 16)							6,060,336
	DETAILS OF WRITE-INS							0,000,000
0901.	DETAILS OF WINTERNS							
0902.								
0903.								
0998.	Summary of remaining write-ins for Line 9 from overf	low page				0		0
0999.	Totals (Lines 0901 through 0903) plus 0998 (Line 9,	above)				0		0
1501.								
1502. 1503.								
1598.	Summary of remaining write-ins for Line 15 from over	flow page						
1599.	Totals (Lines 1501 through 1503) plus 1598 (Line 15,							0
(b) Incl (c) Incl (d) Incl (e) Incl (f) Incl (g) Incl sec	udes \$ accrual of discount less \$ udes \$ for company's occupancy of udes \$ accrual of discount less \$ udes \$ accrual of discount less \$ udes \$ accrual of discount less \$ udes \$ accrual of accrual of secont less \$ udes \$ accrual of accrual of secont less \$ udes \$ accrual of accrual of secont less \$ udes \$ accrual of accrual of secont less \$ udes \$ accrual of accrual of secont less \$ accrual of accrual of accrual secont less \$ accrual of accrual secont second secont second secont second second secont second secon	arnort 0 arnort its own buildings; and d arnort arnort it\$ i\$	ization of premium and ization of premium and excludes \$ ization of premium and ization of premium. estment taxes, licenses	less \$ less \$ interest less \$ and fees, exclu es. invested assets	on encu uding fed s.	0 paid for accrued paid for accrued mbrances. paid for accrued leral income taxes,	l divid l inte l inte	lends on purchases. rest on purchases. rest on purchases.
	EXIIIDIT					-0)	_	5.
		Realized				4		э.
		Gain (Loss)	Other	Total Realized				Change in Unrealized
		On Sales or	Realized	Gain (Lo		Change in Unreali		Foreign Exchange
		Maturity	Adjustments	(Columns 1		Capital Gain (Los	SS)	Capital Gain (Loss)
1. 1.1	U.S. Government bonds Bonds exempt from U.S. tax				0 0			
1.2	Other bonds (unaffiliated)				0			
1.3	Bonds of affiliates	0			0		0	.0
2.1	Preferred stocks (unaffiliated)				0		0	0
	Preferred stocks of affiliates				0		0	0
2.2 2.21	Common stocks (unaffiliated) Common stocks of affiliates				0 0		0 0	0
3.	Common stocks of annuates	0	0		0		0	0
4.	Real estate	0	0	[0		••••	0
5.	Contract loans				0			
6.	Cash, cash equivalents and short-term investments				0			
7. 8.	Derivative instruments Other invested assets	0	0		0 0		0	0
9.	Aggregate write-ins for capital gains (losses)	0	0		0		0	0
10.	Total capital gains (losses)	0	0		Ő		0	0
	DETAILS OF WRITE-INS							
0901.								

.0

0

.0

0

0

0

0

0

.0

0

0901. 0902. 0903. 0998.

0999.

above)

Summary of remaining write-ins for Line 9 from overflow page ... Totals (Lines 0901 through 0903) plus 0998 (Line 9,

		1	2	3
		Current Year Total Nonadmitted Assets	Prior Year Nonadmitted Assets	Change in Total Nonadmitted Assets (Col. 2 - Col. 1)
1.	Bonds (Schedule D)	0	0	0
	Stocks (Schedule D):			
	2.1 Preferred stocks	0	0	0
	2.2 Common stocks	0	0	0
З.	Mortgage loans on real estate (Schedule B):			
	3.1 First liens	0	0	0
	3.2 Other than first liens	0	0	0
4.	Real estate (Schedule A):			
	4.1 Properties occupied by the company	0	0	0
	4.2 Properties held for the production of income	0	0	0
	4.3 Properties held for sale	0	0	0
5	Cash (Schedule-E Part 1), cash equivalents (Schedule-E Part 2) and	•		•
0.	short-term investments (Schedule DA)	0	0	0
~		0	0	0
	Contract loans			
	Other invested assets (Schedule BA)	0	0	
	Receivables for securities	0		0
	Aggregate write-ins for invested assets	0	0	0
	Subtotals, cash and invested assets (Lines 1 to 9)	0	0	0
	Title plants (for Title insurers only)	0	0	0
	Investment income due and accrued	0	0	0
13.	Premiums and considerations:			
	13.1 Uncollected premiums and agents' balances in the course of			
	collection	0	0	0
	13.2 Deferred premiums, agents' balances and installments booked but deferred			
	and not yet due	0	0	0
	13.3 Accrued retrospective premiums	0	0	0
14.	Reinsurance:			
	14.1 Amounts recoverable from reinsurers	0	0	0
	14.2 Funds held by or deposited with reinsured companies	0	0	0
	14.3 Other amounts receivable under reinsurance contracts	0	0	0
15.	Amounts receivable relating to uninsured plans	0	0	0
	Current federal and foreign income tax recoverable and interest thereon	0	0	0
	? Net deferred tax asset	3,346,607	915,842	(2,430,765)
	Guaranty funds receivable or on deposit	0	. 0	, i i i
	Electronic data processing equipment and software	0	0	0
	Furniture and equipment, including health care delivery assets	0	0	0
	Net adjustment in assets and liabilities due to foreign exchange rates	0	0	
	Receivables from parent, subsidiaries and affiliates	0	0	
	Health care and other amounts receivable	0	U	
		0	0	
	Aggregate write-ins for other than invested assets			
24.	Total assets excluding Separate Accounts, Segregated Accounts and	0.040.007	045 040	(0.100.705)
	Protected Cell Accounts (Lines 10 to 23)			(2,430,765)
	From Separate Accounts, Segregated Accounts and Protected Cell Accounts	0	0	0
26.	Total (Lines 24 and 25)	3,346,607	915,842	(2,430,765)
	DETAILS OF WRITE-INS			
0901.				
0902.				
0903.				
0998.	Summary of remaining write-ins for Line 9 from overflow page	0	0	0
0999.	Totals (Lines 0901 through 0903 plus 0998)(Line 9 above)	0	0	0
2301.				
2302.				
2303.				
2398.	Summary of remaining write-ins for Line 23 from overflow page	0	0	0
	Totals (Lines 2301 through 2303 plus 2398)(Line 23 above)	0	0	0
	· · · · · · · · · · · · · · · · · · ·			· · · · · · · · · · · · · · · · · · ·

EXHIBIT OF NONADMITTED ASSETS

ATRIUM INSURANCE **Statutory Notes to Financial Statements** For the Years Ended December 31, 2008 and 2007

1. Summary of Significant Accounting Policies:

A. The financial statements of Atrium Insurance Corporation (the "Company") are presented on the basis of accounting practices prescribed or permitted by The Insurance Department of the State of New York (the "Department").

The Department recognizes only statutory accounting practices prescribed or permitted by the State of New York for determining and reporting the financial condition and results of operations of an insurance company and for determining its solvency under New York State Insurance Law. The National Association of Insurance Commissioner' (NAIC) Accounting Practices and Procedures manual, version effective March 2002, (NAIC SAP) has been adopted as a component of prescribed or permitted practices by the State of New York.

A reconciliation of the Company's net income and capital and surplus between NAIC SAP and practices prescribed and permitted by the State of New York is shown below:

	December 31, 2008	December 31, 2007
(1) Net (loss) income New York state basis	\$	\$ 17,868,621
	(10,099,043)	
(2) State prescribed practices (Income)		
Depreciation of fixed assets	-	-
(3) State permitted practices (Income)		
Depreciation, home office property	-	
		<u> </u>
(4) Net (loss) income, NAIC SAP	\$ <u>(10,099,043)</u>	\$ <u>17,868,621</u>
(5) Statutory surplus New York state basis	\$ 59,507,823	\$ 82,353,197
(6) State prescribed practices (Surplus)		
Goodwill, net		
Fixed assets, net	-	-
(7) State permitted practices (Surplus)		
Home office property		
		<u> </u>
(8) Statutory surplus, NAIC SAP	\$	\$ <u>82,353,197</u>

B. Management's Acknowledgement of Estimates

Management acknowledges that the preparation of the statutory statement in accordance with the Accounting Practices and Procedures Manual and Instructions requires estimates to be made by management. Actual results could differ from those estimates.

C. Material Accounting Policies

- 1) Short-term invested assets consist of six-month treasury bills carried at amortized cost. Amortization is on a straight-line basis.
- 2) Atrium does not carry bonds.
- Atrium has common stock that consists of Institutional Money Market Funds that invest in Treasury bills, with 3) weighted average maturities of 60 days or less. The investments in the funds are reported at cost.
- Atrium does not invest in preferred stock. (4)
- Atrium does not carry mortgage loans. 5)
- 6) Atrium does not carry loan-backed securities.
- Atrium does not have any subsidiaries. The parent's investment is reflected in common stock at book value. 7)
- Atrium is not a party to a joint venture, partnership, or limited liability companies. 8)
- Atrium does not invest in derivatives. 9)
- 10) Atrium receives investment income for short-term investments, as each six-month U.S. Treasury bill matures. Investment income earned on common stock (Institutional Money Market Fund investing in U.S. Treasury bills) is recorded monthly as received.
- 11) Atrium records its loss accrual based upon actuarial assumptions using historical industry loss experience, adjusted for current trends and factors that would modify past experience.
- 12) Atrium does not have a capitalization policy
- 13) Atrium does not have pharmaceutical rebate receivables.

2. Accounting Changes and Corrections of Errors:

A. There have been no material changes in accounting principles and/or corrections of errors.

Business Combinations and Goodwill: 3. "None'

4 Discontinued Operations:

"None

5. Investments:

- A. Mortgage Loans: "None"
- B. Debt Restructuring: "None"
- C. Reverse Mortgages: "None"
- D. Loan-Backed Securities: "None"
- E. Repurchase Agreements: "None"
- F. Real Estate: "None"
- G. Low-income housing tax credits: "None"
- 6. Joint Ventures, Partnerships, and Limited Liability Companies: "None"

7. Investment Income:

Atrium does not have any uncollectible interest income.

8. Derivative Instruments:

"None"

9. Income Taxes:

A. The components of the net deferred tax asset are as follows:

	December 31, 2008	December 31, 2007
Total deferred tax asset	\$ 3,387,151	\$ 956,964
Nonadmitted deferred tax asset	3,346,607	915,842
Net admitted deferred tax asset	\$ 40,544	\$ 41.122

B. Atrium has no unrecognized deferred tax liability as of December 31, 2008.

C. The (benefit) provision for incurred income taxes on earnings for the year ended December 31, 2008 and 2007 are:

	December 31, 2008	December 31, 200'		
Federal	\$ (1,697,405)	\$ 8,711,359		
Foreign				
	\$ (1,697,405)	\$ 8,711,359		

The net change in the deferred tax asset and deferred tax liability is \$2,430,188.

D. Reconciliation between recorded and direct calculation of incurred income tax expense and change in deferred tax asset and deferred tax liability – "None"

E. 1) Loss carry forwards - \$6,163,494

2) The following are income taxes incurred in the current and prior years that will be available for recouping in the event of future net losses:

2008 (current year) - \$0 2007 (prior year) - \$8,711,359

F. Atrium's federal income tax return is consolidated with the following entities, with PHH Corporation as the parent.

Atrium Insurance, Corp.	PHH Corporation
Axiom Financial, Inc.	PHH Corporate Services, Inc.
Cartus Home Loans LLC	PHH CPA, Inc.
Century 21 Mortgage Corporation	PHH Financial Services LLC
Chesapeake Finance Holding LLC	PHH Home Loans LLC
Chesapeake Funding LLC	PHH Market Leasing, Inc.
Coldwell Banker Home Loans LLC	PHH Milford Leasing, Inc.
Coldwell Banker Mortgage Corporation	PHH Mortgage Services Corporation
Dealers Holding, Inc.	PHH Mortgage Capital LLC
Domain Distinctive Property Finance Corporation	PHH Mortgage Corporation
Driversshield.com FS Corp.	PHH National Leasing, Inc.
Edenton Motors, Inc.	PHH Page Leasing, Inc.
ERA Home Loans LLC	PHH Personalease Corporation
ERA Montgage Corporation	PHH Power Leasing, Inc.
FAH Company, Inc.	PHH Solutions and Technologies, LLC
First Fleet Corporation	PHH St. Paul Leasing, Inc.
Haddonfield Holding, Corp.	PHH Sub 1, Inc.
Highlands Vehicle Solutions, Inc.	PHH Sub 2, Inc.
Instamortgage.com Corporation	PHH Vehicle Management Services Group LLC. PHH Vehicle Management Services, LLC (d/b/a/ PHH
Logic Leasing, Inc.	Arval)

CONFIDENTIAL PHH BOGANSKY CFPB 003194 CFPB-PHH-00096366

- Long Island Mortgage Group, Inc. MortgageSave.com Corporation NE Moves Mortgage, LLC PHH Auto Finance LLC PIIII Broker Partner, Corp. PHH Canadian Holdings, Inc. PHH Caribbean Leasing, Inc. PHH Continental Leasing, LLC PHH Corner Leasing, Inc.
- PHH/Pay mentech LLC Preferred Mortgage Group LLC Preferred Service Mortgage LLC Raven Funding LLC RMR Financial LLC Speedy Title and Appraisal Review Services LLC Terrapin Funding LLC VMS Holdings, LLC Williamsburg Motors, Inc.

2) The method of allocation between the companies is subject to written agreement, which will be approved by the Board of Directors. Allocation is based upon separate return calculations with current credit for net losses.

10. Information Concerning Parent, Subsidiaries and Affiliates:

A, B, & C. For the year ended December 31, 2008, Atrium paid \$0 in dividends and \$9,169,918 in tax payments to PHH Corporation. There were no other transactions by Atrium of any affiliated insurer or affiliate with Atrium other than cost allocation transactions that are based upon generally accepted accounting principles.

D. At December 31, 2008, Atrium has \$107,414 due to an affiliate which was repaid in full during the first quarter of 2009. There are no amounts due from either PHH Corporation or any affiliates at December 31, 2008.

E. Atrium has made no guarantees or undertakings for the benefit of an affiliate, which result in a material contingent exposure of Atrium or any affiliated insurer's assets.

F. There were no management or service contracts or cost sharing arrangements other than service and expense allocation agreements based upon generally accepted accounting principles. Atrium is party to an Expense Allocation Agreement and a Service Allocation Agreement wherein certain goods and services are allocated among PHH Subsidiaries. Substantially all payroll and other general and administrative expenses paid were subject to these agreements. Payroll expense is allocated based upon actual time PHH Corporation employees spend performing services for Atrium.

G. As of December 31, 2008, all outstanding shares of Atrium are owned by PHH Corporation, which is domiciled in the state of New Jersey.

H. Atrium did not take a deduction from the value of an upstream intermediate or parent owned by a downstream subsidiary, controlled entity, or affiliate.

I, J, K, & L. Atrium does not hold any investments in a subsidiary, controlled entity, or affiliated entity.

11. Debt:

Atrium does not have any capital note obligations or borrowings outstanding at December 31, 2008.

12. Retirement Plans, Deferred Compensation, Postemployment Benefits and Compensated Absences and Other Postretirement Benefit Plans: "None"

13. Capital and Surplus, Dividend Restrictions and Quasi-Reorganizations:

- Atrium has 1,000 shares of authorized, issued, and outstanding common stock with a par value of \$1,000 as of December 31, 2008.
- 2) Atrium does not have any preferred stock issued or outstanding as of December 31, 2008.
- 3) The maximum amount of dividends, which are non-cumulative, that can be paid by an insurance company licensed in the state of New York without prior approval of the Insurance Commissioner, is subject to restrictions relating to statutory surplus. Statutory surplus at December 31, 2008 and December 31, 2007 were \$59,507,823 and \$82,353,197, respectively.
- 4) Atrium did not pay any ordinary dividends in 2008.
- 5) The maximum amount of dividends, which are non-cumulative, that can be paid by an insurance company licensed in the state of New York without prior approval of the Insurance Commissioner, is subject to restrictions relating to statutory surplus. Statutory surplus at December 31, 2008 and December 31, 2007 were \$59,507,823 and \$82,353,197, respectively.
- 6) The Department has required that no company may declare or distribute any dividend to shareholders which, together with all dividends declared or distributed by it during the next preceding twelve months, exceeds the lesser of ten percent of its surplus to policyholders as shown on its latest statement on file with the Superintendent has given prior approval to a greater dividend distribution. Atrium Insurance is under the jurisdiction of New York State Insurance Department. Also, all four of Atrium's Reinsurance Agreements have minimum capital requirements.
- 7) Atrium Insurance is not a mutual company.
- 8) Atrium does not hold stock for specific purposes.
- 9) Atrium does not have special surplus funds.
- 10) Atrium establishes a statutory contingency reserve that represents 50% of earned premiums that is deducted from the surplus and recorded as a liability. The balance of the contingency reserve at December 31, 2008 was \$191,577,852. Atrium does not have a provision for reinsurance.
- 11) Atrium does not have any surplus notes.
- 12) Atrium does not have any prior quasi-reorganizations.
- 13) Atrium does not have any prior quasi-reorganizations.

14. Contingencies:

- A. Atrium has no material contingent liabilities at December 31, 2008.
- B. A contingency reserve, 50% of earned premium, is recorded for the purpose of protecting insured against the effect of adverse economic cycles. All additions to this reserve must be maintained for 10 years before being released. The contingency reserve recorded for the year ended December 31, 2008 and year ended December 31, 2007 were \$191,577,852 and \$178,832,098, respectively.
- C. Atrium does not have any gain contingencies as of December 31, 2008.

CONFIDENTIAL PHH BOGANSKY CFPB 003195 CFPB-PHH-00096367

- D. Atrium does not have any claims related to extra contractual obligation and bad faith losses stemming from lawsuits.
- E. Atrium does not have any loss contingencies as of December 31, 2008. Atrium has no assets that it considers to be impaired.
- 15. Leases:
 - A. Atrium leases office space at 1230 Avenue of the Americas in New York, New York. Monthly rent expense is \$2,302. Atrium signed a 24-month lease term expiring on July 31, 2010. If additional space required, the monthly rent expense would increase accordingly. Atrium does not have any purchase options, escalation clauses, and restrictions imposed by the lease agreement.
 - B. Leasing does not represent a significant business activity for Atrium Insurance.
- 16. Information About Financial Instruments With Off-Balance-Sheet Risk And Financial Instruments With Concentrations of Credit Risk:
 - "None"
- 17. Sale, Transfer, and Servicing of Financial Assets and Extinguishments of Liabilities: "None"
- 18. Gain or Loss to the Reporting Entity from Uninsured Plans and the Uninsured Portion of Partially Insured Plans: "None"
- 19. Direct Premium Written/Produced by Managing General Agents/Third Party Administrators: "None"

20. Other Items:

- A. Extraordinary Items "None"
- B. Trouble Debt-Restructuring "None"
- C. Other Disclosures Atrium elects to report rounded amounts in this statement.
- D. Atrium does not have any Uncollectible Premium Balances, Bills Receivable for Premiums, Amounts Due from Agents and Brokers, Uninsured Plans nor Retrospectively Rated Contracts.
- E. Business Interruption Insurance Recoveries "None"
- F. State Transferable Tax Credits "None"
- G. Hybrid Securities "None"
- H. Subprime Mortgage Related Risk Exposure Atrium's investments consist of U.S. Treasury Securities with weighted-average maturities of 60 days or less. Atrium does not invest directly in subprime mortgage loans nor does it hold any investments backed by subprime mortgage loans. Atrium is a monoline mortgage guaranty insurance company that provides mortgage reinsurance to certain third-party insurance companies that provide primary mortgage insurance on mortgage loans, which generally include conventional loans with an original loan amount in excess of 80% of the property's original appraised value. While Atrium does not underwrite PMI directly, it provides reinsurance that covers losses in excess of a specified percentage of the principal balance of a given pool of mortgage loans, subject to a contractual limit. In exchange for assuming a portion of the risk of loss related to the reinsured loans, Atrium receives premiums from the third-party insurance companies. The weighted-average credit score of the loans reinsured by Atrium is 705.

21. Events Subsequent:

"None"

22. Reinsurance:

- A. Unsecured Reinsurance Recoverable "None"
- B. Reinsurance Recoverable in Dispute "None"
- C. Reinsurance Assumed and Ceded
 - (1) A ceding commission expense was recorded for the year ended December 31, 2008 in the amount of \$3,954,652.
- (2) Atrium does not collect commission on reinsurance.
 - (3) Atrium did not enter into any contracts of reinsurance covering losses that have occurred prior to the inception of the contract.
- D. Uncollectible Reinsurance "None"
- E. Commutation of Ceded Reinsurance "None"
- F. Retroactive Reinsurance "None"
- G. Reinsurance Accounted for as a Deposit-"None"
- 23. Retrospectively Rated Contracts and Contracts Subject to Redetermination:
- "None"

24. Changes in Incurred Losses and Loss Adjustment Expenses:

Atrium does not have any known losses. The reserve consists of an estimate of incurred but not reported losses. The methods for making such estimates and for establishing the resulting liability are continually reviewed, and any adjustments are reflected in earnings currently. The change in the contingency reserve reflects 50% of earned premium, which accumulates for ten years, according to statutory requirements.

25. Intercompany Pooling Arrangements:

"None

26. Structured Settlements:

"None

- 27. Health Care Receivables: "None"
- **28.** Participating Policies: "None"
- 29. Premium Deficiency Reserves: "None"
- 30. High Deductibles: "None"
- 31. Discontinuing of Liabilities for Unpaid Losses or Unpaid Loss Adjustment Expenses: "None"
- 32. Asbestos/Environmental Reserves: "None"
- 33. Subscriber Savings Accounts: "None"
- 34. Multiple Peril Crop Insurance: "None"

PART 1 - COMMON INTERROGATORIES

	GENERAL						
.1	Is the reporting entity a member of an Insurance Holding Company System consisting of two or more affiliated persons, one or is an insurer?	r more of whic	h	Yes [1	No	[X]
2	If yes, did the reporting entity register and file with its domiciliary State Insurance Commissioner, Director or Superintendent or regulatory official of the state of domicile of the principal insurer in the Holding Company System, a registration statemen disclosure substantially similar to the standards adopted by the National Association of Insurance Commissioners (NAIC) in Insurance Holding Company System Regulatory Act and model regulations pertaining thereto, or is the reporting entity standards and disclosure requirements substantially similar to those required by such Act and regulations?	t providing n its Model subject to	Yes [] No [1	NA	C I
3	State Regulating?		New Y	/ork		si o	41
.1	Has any change been made during the year of this statement in the charter, by-laws, articles of incorporation, or deed of se reporting entity?	ettlement of th	e	Yes [1	No	[X]
2	If yes, date of change:						
1	State as of what date the latest financial examination of the reporting entity was made or is being made.				1	2/31/	/2007
2	State the as of date that the latest financial examination report became available from either the state of domicile or the report date should be the date of the examined balance sheet and not the date the report was completed or released.				_1	2/31	/2003
3	State as of what date the latest financial examination report became available to other states or the public from either the stat the reporting entity. This is the release date or completion date of the examination report and not the date of the examination date).				Ű	4/18	/2006
A	By what department or departments? New York State Insurance Department						
5	Have all financial statement adjustments within the latest financial examination report been accounted for in a subseque statement filed with departments?	nt financial	Yes [] No (1	NA	[X]
.6	Have all of the recommendations within the latest financial examination report been complied with?		Yes [1 No [X]	NA	1
.1	During the period covered by this statement, did any agent, broker, sales representative, non-affiliated sales/service orga combination thereof under common control (other than salaried employees of the reporting entity) receive credit or commission a substantial part (more than 20 percent of any major line of business measured on direct permitums) of:						
	4.11 sales of new business?			Yes []	No	[X]
	4.12 renewals?			Yes [1	No	[X]
2	During the period covered by this statement, did any sales/service organization owned in whole or in part by the reporting entil receive credit or commissions for or control a substantial part (more than 20 percent of any major line of business mea premiums) of:	ty or an affiliate sured on diree	e, ct				
	4.21 sales of new business?		÷€	Yes [E 137	No	2000
	4.22 renewals?	0 7. Algemette, au	ei.	Yes [S 32.		•
1	Has the reporting entity been a party to a merger or consolidation during the period covered by this statement?			Yes []	No	[X]
2	If yes, provide the name of the entity, NAIC company code, and state of domicile (use two letter state abbreviation) for any ceased to exist as a result of the merger or consolidation.	entity that ha	iS				
	Name of Entity NAIC Company Code State o	3 f Domicile					
.1	Has the reporting entity had any Certificates of Authority, licenses or registrations (including corporate registration, if applica or revoked by any governmental entity during the reporting period?	ble) suspende	d	Yes [1	No	[X]
2	If yes, give full information						
1	Does any foreign (non-United States) person or entity directly or indirectly control 10% or more of the reporting entity?			Yes [1	No	[X]
2	If yes, 7.21 State the percentage of foreign control						
	7.22 State the nationality(s) of the foreign person(s) or entity(s) or if the entity is a mutual or reciprocal, the manager or attorney - in - fact and identify the type of entity(s) (e.g., individual, corporation, government attorney - in - fact).						
	1 2 Nationality Type of Entity		1				
	rvationality rype of Emility						

	GENER	AL INTERROO		FS			
1	Is the company a subsidiary of a bank holding company regul		정말 이가 이가 이 가락이 가지 않고 가지	-0		Vos f] No [X]
2	If response to 8.1 is yes, please identify the name of the bank		12			ies [1 100 [7]
3	Is the company affiliated with one or more banks, thrifts or se If response to 8.3 is yes, please provide the names and locati financial regulatory services agency [i.e. the Federal Reserve of Thrift Supervision (OTS), the Federal Deposit Insurance Co Identify the affiliate's primary federal regulator.	ions (city and state of the main offic Board (FRB), the Office of the Co	mptroller of the Cu	rrency (OCC),	the Office	Yes [] No[X]
	1	2	3	4	5	6	7
		Location		0.00	100	1000	00 (2022)2
	Affiliate Name	(City, State)	FRB	occ	OTS	FDIC	SEC
	Does the reporting entity own any securities of a real estate h	11.11 Name 11.12 Numbe	real estate indirect of real estate holdi er of parcels involv ook/adjusted carry	ng company ed] No[X]
5	n yes, provide explanation						
	FOR UNITED STATES BRANCHES OF ALIEN REPORTING	ENTITIES ONLY:					
1	What changes have been made during the year in the United	States manager or the United Stat	es trustees of the	reporting entity	1?		
2	Does this statement contain all business transacted for the re	porting entity through its United St	ates Branch on risk	s wherever lo	cated?	Yes [1 No [1
	Have there been any changes made to any of the trust indente				Contract and and	Yes [] No []
	If answer to (12.3) is yes, has the domiciliary or entry state ap				Yes] No [] NA []
ľ	Are the senior officers (principal executive officer, princip performing similar functions) of the reporting entity subject to	a code of ethics, which includes th	e following standa	rds?		Yes ()	(] No []
	Honest and ethical conduct, including the ethical ha a. professional relationships;	ndling of actual or apparent con	flicts of interest I	between perso	onal and		
	 b. Full, fair, accurate, timely and understandable disclosure 	in the periodic reports required to	be filed by the rep	orting entity:			
	c. Compliance with applicable governmental laws, rules an		8 W	100			
	d. The prompt internal reporting of violations to an appropri		the code; and				
	e. Accountability for adherence to the code.						
	If the response to 13.1 is No, please explain:						
11	Has the code of ethics for senior managers been amended?					Yes (1 No [X]
							a
1.2	If the response to 13.2 is Yes, provide information related to a	and an only ave					
21	If the response to 13.2 is Yes, provide information related to a Have any provisions of the code of ethics been waived for any	13.02				Yes f] No [X]

BOARD OF DIRECTORS

14.	Is the purchase or sale of all investments of the reporting entity passed upon either by the board of directors or a subordinate committee thereof?	Yes [X]	No [1
15.	Does the reporting enlity keep a complete permanent record of the proceedings of its board of directors and all subordinate committees thereof?	Yes [X]	No [1
16.	Has the reporting entity an established procedure for disclosure to its board of directors or trustees of any material interest or affiliation on the part of any of its officers, directors, trustees or responsible employees that is in conflict or is likely to conflict with the official duties of such person?	Yes [X]	No [1

FINANCIAL

17.	Has this statement been prepared using a basis of accounting other th Accounting Principles)?	an Statutory Accountin	ng Principles (e.g., Generally Accepted	Yes [] No [X]
18.1	Total amount loaned during the year (inclusive of Separate Accounts, e	exclusive of policy loar	s): 18.11 To directors or other officers.	\$
			18.12 To stockholders not officers	\$
			18.13 Trustees, supreme or grand (Fraternal only)	\$
18.2	Total amount of loans outstanding at end of year (inclusive of Separate	e Accounts, exclusive	of	
	policy loans):		18.21 To directors or other officers	\$
			18.22 To stockholders not officers	\$
			18.23 Trustees, supreme or grand (Fraternal only)	\$
19.1	Were any assets reported in the statement subject to a contractual obligation being reported in the statement?		nother party without the liability for such	Yes [] No [X]
19.2				
			rowed from others	
		19.23 Lea	sed from others	\$
		19.24 Oth		\$
20.1	Does this statement include payments for assessments as described i guaranty association assessments?		nt Instructions other than guaranty fund or	Yes [] No [X]
20.2	If answer is yes:	20.21 An	nount paid as losses or risk adjustment	\$
		20.22 An	ount paid as expenses	\$
		20.23 Otl	ner amounts paid	\$
21.1	Does the reporting entity report any amounts due from the parent, sub-	sidiaries or affiliates or	Page 2 of this statement?	Yes [] No [X]
21.2	If yes, indicate any amounts receivable from parent included in the Pag	ge 2 amount:		\$
		INVESTMENT		
22.1	Were all the stocks, bonds and other securities owned December 31 of the actual possession of the reporting entity on said date? (other than a	f current year, over wh securities lending prog	ich the reporting entity has exclusive control rams addressed in 22.3)	, in Yes [X] No []
22.2	If no, give full and complete information relating thereto:			
	For security lending programs, provide a description of the program whether collateral is carried on or off-balance sheet. (an alternative	e is to reference Note 1	6 where this information is also provide)	and
22.4	Does the company's security lending program meet the requirements t Instructions?			
22.5	If answer to 22.4 is YES, report amount of collateral			\$
22.6	If answer to 22.4 is NO, report amount of collateral			\$
23.1	Were any of the stocks, bonds or other assets of the reporting entity ou control of the reporting entity or has the reporting entity sold or transfer force? (Exclude securities subject to Interrogatory 19.1 and 22.3)	wned at December 31 rred any assets subjec	of the current year not exclusively under the t to a put option contract that is currently in	Yes [] No [X]
23.2	If yes, state the amount thereof at December 31 of the current year:	,	t to repurchase agreements	
		23.22 Subjec	t to reverse repurchase agreements	\$
			t to dollar repurchase agreements	
			t to reverse dollar repurchase agreements	
		-	d as collateral	
		23.26 Placed	under option agreements	\$
		23.27 Letters	stock or securities restricted as to sale	\$
		23.28 On dep	osit with state or other regulatory body	\$
		23.29 Other		\$
23.3	For category (23.27) provide the following:			
	1		2	3
	Nature of Restriction		Description	Amount

	Does the reporting entity have any hedging transactions reported on Schedule DB?	Yes [] No [1	
	Were any preferred stocks or bonds owned as of December 31 of the current year mandatorily convertible into equity, or, at the option of the issuer, convertible into equity?	 Yes [] No [X]
25.2	If yes, state the amount thereof at December 31 of the current year.	\$ 		

26. Excluding items in Schedule E-Part 3-Special Deposits, real estate, mortgage loans and investments held physically in the reporting entity's offices, vaults or safety deposit boxes, were all stocks, bonds and other securities, owned throughout the current year held pursuant to a custodial agreement with a qualified bank or trust company in accordance with Section 3, III Conducting Examinations, F - Custodial or Safekeeping agreements of the NAIC Financial Condition Examiners Handbook?

Yes [] No [X]

Yes [] No [X]

26.01 For agreements that comply with the requirements of the NAIC Financial Condition Examiners Handbook, complete the following:

1	2
Name of Custodian(s)	Custodian's Address

26.02 For all agreements that do not comply with the requirements of the NAIC Financial Condition Examiners Handbook, provide the name, location and a complete explanation:

1 Name(s)	2 Location(s)	2 Complete Explanation(s)

 26.03 Have there been any changes, including name changes, in the custodian(s) identified in 26.01 during the current year?
 Yes [] No [X] 26.04 If yes, give full and complete information relating thereto:

1	2	3	4
Old Custodian	New Custodian	Date of Change	Reason

26.05 Identify all investment advisors, brokers/dealers or individuals acting on behalf of broker/dealers that have access to the investment accounts, handle securities and have authority to make investments on behalf of the reporting entity:

4	1 Central Registration Depository Number(s)	2 Name	2 Address
-			

27.1 Does the reporting entity have any diversified mutual funds reported in Schedule D, Part 2 (diversified according to the Securities and Exchange Commission (SEC) in the Investment Company Act of 1940 [Section 5 (b) (1)])?

27.2 If yes, complete the following schedule:

_			
L	1	2	3
	CUSIP #	Name of Mutual Fund	Book/Adjusted Carrying Value
			· · · · ·
L			
	27.2999 TOTAL		0

27.3 For each mutual fund listed in the table above, complete the following schedule:

1	2	3	4
		Amount of Mutual Fund's	
Name of Mutual Fund	Name of Significant Holding Of the Mutual Fund	Book/Adjusted Carrying Value	
(from above table)	Of the Mutual Fund	Attributable to the Holding	Date of Valuation

28. Provide the following information for all short-term and long-term bonds and all preferred stocks. Do not substitute amortized value or statement value for fair value.

		1 Statement (Admitted) Value	2 Fair Value	3 Excess of Statement over Fair Value (-) or Fair Value over Statement (+)
28.1	Bonds	0		0
28.2	Preferred stocks	0		0
28.3	Totals	0	0	0

28.4 Describe the sources or methods utilized in determining the fair values:

OTHER

UTHER

30.1 Amount of payments to trade associations, service organizations and statistical or rating bureaus, if any?
 30.2 List the name of the organization and the amount paid if any such payment represented 25% or more of the total payments to trade associations, service organizations and statistical or rating bureaus during the period covered by this statement.

1	2
Name	Amount Paid

 31.1
 Amount of payments for legal expenses, if any?
 .45,336

 31.2
 List the name of the firm and the amount paid if any such payment represented 25% or more of the total payments for legal expenses during

the period covered by this statement.

1		2 Amount Paid
	Name	
Skadden, Arps, Sla	te, Meagher & Flom LLP	45.336
1		
skauuen, Arps, sta	Le, meagner & FIOIR LLP	

32.1 Amount of payments for expenditures in connection with matters before legislative bodies, officers or departments of government, if any?....\$

32.2 List the name of the firm and the amount paid if any such payment represented 25% or more of the total payment expenditures in connection with matters before legislative bodies, officers or departments of government during the period covered by this statement.

Amount Paid
-

(continued) PART 2 - PROPERTY & CASUALTY INTERROGATORIES Yes [] No [X] 1.1 Does the reporting entity have any direct Medicare Supplement Insurance in force?..... 1.2 If yes, indicate premium earned on U.S. business only.... \$-----....0 1.3 What portion of Item (1.2) is not reported on the Medicare Supplement Insurance Experience Exhibit? \$..... 1.31 Reason for excluding 1.4 Indicate amount of earned premium attributable to Canadian and/or Other Alien not included in Item (1.2) above. \$.. 0 1.5 Indicate total incurred claims on all Medicare Supplement insurance. \$.... 1.6 Individual policies: Most current three years: 0 1.61 Total premium earned \$ 1.62 Total incurred claims \$..... 00 1.63 Number of covered lives All years prior to most current three years: 1.64 Total premium earned .0 \$ 1.65 Total incurred claims \$.....0 0 1.66 Number of covered lives 1.7 Group policies: Most current three years: 0 1.71 Total premium earned \$ 1.72 Total incurred claims .0 \$ 0 1.73 Number of covered lives All years prior to most current three years: 1.74 Total premium earned \$......0 1.75 Total incurred claims \$ 0 1.76 Number of covered lives 0 2. Health Test: 2 Prior Year 1 Current Year 0 2.1 Premium Numerator \$ 2.2 Premium Denominator \$ 2.3 Premium Ratio (2.1/2.2) 2.4 Reserve Numerator 2.5 Reserve Denominator 0.000 2.6 Reserve Ratio (2.4/2.5)

3.1	Does the reporting entity issue both participating and non-participating policies?		 Yes	[] N	0 [X]
3.2	If yes, state the amount of calendar year premiums written on:						
		3.21 Participating policies					
		3.22 Non-participating policies.	\$ 				
4.	For Mutual reporting entities and Reciprocal Exchanges only:						
4.1	Does the reporting entity issue assessable policies?		 Yes	[] N	0 []
4.2	Does the reporting entity issue non-assessable policies?		 Yes	Î.	1 N	0 [1
4.3	If assessable policies are issued, what is the extent of the contingent liability of	he policyholders?	 				%
4.4	Total amount of assessments paid or ordered to be paid during the year on dep						
5.	For Reciprocal Exchanges Only:						
5.1	Does the exchange appoint local agents?		 Yes	[] N	0 []
5.2	If yes, is the commission paid:						
		5.21 Out of Attorney's-in-fact compensation	Yes []	No	[]]	NAEI	1
		5.22 As a direct expense of the exchange	Yes []	No	ΪÌ,	NATI	i
5.3	What expenses of the Exchange are not paid out of the compensation of the Att						
5.4 5.5	Has any Attorney-in-fact compensation, contingent on fulfillment of certain cond If yes, give full information	itions, been deferred?	 Yes	[] N	0 []

GENERAL INTERROGATORIES PART 2 - PROPERTY & CASUALTY INTERROGATORIES

6.1	What provision has this reporting entity made to protect itself from an excessive loss in the event of a catastrophe under a workers' compensation contract issued without limit of loss:	
6.2	WA Describe the method used to estimate this reporting entity's probable maximum insurance loss, and identify the type of insured exposures comprising that probable maximum loss, the locations of concentrations of those exposures and the external resources (such as consulting firms or computer software models), if any, used in the estimation process:	
	Atrium assumes only Mortgage Guarantee Insurance. The majority of reserves recorded are represented by the Contingency Reserve which is calculated at 50% of earned premiums. The remaing reserves are for potential future losses and are estimated using actuarial assumptions.	
6.3	What provision has this reporting entity made (such as a catastrophic reinsurance program) to protect itself from an excessive loss arising from the types and concentrations of insured exposures comprising its probable maximum property insurance loss?	
6.4	Does the reporting entity carry catastrophe reinsurance protection for at least one reinstatement, in an amount sufficient to cover its estimated probable maximum loss attributable to a single loss event or occurrence?	Yes [] No [X]
6.5	If no, describe any arrangements or machanisms employed by the reporting entity to supplement its catastrophe reinsurance program or to hedge its exposure to unreinsured catastrophic loss.	
7.1	Has the reporting entity reinsured any risk with any other entity under a quota share reinsurance contract that includes a provision that would limit the reinsurer's losses below the stated quota share percentage (e.g., a deductible, a loss ratio corridor, a loss cap, an aggregate limit or any similar provisions)?	Yes [] No [X]
7.2 7.3	If yes, indicate the number of reinsurance contracts containing such provisions	
8.1	provision(s)? Has this reporting entity reinsured any risk with any other entity and agreed to release such entity from liability, in whole or in part, from any loss that may occur on the risk, or portion thereof, reinsured?	Yes [] No [] Yes [X] No []
8.2	If yes, give full information Atrium is a reinsurer of a portion of the ultimate net losses on mortgage insurance policies underwritten by four third party ceding companies	
9.1	Has the reporting entity ceded any risk under any reinsurance contract (or under multiple contracts with the same reinsurer or its affiliates) for which during the period covered by the statement: (i) it recorded a positive or negative underwriting result greater than 5% of prior year- end surplus as regards policyholders or it reported calendar year written premium ceded or year-end loss and loss expense reserves ceded greater than 5% of prior year-end surplus as regards policyholders (ii) it accounted for that contract as reinsurance and not as a deposit; and (iii) the contract(s) contain one or more of the following features or other features that would have similar results:	
	 (a) A contract term longer than two years and the contract is noncancellable by the reporting entity during the contract term; (b) A limited or conditional cancellation provision under which cancellation triggers an obligation by the reporting entity, or an affiliate of the reporting entity, or enter into a new reinsurance contract with the reinsurer, or an affiliate of the reinsurer; (c) Aggregate stop loss reinsurance coverage; (d) A unilateral right by either party (or both parties) to commute the reinsurance contract, whether conditional or not, except for such provisions which are only triggered by a decline in the credit status of the other party; (e) A provision permitting reporting of losses, or payment of losses, less frequently than on a quarterly basis (unless there is no activity during the period); or (f) Payment schedule, accumulating retentions from multiple years or any features inherently designed to delay timing of the 	
92	reimbursement to the ceding entity. Has the reporting entity during the period covered by the statement ceded any risk under any reinsurance contract (or under multiple contracts with the same reinsurer or its affiliates), for which, during the period covered by the statement, it recorded a positive or negative underwriting result greater than 5% of prior year-end surplus as regards policyholders or it reported calendar year written premium ceded or year-end loss and loss expense reserves ceded greater than 5% of prior year-end surplus as regards policyholders, excluding cessions to approved pooling agreements or to captive insurance companies that are directly or indirectly controlling, controlled by, or under common control with (i) one or more unaffiliated policyholders of the reporting entity, or (ii) an association of which one or more unaffiliated policyholders of the reporting entity is a member, where:	Yes [] No [X]
	(a) The written premium ceded to the reinsurer by the reporting entity or its affiliates represents fifty percent (50%) or more of the entire direct and assumed premium written by the reinsurer based on its most recently available financial statement; or (b) Twenty-five percent (25%) or more of the written premium ceded to the reinsurer has been retroceded back to the reporting entity or	
93	It's affiliates in a separate reinsurance contract	Yes [] No [X]
	 (a) The aggregate financial statement impact gross of all such ceded reinsurance contracts on the balance sheet and statement of income; (b) A summary of the reinsurance contract terms and indicate whether it applies to the contracts meeting the criteria in 9.1 or 9.2; and (c) A brief discussion of management's principle objectives in entering into the reinsurance contract including the economic purpose to 	
9.4	be achieved. Except for transactions meeting the requirements of paragraph 30 of SSAP No. 62, Property and Casualty Reinsurance, has the reporting entity ceded any risk under any reinsurance contract (or multiple contracts with the same reinsurer or its affiliates) during the period covered by the financial statement, and either:	
	(a) Accounted for that contract as reinsurance (either prospective or retroactive) under statutory accounting principles ("SAP") and as a deposit under generally accepted accounting principles ("GAAP"); or	
9.5	(b) Accounted for that contract as reinsurance under GAAP and as a deposit under SAP? If yes to 9.4, explain in the Reinsurance Summary Supplemental Filing for General Interrogatory 9 (Section D) why the contract(s) is treated differently for GAAP and SAP.	Yes [] No [X]
9.6	The reporting entity is exempt from the Reinsurance Attestation Supplement under one or more of the following criteria:	
	(a) The entity does not utilize reinsurance; or, (b) The entity only engages in a 100% quota share contract with an affiliate and the affiliated or lead company has filed an attestation	Yes [] No []
	supplement; or	Yes [] No []
	(c) The entity has no external cessions and only participates in an intercompany pool and the affiliated or lead company has filed an attestation supplement.	Yes [] No []
10.	If the reporting entity has assumed risks from another entity, there should be charged on account of such reinsurances a reserve equal to that which the original entity would have been required to charge had it retained the risks. Has this been done?	Yes [X] No [] N/A []

GENERAL INTERROGATORIES PART 2 - PROPERTY & CASUALTY INTERROGATORIES

	Has the reporting entity guaranteed policies issued by any other entity and now in force:		Yes	; [] M	lo [X
2.1	If the reporting entity recorded accrued retrospective premiums on insurance contracts on Line 13.3 of the asset schedule, Page 2, state the amount of corresponding liabilities recorded for: 12.11 Unpaid losses	\$						
	12.12 Unpaid underwriting expenses (including loss adjustment expenses)	\$						
.2	Of the amount on Line 13.3, Page 2, state the amount that is secured by letters of credit, collateral and other funds?	\$						
	If the reporting entity underwrites commercial insurance risks, such as workers' compensation, are premium notes or promissory notes accepted from its insureds covering unpaid premiums and/or unpaid losses?		Yes	[]	NO	L.	N/	i D
.4	If yes, provide the range of interest rates charged under such notes during the period covered by this statement: 12.41 From.							
_	12.42 To							
	Are letters of credit or collateral and other funds received from insureds being utilized by the reporting entity to secure premium notes or promissory notes taken by the reporting entity, or to secure any of the reporting entity's reported direct unpaid loss reserves, including unpaid losses under loss educitble features of commercial policies?		Yes	; []	lo (X
.6	If yes, state the amount thereof at December 31 of the current year:							
	12.61 Letters of Credit							
	12.62 Collateral and other funds	\$						
1	Largest net aggregate amount insured in any one risk (excluding workers' compensation):	\$			71	12 7	58	44
	Does any reinsurance contract considered in the calculation of this amount include an aggregate limit of recovery without also including a reinstalement provision?	ı.						
3	State the number of reinsurance contracts (excluding individual facultative risk certificates, but including facultative programs, automatic facilities or facultative obligatory contracts) considered in the calculation of the amount.							(
.1	Is the company a cedant in a multiple cedant reinsurance contract?		Voc	· r		1,	lo [Y
2	If yes, please describe the method of allocating and recording reinsurance among the cedants:		163	, I				. ^
.3	If the answer to 14.1 is yes, are the methods described in item 14.2 entirely contained in the respective multiple cedant reinsurance contracts?		Yes	; []	lo [
.4	If the answer to 14.3 is no, are all the methods described in 14.2 entirely contained in written agreements?		Yes	. r		1.	οſ	
5	If answer to 14.4 is no, please explain:		165	' '		1,		
1	Has the reporting entity guaranteed any financed premium accounts?		Yes	· r		1 1	lo [v
2	If yes, give full information		165				ν ι	. ^
1	Does the reporting entity write any warranty business?		Ye	sí	1	1 N	οſ	Х
·			10	- L		,	- L	~

	1 Direct Losses Incurred	2 Direct Losses Unpaid	3 Direct Written Premium	4 Direct Premium Unearned	5 Direct Premium Earned
16.11 Home\$		\$	\$	\$	\$
16.12 Products \$		\$	\$	\$	\$
16.13 Automobile \$		\$	\$	\$	\$
16.14 Other* \$		\$	\$	\$	\$

* Disclose type of coverage:

GENERAL INTERROGATORIES PART 2 - PROPERTY & CASUALTY INTERROGATORIES

 17.1
 Does the reporting entity include amounts recoverable on unauthorized reinsurance in Schedule F – Part 3 that it excludes from Schedule F –
 Yes [] No [X]

 Part 5.
 Incurred but not reported losses on contracts not in force prior to July 1, 1984, and not subsequently renewed are exempt from inclusion in Schedule F – Part 5. Provide the following information for this exemption:
 17.11
 Gross amount of unauthorized reinsurance in Schedule F – Part 3
 \$

 17.11
 Gross amount of unauthorized reinsurance in Schedule F – Part 3
 \$
 \$

 17.12
 Unfunded portion of Interrogatory 17.11
 \$
 \$

 17.13
 Paid losses and loss adjustment expenses portion of Interrogatory 17.11
 \$
 \$

 17.14
 Case reserves portion of Interrogatory 17.11
 \$
 \$

 17.15
 Incurred but not reported portion of Interrogatory 17.11
 \$
 \$

 17.16
 Unearned premium portion of Interrogatory 17.11
 \$
 \$

 17.16
 Unearned premium portion of Interrogatory 17.11
 \$
 \$

 17.17
 Contingent commission portion of Interrogatory 17.11
 \$
 \$

 17.17
 Contingent commission portion of Interrogatory 17.11
 \$
 \$

 17.17
 Contingent commission portion of Interrogatory 17.11
 \$
 \$

17.18	Gross amount of unauthorized reinsurance in Schedule F – Part 3 excluded from Schedule F – Part 5 $$	\$
17.19	Unfunded portion of Interrogatory 17.18	\$
17.20	Paid losses and loss adjustment expenses portion of Interrogatory 17.18	\$
17.21	Case reserves portion of Interrogatory 17.18	\$
17.22	Incurred but not reported portion of Interrogatory 17.18	\$
17.23	Unearned premium portion of Interrogatory 17.18	\$
17.24	Contingent commission portion of Interrogatory 17.18	\$

FIVE-YEAR HISTORICAL DATA

					. 170	
	Show amounts in who	1 2008	2 2007	3	4	5 2004
	Gross Premiums Written	2008	2007	2006	2005	2004
	(Page 8, Part 1B, Cols. 1, 2 & 3)					
1.	Liability lines (Lines 11.1, 11.2, 16, 17.1, 17.2, 18.1, 18.2, 19.1, 19.2 & 19.3, 19.4)		0			0
2.	Property lines (Lines 1, 2, 9, 12, 21 & 26)	0	0	0	0	0
3.	Property and liability combined lines (Lines 3, 4, 5, 8, 22 & 27)		0	0		0
4.	All other lines (Lines 6, 10, 13, 14, 15, 23, 24, 28, 29, 30 & 34)	0	0	0	0	0
5.	Nonproportional reinsurance lines (Lines 31, 32 &	37,918,283	32,444,098	26 102 057	41,901,990	45 022 644
6	33) Total (Line 35)	37,918,283	32,444,098	36,103,057	41,901,990	45,022,644
	Net Premiums Written (Page 8, Part 1B, Col. 6)					43,022,044
	Liability lines (Lines 11.1, 11.2, 16, 17.1, 17.2, 18.1,	0			0	0
8	18.2, 19.1, 19.2 & 19.3, 19.4) Property lines (Lines 1, 2, 9, 12, 21 & 26)		0		0	0
9.	Property and liability combined lines	0			0	
10.	(Lines 3, 4, 5, 8, 22 & 27) All other lines					
11	(Lines 6, 10, 13, 14, 15, 23, 24, 28, 29, 30 & 34) Nonproportional reinsurance lines	0	0	0	0	0
	(Lines 31, 32 & 33)	37,918,283	32,444,098	36,103,057	41,901,990	45,022,644
12.	Total (Line 35)					
	Statement of Income (Page 4)	(47, 656, 794)	40,440,000		00.050.005	
	Net underwriting gain (loss) (Line 8)					
	Net investment gain (loss) (Line 11)					2,530,613
	Total other income (Line 15) Dividends to policyholders (Line 17)	0			0	0
	Federal and foreign income taxes incurred					
	(Line 19)	(1,697,405)	8,711,359	15,069,941	13,639,069	13,001,847
18.	Net income (Line 20)	(10,099,043)	17,868,621			
	Balance Sheet Lines (Pages 2 and 3)					
19.	Total admitted assets excluding protected cell business (Page 2, Line 24, Col. 3)					
20.	Premiums and considerations (Page 2, Col. 3)					
	20.1 In course of collection (Line 13.1)					
	20.2 Deferred and not yet due (Line 13.2)		0	0	0	0
21	20.3 Accrued retrospective premiums (Line 13.3) Total liabilities excluding protected cell	0		U		0
21.						
22.	Losses (Page 3, Line 1)					
	Loss adjustment expenses (Page 3, Line 3)		0	0	0	0
	Unearned premiums (Page 3, Line 9)					
	Capital paid up (Page 3, Lines 28 & 29)					
	Surplus as regards policyholders (Page 3, Line 35) Cash Flow (Page 5)					64 , 687 , 682
27.	Net cash from operations (Line 11)				0	0
28	Risk-Based Capital Analysis Total adjusted capital			95,243,500	85,606,401	.64,687,682
	Authorized control level risk-based capital		10,421,068		4,783,530	
	Percentage Distribution of Cash, Cash			,,		, ,
	Equivalents and Invested Assets (Page 2, Col. 3)(Item divided by Page 2, Line 10, Col. 3) × 100.0					
	Bonds (Line 1)			0.0	0.0	
	·····gugo ······ ···· ····· (_····· ······ ······					
33. 34	Real estate (Lines 4.1, 4.2 & 4.3)			0.0		
54.	(Line 5)					
35.	Contract loans (Line 6)			0.0		
36.	Other invested assets (Line 7)			0.0	0.0	
37.	. ,	0.0		0.0	0.0	0.0
	Aggregate write-ins for invested assets (Line 9)	0.0	0.0	0.0	0.0	0.0
39.	Cash, cash equivalents and invested assets (Line 10)	100.0	100.0	100.0	100.0	100.0
	Investments in Parent, Subsidiaries and Affiliates					
40. 41.	Affiliated bonds, (Sch. D, Summary, Line 25, Col. 1) . Affiliated preferred stocks	0	0	0	0	0
	(Sch. D, Summary, Line 39, Col. 1)	0	0	0	0	0
	Affiliated common stocks (Sch. D, Summary, Line 53, Col. 1)	0	0	0	o	0
43.	Affiliated short-term investments (subtotals included in Schedule DA Verification, Col. 5, Line 10)		0			0
44.	Affiliated mortgage loans on real estate		0	0	0	0
45.			0	0	0	0
	Total of above Lines 40 to 45	0	0	0	0	0
47.	Percentage of investments in parent, subsidiaries and affiliates to surplus as regards policyholders					
	(Line 46 above divided by Page 3, Col. 1, Line 35 x					
	100.0)	0.0	0.0	0.0	0.0	0.0

FIVE-YEAR HISTORICAL DATA

			ontinued)			
		1 2008	2 2007	3 2006	4 2005	5 2004
	Capital and Surplus Accounts (Page 4)					
48.	Net unrealized capital gains (losses) (Line 24)	0		0		0
49. 50	Dividends to stockholders (Line 35) Change in surplus as regards policyholders for the					0
	year (Line 38)	(22,845,374)	(12,890,303)			1,686,049
	Gross Losses Paid (Page 9, Part 2, Cols. 1 & 2)					
51.	Liability lines (Lines 11.1, 11.2, 16, 17.1, 17.2, 18.1, 18.2, 19.1, 19.2 & 19.3, 19.4)	0		0	0	0
	Property lines (Lines 1, 2, 9, 12, 21 & 26)	0	0	0	0	0
53.	Property and liability combined lines (Lines 3, 4, 5, 8, 22 & 27)	0	0	0	0	0
54.	All other lines (Lines 6, 10, 13, 14, 15, 23, 24, 28, 29, 30 & 34)	0	0	0	0	0
55.	Nonproportional reinsurance lines (Lines 31, 32 & 33)	0	0	0	0	0
56.	Total (Line 35)	0	0	0	0	0
	Net Losses Paid (Page 9, Part 2, Col. 4)					
57.	Liability lines (Lines 11.1, 11.2, 16, 17.1, 17.2, 18.1, 18.2, 19.1, 19.2 & 19.3, 19.4)	0	0	0	0	0
	Property lines (Lines 1, 2, 9, 12, 21 & 26)		0	0	0	0
59.	Property and liability combined lines (Lines 3, 4, 5, 8, 22 & 27)	0		0	0	0
60.	All other lines (Lines 6, 10, 13, 14, 15, 23, 24, 28, 29, 30 & 34)				0	0
61.	Nonproportional reinsurance lines (Lines 31, 32 & 33)	0	0	0	0	0
62.	Total (Line 35)	0	0	0	0	0
	Operating Percentages (Page 4) (Item divided by Page 4, Line 1) x 100.0					
63.	Premiums earned (Line 1)	100.0				
64.	Losses incurred (Line 2)					
65.	Loss expenses incurred (Line 3)					
66. 67	Other underwriting expenses incurred (Line 4) Net underwriting gain (loss) (Line 8)	(47 1)				
07.	The underwhing gain (1633) (Line 6)	(11.1)				
	Other Percentages					
68.	Other underwriting expenses to net premiums written (Page 4, Lines 4 + 5 - 15 divided by Page 8, Part 1B, Col. 6, Line 35 x 100.0)		12.2			
69.	Losses and loss expenses incurred to premiums earned (Page 4, Lines 2 + 3 divided by		······································			
	Page 4, Line 1 x 100.0)	134.6	47.5	4.8	11.2	10.3
70.	Net premiums written to policyholders' surplus (Page 8, Part 1B, Col. 6, Line 35 divided by Page 3, Line 35, Col. 1 x 100.0)	63.7	39.4	37.9	48.9	
	One Year Loss Development (000 omitted)					
71.	Development in estimated losses and loss expenses incurred prior to current year					
	expenses incurred prior to current year (Schedule P, Part 2 - Summary, Line 12, Col. 11) Percent of development of losses and loss expenses	(32,280)	(16,863)	(15, 121)	(10,416)	(5,778)
	expenses incurred prior to current year (Schedule P, Part 2 - Summary, Line 12, Col. 11)	(32,280)	(16,863)(17.7)	(15, 121)	(10,416)	(5,778) (9.2)
72.	expenses incurred prior to current year (Schedule P, Part 2 - Summary, Line 12, Col. 11) Percent of development of losses and loss expenses incurred to policyholders' surplus of prior year end (Line 71 above divided by Page 4,		(10,000)			
72.	expenses incurred prior to current year (Schedule P, Part 2 - Summary, Line 12, Col. 11) Percent of development of losses and loss expenses incurred to policyholders' surplus of prior year end (Line 71 above divided by Page 4, Line 21, Col. 1 x 100.0) Two Year Loss Development (000 omitted) Development in estimated losses and loss expenses		(10,000)			
72.	expenses incurred prior to current year (Schedule P, Part 2 - Summary, Line 12, Col. 11) Percent of development of losses and loss expenses incurred to policyholders' surplus of prior year end (Line 71 above divided by Page 4, Line 21, Col. 1 x 100.0) Two Year Loss Development (000 omitted) Development in estimated losses and loss expenses incurred 2 years before the current year and prior year (Schedule P, Part 2 - Summary, Line 12, Col.	(39.2)	(17.7)	(17.7)		(9.2)
72. 73.	expenses incurred prior to current year (Schedule P, Part 2 - Summary, Line 12, Col. 11) Percent of development of losses and loss expenses incurred to policyholders' surplus of prior year end (Line 71 above divided by Page 4, Line 21, Col. 1 × 100.0) Two Year Loss Development (000 omitted) Development in estimated losses and loss expenses incurred 2 years before the current year and prior year (Schedule P, Part 2 - Summary, Line 12, Col. 12)		(10,000)			
72. 73.	expenses incurred prior to current year (Schedule P, Part 2 - Summary, Line 12, Col. 11) Percent of development of losses and loss expenses incurred to policyholders' surplus of prior year end (Line 71 above divided by Page 4, Line 21, Col. 1 x 100.0) Two Year Loss Development (000 omitted) Development in estimated losses and loss expenses incurred 2 years before the current year and prior year (Schedule P, Part 2 - Summary, Line 12, Col.	(39.2)	(17.7)	(17.7)		(9.2)

10362200843000000

ANNUAL STATEMENT FOR THE YEAR 2008 OF THE Atrium Insurance Corporation

EXHIBIT OF PREMIUMS AND LOSSES (Statutory Page 14)

	NAIC Group Code 0000		NESS IN THE STA	TE OF		D 200020 (01a)		URING THE YEAR	2008		NAIC	Company Code 1	10362
		Gross Premiums, In	cluding Policy and	3	4	5	6	7	8	q	10	11	12
		Membership Fee Premiums and Premi		3	4	5	0		8 Direct Defense	Direct Defense	Direct Defense	11	12
		Tak		Dividends Paid	Direct	Direct Losses			and Cost	and Cost	and Cost		'
		1	2	or Credited to	Unearned	Paid			Containment	Containment	Containment	Commissions	Taxes.
		Direct Premiums			Premium	(deducting	Direct Losses	Direct Losses	Expense	Expense	Expense	and Brokerage	Licenses and
	Line of Business	Written	Earned	Direct Business	Reserves	salvage)	Incurred	Unpaid	Paid	Incurred	Unpaid	Expenses	Fees
1	Fire	· · · · · ·	Edition	Birotr Buoinoue	110001100	darrago)	mounou	onpaid	. dia	lindundu	Chipana	Expense	
2.1	Allied lines										1		[
2.2	Multiple peril crop								1	T	I		(
2.3	Federal flood										[[
3.	Farmowners multiple peril							[[
4.	Homeowners multiple peril												
5.1	Commercial multiple peril (non-liability portion)												1
5.2	Commercial multiple peril (liability portion)												
6.	Mortgage guaranty												ļ!
8.	Ocean marine												ļ!
9.	Inland marine										.		ļ
10.	Financial guaranty												ļ
11.	Medical malpractice												
12.	Earthquake												······/
13.	Group accident and health (b)												······/
14.	Credit A & H (group and individual)												//
15.1	Collectively renewable A & H (b)												ļ
15.2	Non-cancelable A & H (b)		••••••			/		•••••					•••••••·······························
15.3	Guaranteed renewable A & H (b)		••••••										······/
15.4	Non-renewable for stated reasons only (b)										+		+/
15.5	Other accident only Medicare Title XVIII exempt from state taxes or fees												+/
15.6 15.7	All other A & H (b)		••••••										······/
15.7	Federal employees health benefits program premium (b)		••••••										······
16.	Workers' compensation		••••••					••••••					······
17.1	Other liability		••••••										
17.3	Excess workers' compensation		••••••										
18.	Products liability										1		
19.1	Private passenger auto no-fault (personal injury protection)							1	1	1	1		[
19.2	Other private passenger auto liability										1		[
19.3	Commercial auto no-fault (personal injury protection)										1		[
19.4	Other commercial auto liability										[· · · · · · · · · · · · · · · · · · ·
21.1	Private passenger auto physical damage										[l
21.2	Commercial auto physical damage												
22.	Aircraft (all perils)												
23.	Fidelity												
24.	Surety												ļ
26.	Burglary and theft										.		ļ!
27.	Boiler and machinery										.		ļ!
28.	Credit										 		ļ!
30.	Warranty								+	.	 		<u>ا</u> /
34.	Aggregate write-ins for other lines of business	0	0	0	0	0	0	0	0	0	0	0	
35.	TOTALS (a)	0	0	0	0	0	0	0	0	0	0	0	0
I	DETAILS OF WRITE-INS												1
													h
3402.									+	+	<u>+</u>		ł/
			-					-	-	-		-	
	Summary of remaining write-ins for Line 34 from overflow page	0	0	0	0	0	0	0	0		0	0	
3499	Totals (Lines 3401 through 3403 plus 3498) (Line 34 above)	0	0	0	0	0	0	0	0	0	0	0	0

...... and number of persons insured under indemnity only products

CFPB-PHH-00096381

CONFIDENTIAL PHH BOGANSKY CFPB 003209

ANNUAL STATEMENT FOR THE YEAR 2008 OF THE Atrium Insurance Corporation

SCHEDULE F - PART 1

					Assumed Re		ecember 31, Curre	ent Year (000 Omi	tted)					
1	2	3	4	5		Reinsurance On		9	10	11	12	13	14	15
Federal ID Number	NAIC Company Code	Name of Reinsured	Domiciliary Jurisdiction	Assumed Premium	6 Paid Losses and Loss Adjustment Expenses	7 Known Case Losses and LAE	8 Cols. 6 +7	Contingent Commissions Payable	Assumed Premiums Receivable	Unearned Premium	Funds Held By or Deposited With Reinsured Companies	Letters of Credit Posted	Amount of Assets Pledged or Compensating Balances to Secure Letters of Credit	Amount of Assets Pledged or Collateral Held in Trust
42-0885398		United Guaranty Residential Insurance Genworth Mortgage Insurance Corporation CMG Mortgage Insurance Company Radian Guaranty Inc	NC				0							
31-0985858		Genworth Wortgage Insurance Corporation	NC				0							
36-3105660 23-2018130		LONG MORTGAGE Insurance company	PA							b 14				
	0thor S	naffil Insurers - Reins Col 8 < 100,000	г л				0							
		r U.S. Unaffiliated Insurers		37.918			V		12.423	579				
		sociations - Reins Col 8 < 100,000					0							
		sociations - Reins Col 8 < 100,000					0							
0999998 -	Other Non-U.S	S. Insurers - Reins Col 8 < 100,000	_				0							
			+											
			1											
99999999 .	otals			37,918	1				12,423	579				1

CONFIDENTIAL PHH BOGANSKY CFPB 003210

CFPB-PHH-00096382

Schedule F - Part 2 NONE Schedule F - Part 3 NONE Schedule F - Part 4 NONE Schedule F - Part 5

NONE

Schedule F - Part 6

Schedule F - Part 7

Schedule F - Part 8

Schedule H - Part 1

Schedule H - Part 2

Schedule H - Part 3

Schedule H - Part 4

CONFIDENTIAL PHH BOGANSKY CFPB 003211 CFPB-PHH-00096383



SCHEDULE P - ANALYSIS OF LOSSES AND LOSS EXPENSES SCHEDULE P - PART 1 - SUMMARY

					(9	000 Omitted)					
	Pro	emiums Earn	ed			Los	and Loss E	pense Paym	ents			12
Years in	1	2	3			Defense		Adjusting		10	11	
Which				Loss Pa		Containmer	t Payments	Payn				Number of
Premiums				4	5	6	7	8	9	Salvage	Total Net	Claims
Were Earned and Losses	Disc et and			Disc et au d		Discontinued		Discontinued		and	Paid (Cols.	Reported -
Were Incurred	Direct and Assumed	Ceded	Net (Cols. 1 - 2)	Direct and Assumed	Ceded	Direct and Assumed	Ceded	Direct and Assumed	Ceded	Subrogation Received	4 - 5 + 6 - 7 + 8 - 9)	Direct and Assumed
				Assumeu	Ceded	Assumed	Cedeu		Cedeu	Received	7 + 8 - 9)	
1. Prior	XXX	XXX	XXX	0	0	0	0	0	0	0	0	XXX
2. 1999		0		0	0	0	0	0	0	0	0	XXX
3. 2000		0		0	0	0	0	0	0	0	0	XXX
4. 2001	45,675	0		0	0	0	0	0	0	0	0	XXX
5. 2002		0		0	0	0	0	0	0	0	0	XXX
6. 2003		0		0	0	0	0	0	0	0	0	XXX
7. 2004		0		0	0	0	0	0	0	0	0	XXX
8. 2005		0		0	0	0	0	0	0	0	0	XXX
9. 2006		0		0	0	0	0	0	0	0	0	XXX
10. 2007		0		0	0	0	0	0	0	0	0	ХХХ
11. 2008	37,926	0	37,926	0	0	0	0	0	0	0	0	ХХХ
12. Totals	ххх	ххх	ххх	0	0	0	0	0	0	0	0	ххх

									Adjusting	and Other	23	24	25
		Losses	Unpaid		Defens	e and Cost (Containment	Unpaid	Unp			-	
	Case		Bulk +		Case		Bulk +		21	22		Total	Number of
	13 Direct and	14	15 Direct and	16	17 Direct and	18	19 Direct and	20	Direct and		Salvage and Subrog- ation	Net Losses and Expenses	Claims Outstand- ing - Direct and
	Assumed	Ceded	Assumed	Ceded	Assumed	Ceded	Assumed	Ceded	Assumed	Ceded	Anticipated		Assumed
1	0	0	0	0	0	0	0	0	0	0	0	0	
2.	0	0	0	0	0	0	0	0	0	0	0	0	XXX
3.	0	0	0	0	0	0	0	0	0	0	0	0	XXX
4.	0	0	0	0	0	0	0	0	0	0	0	0	ххх
5.	0	0	0	0	0	0	0	0	0	0	0	0	
6	0	0	0	0	0	0	0	0	0	0	0	0	XXX
7	0	0	0	0	0	0	0	0	0	0	0	0	XXX
8	0	0	0	0	0	0	0	0	0	0	0	0	XXX
9.	0	0	0	0	0	0	0	0	0	0	0	0	XXX
10.	0	0	0	0	0	0	0	0	0	0	0	0	XXX
11.	0	0	83,325	0	0	0	0	0	0	0	0	83,325	XXX
12. Totals	0	0	83,325	0	0	0	0	0	0	0	0	83,325	xxx

	Losses and	Total Loss Expense	s Incurred		.oss Expense F ed/Premiums E		Nontabula	r Discount	34 Inter-	Net Balance S After D	
	26	27	28	29	30	31	32	33	Company Pooling	35	36 Loss
	Direct and Assumed	Ceded	Net	Direct and Assumed	Ceded	Net	Loss	Loss Expense	Participation	Losses Unpaid	Expenses Unpaid
1	XXX			XXX				0			
2	0	0	0	0.0		0.0	0	0		0	0
3.	0	0	0	0.0	0.0	0.0	0	0		0	0
4	0	0	0	0.0	0.0	0.0	0	0		0	0
5.	0	0	0		0.0		0	0		0	0
6.	0	0	0	0.0	0.0	0.0	0	0		0	0
7	0	0	0	0.0	0.0	0.0	0	0		0	0
8	0	0	0	0.0		0.0	0	0		0	0
9	0	0	0	0.0	0.0	0.0	0	0		0	0
10	0	0	0	0.0	0.0	0.0	0	0		0	0
11.	83,325	0	83,325	219.7	0.0	219.7	0	0		83,325	0
12. Totals	ХХХ	ххх	ххх	ххх	ххх	ххх	0	0	ххх	83,325	0

Note: Parts 2 and 4 are gross of all discounting, including tabular discounting. Part 1 is gross of only nontabular discounting, which is reported in Columns 32 and 33 of Part 1. The tabular discount, if any, is reported in the Notes to Financial Statements which will reconcile Part 1 with Parts 2 and 4.

ANNUAL STATE MENT FOR FBEOGRA 2000 OF THE Atria @ @surafice Corporation 14 Page 47 of 196

		INC	JRRED NET	LOSSES AND	DEFENSE A	(\$000 OM		EXPENSES	REPORTED	AT YEAR EN	D	DEVELC	PMENT
Years in W Losses W Incurred	lere	1 1999	2 2000	3 2001	4 2002	5 2003	6 2004	7 2005	8 2006	9 2007	10 2008	11 One Year	12 Two Year
1 Pri	ior	1,276	1,276	1,276	1,276							0	0
2. 199	99	2,459	2,459	2,459	2,459				0		0	0	0
3. 200	00	ххх	3,412	3,412	3,412			0			0	0	
4. 200	01	ххх	xxx	4,655	4,655		0		0	0		0	
5. 200	02	xxx	xxx	xxx	4,940		0		0	0		0	0
6. 200	03	ххх	xxx	xxx	ххх	5,778	0		0	0		0	0
7. 200	04	XXX	XXX	XXX		XXX	10,416		0		0	0	
8. 200	05	ххх	xxx	xxx	ххх	ххх	ххх	15, 121	0			0	
9. 200	06	xxx	xxx	xxx	xxx	xxx	ххх	xxx	16.863	0	0	0	(16,863
10. 200	07	xxx	xxx	xxx	xxx	xxx	XXX	XXX	XXX	32,280	0	(32,280)	xxx
11. 200	08	ххх	XXX	XXX	XXX	XXX	XXX	XXX	XXX	XXX	83,325	XXX	XXX
											12. Totals	(32,280)	(16,863)

SCHEDULE P - PART 2 - SUMMARY

SCHEDULE P - PART 3 - SUMMARY

		CUMULATI	VE PAID NE	T LOSSES AN	D DEFENSE	AND COST C		NTEXPENSE	S REPORTE	D AT YEAR E	ND (\$000	11	12 Number of
Losse	in Which s Were urred	1	2 2000	3 2001	4	5	6	7	8 2006	9 2007	10 2008	Number of Claims Closed With Loss Payment	Claims Closed Without Loss Payment
1	Prior	.000	0			0			0		0	xxx	xxx
2.	1999		0	0					0	0	0	XXX	xxx
3.	2000	xxx	0		0		0	0	0		0	xxx	xxx
4	2001	ххх	xxx		0		0		0	0	0	xxx	xxx
5.	2002	xxx	xxx	xxx	0	0	0	0	0		0	xxx	xxx
6	2003			xxx		0	0	0	0	0	0		
7.	2004	xxx	xxx	xxx	XXX	xxx	0	0	0	0	0	xxx	xxx
8.	2005	xxx	xxx	xxx	XXX	xxx	xxx		0		0	xxx	XXX
9.	2006	xxx	xxx	XXX	xxx	XXX	xxx	XXX	0		0	xxx	XXX
10	2007	XXX	xxx	ххх	xxx	xxx	xxx	XXX	xxx	0		xxx	XXX
11.	2008	xxx	xxx	xxx	xxx	xxx	xxx	xxx	xxx	xxx	0	xxx	xxx

SCHEDULE P - PART 4 - SUMMARY

Losses Were Incurred	1 1999	2 2000	3 2001	4 2002	5 2003	6 2004	7 2005	8 2006	9 2007	10 2008
1. Prior	1,276	1,276	1,276	1,276		0				0
2. 1999	2,459	2,459	2,459	2,459			0		0	0
3. 2000		3,412	3,412	3,412		0				
4. 2001	xxx	xxx	4,655	4,655			0		0	0
5. 2002	xxx	XXX	xxx	4,940					0	0
6. 2003			XXX	XXX			0		0	0
7. 2004	xxx	xxx	xxx	xxx	xxx	10,416				0
8 2005	XXX	XXX	XXX	xxx	XXX					0
9. 2006	xxx			0						
10 2007	xxx	32,280	0							
11. 2008	xxx	83,325								

Schedule P - Part 1A - Home/Farm

NONE

Schedule P - Part 1B - Private Passenger

Schedule P - Part 1C - Comm Auto/Truck

Schedule P - Part 1D - Workers' Comp

Schedule P - Part 1E - Comm Multi Peril

Schedule P - Part 1F - Medical Mal Occur NONE

Schedule P - Part 1F - Medical Mal Claim

Schedule P - Part 1G - Special Liability

Schedule P - Part 1H - Other Liab Occur NONE

Schedule P - Part 1H - Other Liab Claims

Schedule P - Part 1I - Special Property

33, 34, 35, 36, 37, 38, 39, 40, 41, 42, 43

CONFIDENTIAL PHH BOGANSKY CFPB 003215 CFPB-PHH-00096387 Schedule P - Part 1J - Auto Physical

NONE

Schedule P - Part 1K - Fidelity/Surety

NONE

Schedule P - Part 1L - Other

Schedule P - Part 1M - International NONE

Schedule P - Part 1N - Reinsurance A

Schedule P - Part 10 - Reinsurance B

SCHEDULE P - PART 1P - REINSURANCE - NONPROPORTIONAL ASSUMED FINANCIAL LINES

						(\$000 Omitted	ŋ					
Years in	Pi	remiums Earne	ed			Los	ss and Loss Ex	pense Payme	nts			12
Which	1	2	3			Defense		Adjusting	and Other	10	11	
Premiums				Loss Pa	yments	Containmer	t Payments	Payn	nents			
Were				4	5	6	7	8	9		Total	Number of
Earned										Salvage	Net Paid	Claims
and Losses										and	(Cols. 4 - 5	Reported -
Were	Direct and		Net	Direct and		Direct and		Direct and		Subrogation	+6-7	Direct and
Incurred	Assumed	Ceded	(Cols. 1 - 2)	Assumed	Ceded	Assumed	Ceded	Assumed	Ceded	Received	+ 8 - 9)	Assumed
1. Prior			XXX	0	0	0	0	0	0	0	0	XXX
2. 1999		0	24,541	0	0	0	0	0	0	0	0	XXX
3. 2000		0		0	0	0	0	0	0	0	0	XXX
4. 2001		0		0	0	0	0	0	0	0	0	ХХХ
5. 2002		0		0	0	0	0	0	0	0	0	
6. 2003		0		0	0	0	0	0	0	0	0	XXX
7. 2004		0		0	0	0	0	0	0	0	0	XXX
8. 2005		0		0	0	0	0	0	0	0	0	XXX
9. 2006		0		0	0	0	0	0	0	0	0	XXX
10. 2007		0		0	0	0	0	0	0	0	0	XXX
11. 2008	37,926	0	37,926	0	0	0	0	0	0	0	0	XXX
12. Totals	ххх	XXX	XXX	0	0	0	0	0	0	0	0	XXX

		Losses	Unpaid		Defen	se and Cost C	Containment U	Inpaid	Adjusting Unr		23	24	25
	Case	Basis	Bulk +	IBNR	Case	Basis	Bulk +	IBNR	21	22]	1	Number of
	13	14	15	16	17	18	19	20			Salvage and	Total Net Losses and	Claims Outstand- ing - Direct
	Direct and Assumed	Ceded	Direct and Assumed	Ceded	Direct and Assumed	Ceded	Direct and Assumed	Ceded	Direct and Assumed	Ceded	Subrogation Anticipated	Expenses Unpaid	and Assumed
1.	0	0	0	0	0	0	0	0	0	0	0	0	
2.	0	0	0	0	0	0	0	0	0	0	0	0	ххх
3.	0	0	0	0	0	0	0	0	0	0	0	0	XXX
4.	0	0	0	0	0	0	0	0	0	0	0	0	XXX
5.	0	0	0	0	0	0	0	0	0	0	0	0	
6.	0	0	0	0	0	0	0	0	0	0	0	0	XXX
7.	0	0	0	0	0	0	0	0	0	0	0	0	XXX
8.	0	0	0	0	0	0	0	0	0	0	0	0	XXX
9.	0	0	0	0	0	0	0	0	0	0	0	0	XXX
10.	0	0	0	0	0	0	0	0	0	0	0	0	XXX
11.	0	0	83,325	0	0	0	0	0	0	0	0	83,325	XXX
12.	0	0	83,325	0	0	0	0	0	0	0	0	83,325	ХХХ

		Total			Loss Expense P			D : 4	34	Net Balar	
		d Loss Expense			ed/Premiums Ea		Nontabula		Inter-	Reserves Af	
	26	27	28	29	30	31	32	33	Company	35	36
									Pooling		Loss
	Direct and			Direct and				Loss	Participation	Losses	Expenses
	Assumed	Ceded	Net	Assumed	Ceded	Net	Loss	Expense	Percentage	Unpaid	Unpaid
1.	XXX	ХХХ	XXX	ххх	XXX	XXX	0	0	XXX	0	0
2.	0	0	0			0.0	0	0	0.0	0	0
З.	0	0	0			0.0	0	0		0	0
4.	0	0	0	0.0			0	0		0	0
5.	0	0	0	0.0		0.0	0	0	0.0	0	0
6.	0	0	0		0.0	0.0	0	0		0	0
7.	0	0	0			0.0	0	0		0	0
8.	0	0	0			0.0	0	0	0.0	0	0
9.	0	0	0		0.0	0.0	0	0		0	0
10.	0	0	0			0.0	0	0	0.0	0	0
11.	83,325	0	83,325	219.7	0.0	219.7	0	0	0.0	83,325	0
12.	XXX	xxx	XXX	XXX	XXX	xxx	0	0	XXX	83,325	0

Schedule P - Part 1R - Prod Liab Occur NONE

Schedule P - Part 1R - Prod Liab Claims

Schedule P - Part 1S-Fin./Mtg. Guaranty

Schedule P - Part 1T - Warranty

Schedule P - Part 2A

Schedule P - Part 2B

Schedule P - Part 2C

Schedule P - Part 2D

Schedule P - Part 2E

Schedule P - Part 2F - Medical Mal Occur NONE

Schedule P - Part 2F - Medical Mal Claim

CONFIDENTIAL PHH BOGANSKY CFPB 003218 CFPB-PHH-00096390 Schedule P - Part 2G

NONE

Schedule P - Part 2H - Other Liab Occur NONE

Schedule P - Part 2H - Other Liab Claim

Schedule P - Part 2I

Schedule P - Part 2J

INOINE

Schedule P - Part 2K

Schedule P - Part 2L

Schedule P - Part 2M

ANNUAL STATE MENT FOR FBECKEAR 2003 OF THE Atra On Osuranice Corporation 14 Page 53 of 196

SCHEDULE P - PART 2N - REINSURANCE Nonproportional Assumed Property

	INCURRED N	IET LOSSES	AND DEFEN	SE AND CO	ST CONTAINN	MENT EXPEN	ISES REPOR	TED AT YEAR	R END (\$000	OMITTED)	DEVELO	PMENT
ears in Which Losses Were Incurred	1	2 2000	3 2001	4 2002	5 2003	6 2004	7 2005	8 2006	9 2007	10 2008	11 One Year	12 Two Year
incurred	1999	2000	2001	2002	2003	2004	2005	2006	2007	2008	Une year	TWO Year
1 Prior		0		0	0		0			0	0	
2. 1999	0		.0		0	R.	0		0	0		
3. 2000	xxx	0					0			0		
4. 2001	xxx	xxx		0							0	
5. 2002	xxx	xxx	xxx	0	0	0	0			0	0	
6. 2003	xxx	xxx	xxx					0		0		
7. 2004	xxx	xxx	xxx	xxx	xxx						0	
8. 2005	xxx	xxx	xxx	xxx	xxx	xxx				0	0	
9. 2006	xxx	xxx	xxx	xxx	xxx	xxx	xxx	0		0		0
10. 2007	xxx	xxx	xxx	xxx	xxx	xxx	xxx	xxx				ххх
11. 2008	ххх	xxx	xxx	xxx	xxx	xxx	xxx	xxx	xxx	0	xxx	xxx
									1	12. Totals	0	0

SCHEDULE P - PART 20 - REINSURANCE

					Tompro	portiona	I ASSU	meu Lia	Dinty				
1.	Prior	0		0	0	0							
2	1999	0	0		0	0	0	0	0		0		
3.	2000	XXX	0	0	N	0		0	0	0	0	0	
4.	2001	xxx	XXX	0	0			o	0			0	
5	2002	xxx	xxx	XXX	0	0					0		
6	2003	xxx	XXX	xxx	xxx	0	0		0				
7	2004	xxx	xxx	xxx	xxx	ххх	0	0	0			0	
8	2005	XXX	XXX	xxx			xxx	0	0		0	0	
9.	2006	XXX	XXX	xxx			XXX	XXX	0		0	0	
10.	2007	xxx	xxx	xxx	xxx	xxx	xxx	xxx	XXX	0	0	0	XXX
11.	2008	ххх	XXX	xxx	xxx	xxx	xxx	xxx	xxx	xxx	0	ххх	XXX
										12.	Totals	0	(

SCHEDULE P - PART 2P - REINSURANCE Nonproportional Assumed Financial Lines

	1	E											
1	Prior	1,276	1,276	1,276	.1.276			0	0	0			
2.	1999	2,459	2,459	2,459	.2,459		0	0	0	0			
3.	2000	xxx			.3,412	0	0	0	0	0			
4	2001	XXX	xxx	4,655	4,655		0		0	0			0
5.	2002	XXX	xxx	xxx	.4,940		0		0	0			
6	2003	XXX		xxx			0		0	0			0
7.	2004	xxx	xxx	xxx	xxx	xxx	10,416		0	0			0
8.	2005	XXX	xxx	XXX	xxx	xxx	xxx		0	0			0
9	2006	XXX	xxx	xxx	XXX	xxx	xxx	xxx	16,863	0		0	(16,863
10	2007	XXX	xxx	xxx	XXX	xxx	XXX	xxx	XXX			(32,280)	XXX
11.	2008	ххх	ххх	ххх	ххх	XXX	ххх	XXX	xxx	xxx	83,325	ххх	XXX
											2. Totals	(32,280)	(16,863

Schedule P - Part 2R - Prod Liab Occur

NONE

Schedule P - Part 2R - Prod Liab Claims

Schedule P - Part 2S

NONE

Schedule P - Part 2T

NONE

Schedule P - Part 3A

Schedule P - Part 3B

Schedule P - Part 3C

Schedule P - Part 3D

Schedule P - Part 3E

Schedule P - Part 3F - Medical Mal Occur NONE

Schedule P - Part 3F - Medical Mal Claim

Schedule P - Part 3G

NONE

Schedule P - Part 3H - Other Liab Occur NONE

Schedule P - Part 3H - Other Liab Claims

Schedule P - Part 3I

Schedule P - Part 3J

Schedule P - Part 3K

NONE

Schedule P - Part 3L

Schedule P - Part 3M

Schedule P - Part 3N

Schedule P - Part 30

Schedule P - Part 3P

Schedule P - Part 3R - Prod Liab Occur

NONE

Schedule P - Part 3R - Prod Liab Claims

Schedule P - Part 3S

Schedule P - Part 3T

NONE

Schedule P - Part 4A

Schedule P - Part 4B

NONE

Schedule P - Part 4C

Schedule P - Part 4D

Schedule P - Part 4E

Schedule P - Part 4F - Medical Mal Occur NONE

Schedule P - Part 4F - Medical Mal Claim

Schedule P - Part 4G

NONE

Schedule P - Part 4H - Other Liab Occur NONE

Schedule P - Part 4H - Other Liab Claims

Schedule P - Part 4I - Special Property

Schedule P - Part 4J

NONE

Schedule P - Part 4K

Schedule P - Part 4L

Schedule P - Part 4M

CONFIDENTIAL PHH BOGANSKY CFPB 003224 CFPB-PHH-00096396

ANNUAL STATEMENT FOR FBEOGRAR 2000 OF THE Atram @surance Corporation 14 Page 58 of 196

SCHEDULE P - PART 4N - REINSURANCE Nonproportional Assumed Property

	BULK AND IBI	VR RESERVES	ON NET LOSS	ES AND DEFEN	SE AND COST	CONTAINMENT	EXPENSES RE	PORTED AT 1	'EAR END (\$000	OMITTED)
rears in Which Losses Were	1	2	3	4	5	6	7	8	9	10
Incurred	1999	2000	2001	2002	2003	2004	2005	2006	2007	2008
1. Prior		0					0	0	0	
2. 1999			0				0	0	0	
3. 2000	XXX	0	0		/ I N	0	0	0	0	(
4. 2001								0	0	
5. 2002							0	0	0	
6 2003	XXX		XXX					0		
7. 2004	xxx	XXX	xxx	XXX	xxx	0	0	0	0	
8 2005	xxx	xxx	xxx	XXX	xxx	xxx	0	0		
9. 2006	xxx	xxx	xxx	xxx	xxx		xxx	0	0	
9. 2007	xxx	ххх	xxx	xxx	xxx		xxx	xxx		
11. 2008	XXX	XXX	XXX	XXX	xxx	xxx	XXX	xxx	XXX	

SCHEDULE P - PART 40 - REINSURANCE

	-			Nor	proportio	nai Assun	ied Llabi	ity		1	
13	Prior			0	0						
2	1999			0	0	0	0			0	0
3.	2000	xxx			Nſ					0	0
4	2001	xxx	XXX			/					0
5.	2002			xxx			0				0
6.	2003	xxx	xxx	xxx	xxx	0	0	0			0
7.	2004	xxx	ххх	xxx	xxx	xxx					0
8	2005	xxx	ххх	xxx	xxx	xxx	xxx			0	0
9	2006	xxx	xxx	xxx	xxx	xxx	xxx	ххх			0
9	2007	xxx	xxx	xxx	xxx	xxx	xxx	ххх	xxx	0	0
11.	2008	ххх	ххх	ххх	xxx	xxx	ххх	ххх	xxx	хжх	0

SCHEDULE P - PART 4P - REINSURANCE Nonproportional Assumed Financial Lines

				Nonproj	Jontional	Assumed	manual	LINGS			
1.	Prior	1,276	1,276	1,276	1,276					0	
2	1999	2,459	2,459	2,459	2,459	0					0
3.	2000	xxx	3,412	3,412	3,412				0	0	0
4	2001	XXX	ххх	4,655	4,655						0
5	2002	XXX	XXX		4,940				0	0	0
6.	2003	xxx	ххх	xxx	xxx					0	
7.	2004	xxx	ххх	xxx	xxx	xxx	10,416				0
8	2005	xxx	XXX	xxx	xxx	xxx	XXX			0	0
9	2006	xxx	XXX	xxx	xxx	xxx			16,853	0	0
9	2007	xxx		XXX	xxx	XXX		xxx	xxx	32,280	0
11.	2008	xxx	ххх	xxx	xxx	xxx	xxx	xxx	xxx	хжх	83,325

Schedule P - Part 4R - Prod Liab Occur

NONE

Schedule P - Part 4R - Prod Liab Claims NONE

Schedule P - Part 4S

NONE

Schedule P - Part 4T

NONE

Schedule P - Part 5A- SN1 NONE

Schedule P - Part 5A- SN2 NONE

Schedule P - Part 5A- SN3 NONE

Schedule P - Part 5B- SN1 NONE

Schedule P - Part 5B- SN2 NONE

Schedule P - Part 5B- SN3 NONE

Schedule P - Part 5C- SN1 NONE

Schedule P - Part 5C- SN2

NONE

Schedule P - Part 5C- SN3

Schedule P - Part 5D- SN1

Schedule P - Part 5D- SN2

Schedule P - Part 5D- SN3

Schedule P - Part 5E- SN1

Schedule P - Part 5E- SN2

Schedule P - Part 5E- SN3

Schedule P - Part 5F- SN1A

Schedule P - Part 5F- SN2A

Schedule P - Part 5F- SN3A

CONFIDENTIAL PHH BOGANSKY CFPB 003227 CFPB-PHH-00096399 Schedule P - Part 5F- SN1B

NONE

Schedule P - Part 5F- SN2B

Schedule P - Part 5F- SN3B

Schedule P - Part 5H- SN1A

Schedule P - Part 5H- SN2A

Schedule P - Part 5H- SN3A

Schedule P - Part 5H- SN1B

Schedule P - Part 5H- SN2B

Schedule P - Part 5H- SN3B

Schedule P - Part 5R- SN1A

Schedule P - Part 5R- SN2A

CONFIDENTIAL PHH BOGANSKY CFPB 003228 CFPB-PHH-00096400 Schedule P - Part 5R- SN3A

NONE

Schedule P - Part 5R- SN1B

Schedule P - Part 5R- SN2B

Schedule P - Part 5R- SN3B

Schedule P - Part 5T- SN1

Schedule P - Part 5T- SN2

Schedule P - Part 5T- SN3

Schedule P - Part 6C - SN1

Schedule P - Part 6C - SN2

Schedule P - Part 6D - SN1

Schedule P - Part 6D - SN2

CONFIDENTIAL PHH BOGANSKY CFPB 003229 CFPB-PHH-00096401 Schedule P - Part 6E - SN1 NONE Schedule P - Part 6E - SN2 NONE Schedule P - Part 6H - SN1A NONE Schedule P - Part 6H - SN2A NONE Schedule P - Part 6H - SN1B NONE Schedule P - Part 6H - SN2B NONE Schedule P - Part 6H - SN2B NONE

Schedule P - Part 6M - SN2

Schedule P - Part 6N - SN1

Schedule P - Part 6N - SN2

Schedule P - Part 60 - SN1

Schedule P - Part 60 - SN2

NONE

Schedule P - Part 6R - SN1A

Schedule P - Part 6R - SN2A

Schedule P - Part 6R - SN1B

Schedule P - Part 6R - SN2B

Schedule P - Part 7A - Section 1

Schedule P - Part 7A - Section 2

Schedule P - Part 7A - Section 3 **NONE**

Schedule P - Part 7A - Section 4

Schedule P - Part 7A - Section 5

SCHEDULE P - PART 7B - REINSURANCE LOSS SENSITIVE CONTRACTS (\$000 OMITTED)

			SECTION	1	4	5	6
	Schedule P - Part 1	Total Net Losses and Expenses Unpaid	Net Losses and Expenses Unpaid on Loss Sensitive Contracts	Loss Sensitive as Percentage of Total	Total Net Premiums Written	Net Premiums Written on Loss Sensitive Contacts	Loss Sensitive as Percentage of Total
1.	Homeowners/Farmowners	0		.0.0		in a second second	
2	Private Passenger Auto Liability/Medical	0		0.0		100000-0000000000000000000000000000000	0.0
3	Commercial Auto/Truck Liability/Medical	0		0.0	0		0.0
4	Workers' Compensation			0.0	0		
5	Commercial Multiple Peril			0.0			.0.0
6.	Medical Malpractice - Occurrence			0.0	0		.0.0
7.	Medical Malpractice - Claims-Made	0		0.0			0.0
8	Special Liability			0.0	0	122221 (11222) (1222)	0.0
9	Other Liability - Occurrence			.0.0			0.0
10	Other Liability - Claims-Made	0		.0.0		No er mane and contractores	.0.0
11.	Special Property	0		0.0			.0.0
12	Auto Physical Damage			.0.0		Same mount to some	0.0
13	Fidelity/Surety			0.0			0.0
14	Other	0		0.0	0		
15.	International	0		0.0	.0		0.0
16.	Reinsurance - Nonproportional Assumed Property	0		0.0	0		0.0
17.	Reinsurance - Nonproportional Assumed Liability			.0.0			.0.0
18.	Reinsurance - Nonproportional Assumed Financial Lines	83,325		0.0	37,918		0.0
19	Products Liability - Occurrence			0.0	0		0.0
20.	Products Liability - Claims-Made	0		0.0	0		0.0
21.	Financial Guaranty/Mortgage Guaranty			0.0	0		.0.0
22.	Warranty	0		0.0	0		0.0
23.	Totals	83.325	0	0.0	37,918	0	0.0

1		NCURRED LO	SSES AND DEF	FENSE AND CO	SECTION 2	NT EXPENSES	REPORTED AT	YEAR END (\$0	00 OMITTED)	
Years in Mhich Policies Were Issued	1	2 2000	3 2001	4	5	6 2004	7 2005	8 2006	9 2007	10 2008
1. Prior		.0	0			0	.0	0	0	
2. 1999	0	.0	0		— • • •			0	0	
3. 2000	XXX		0						0	
4. 2001	XXX	XXX	0			0		0	0	
5. 2002	XXX	XXX	XXX	0						
6. 2003	xxx	XXX	xxx	xxx		0				
7. 2004	xxx	XXX	xxx	xxx	xxx		.0	0	0	
8. 2005	XXX	ххх	XXX	xxx	xxx	xxx		0	0	
9. 2006	xxx	XXX	XXX	xxx	XXX	XXX	XXX			
10. 2007										
11. 2008	XXX	XXX	xxx	xxx	xxx	xxx	xxx	xxx	XXX	

SECTION 3	5
BULK AND INCURRED BUT NOT REPORTED RESERVES FOR LOSSES AND DEFENSE AND COST CONTAINMENT EXPENSES AT YEAR END (\$000	Ĺ

		OMITED)											
Years in Which Policies Were Issued		1 1999	2 2000	3 2001	NI/		6	7 2005	8 2006	9 2007	10 2008		
100	Prior	0	0	0		JIN	0	0	0	0	2000		
2	1999		0		0		0	0	0	Ő			
3.	2000	XXX		0			0			0			
4	2001	xxx	XXX	0					0				
5.	2002	XXX	XXX	XXX			0			0			
6	2003	XXX		XXX		D	0	0	0	0			
7.	2004	XXX	XXX	XXX	XXX	XXX				0			
8	2005	XXX		XXX	XXX	XXX	xxx	0					
9.	2006	xxx	XXX	xxx	XXX	xxx	XXX	xxx		0			
10.	2007	XXX		XXX	XXX	XXX			xxx	0			
11.	2008	XXX	XXX	xxx	XXX	xxx	xxx	XXX	XXX	XXX			

Г

ANNUAL STATEMENT FOR FBEOGAR 2000 OF THE Atrito @suranice Corporation 14 Page 66 of 196

SCHEDULE P - PART 7B - REINSURANCE LOSS SENSITIVE CONTRACTS (continued)

		NET EARNED PREMIUMS REPORTED AT YEAR END (\$000 OMITTED)												
Years in Which Policie	1	2	3		5	6	7	8	9	10				
Were Issued		2000	2001	20	100	2004	2005	2006	2007	2008				
1. Prior.		.0	0				.0	0	0					
2. 1999		0	0			.0								
3. 2000	XXX	.0	.0					0	0					
4. 2001	XXX	XXX	.0	0										
5. 2002	xxx	XXX	XXX	0					0					
6. 2003	XXX	XXX	xxx	XXX					0					
7. 2004	XXX	XXX	XXX	XXX	XXX				0					
8 2005	XXX	XXX	XXX	XXX	XXX	XXX		0	0					
9. 2006	XXX	XXX	XXX	XXX	XXX	XXX	XXX	0						
10. 2007	XXX	XXX	XXX	XXX	XXX	XXX	XXX	XXX						
11. 2008	XXX	XXX	XXX	XXX	XXX	XXX	XXX	XXX	XXX					

						SECTION 5					
		NE	T RESERVE FO	R PREMIUM A	DJUSTMENTS A	ND ACCRUED	RETROSPECTI	VE PREMIUMS.	AT YEAR END (\$000 OMITTE))
Years		1	2	3	4	5	6	7	8	9	10
Which Policies Were Issued		1999	2000	2001	Ro	0	2004	2005	2006	2007	2008
1. P	Prior		.0	0				.0	0		
2. 1	999		.0		0	0	.0				
3. 2	2000	XXX	.0	0						0	
4. 2	001	XXX	XXX	0	0					0	
5. 2	2002	xxx	XXX	xxx						0	
6. 2	2003	XXX	XXX	xxx	XXX						
7. 2	2004	XXX	XXX	xxx	XXX	XXX				0	
8. 2	2005	XXX	XXX	XXX	XXX	XXX	XXX			0	
9.2	2006	XXX	XXX	XXX	XXX	XXX	xxx	XXX	0	0	
10. 2	2007	XXX	XXX	XXX	XXX	XXX	XXX	xxx	xxx		
11. 2	2008	XXX	XXX	XXX	XXX	XXX	XXX	XXX	XXX	XXX	

				INCURRED A	DJUSTABLE CO	SECTION 6		EAR END (\$000	OMITTED		
Years in Which Policies Were Issued		1	2 2000	3 2001	N.J /		6	7 2005	8 2006	9 2007	10 2008
	Prior	1999	2000	2001			0	2005	2000	2007	2005
2	1999	0	0	0		/ I N	0	0	0	0	
3.	2000	XXX		0					0	0	
4.	2001	XXX	XXX	0	0	0				0	
5.	2002	XXX	XXX	XXX						0	
6.	2003	XXX	XXX	xxx	XXX				0	0	
7.	2004	XXX	XXX	xxx	XXX	xxx				0	
8.	2005	XXX	XXX	xxx	XXX	XXX	XXX				
9.	2006	XXX	XXX	XXX	XXX	XXX	XXX	XXX			
10	2007	XXX	XXX	XXX	XXX	xxx	xxx	XXX	XXX	0	
11.	2008	XXX	XXX	XXX	XXX	XXX	XXX	XXX	XXX	XXX	

			DECED		SECTION 7					
Years in Which Policies Were Issued	1	2	3 2001		5	6	7 2005	8 2006	9 2007	10 2008
1. Prior	0	2000	2001			0	2005	2000	2007	2005
2, 1999	0	0	0			0	0	0	0	
3 2000	XXX	0	6		0	0		0	0	
4. 2001	XXX	XXX						0	0	
5. 2002	XXX	XXX	XXX					0	0	
6. 2003	XXX	XXX	XXX	XXX				0	0	
7 2004	XXX	XXX	XXX	XXX	xxx	0	0	0	0	
8. 2005	XXX	XXX	XXX	XXX	XXX	XXX		0		
9. 2006	XXX	XXX	XXX	XXX	XXX	XXX	XXX			
10. 2007	XXX	XXX	XXX	XXX	XXX	xxx	XXX	XXX		
11. 2008	XXX	XXX	XXX	XXX	XXX	XXX	XXX	XXX	XXX	

CONFIDENTIAL PHH BOGANSKY CFPB 003233 CFPB-PHH-00096405

SCHEDULE P INTERROGATORIES

 The following questions relate to yet-to-be-issued Extended Reporting Endorsements (EREs) arising from Death, Disability, or Retirement (DDR) provisions in Medical Malpractice Claims Made insurance policies. EREs provided for reasons other than DDR are not to be included.

1.1 Does the company issue Medical Malpractice Claims Made insurance policies that provide tail (also known as an extended reporting endorsement, or "ERE") benefits in the event of Death, Disability, or Retirement (DDR) at a reduced charge or at no additional cost? Yes [] If the answer to question 1.1 is "no", leave the following questions blank. If the answer to question 1.1 is 'yes', please answer the following questions:	No [X]
1.2 What is the total amount of the reserve for that provision (DDR Reserve), as reported, explicitly or not, elsewhere in this statement (in dollars)?	
1.3 Does the company report any DDR reserve as Unearned Premium Reserve per SSAP #65? Yes []	No []
1.4 Does the company report any DDR reserve as loss or loss adjustment expense reserve? Yes []	No[]

- 1.5 If the company reports DDR reserve as Unearned Premium Reserve, does that amount match the figure on the Underwriting and Investment Exhibit, Part 1A Recapitulation of all Premiums (Page 7) Column 2, Lines 11.1 plus 11.2? Yes [] No []
- 1.6 If the company reports DDR reserve as loss or loss adjustment expense reserve, please complete the following table corresponding to where these reserves are reported in Schedule P:

		DDR Reserve Included in Schedule P, Part 1F, Medical Malpractice Column 24: Total Net Losses and Expenses Unpaid					
Ye	ars in Which Premiums Were Earned and	1	2				
	Losses Were Incurred	Section 1: Occurrence	Section 2: Claims-Made				
1.601	Prior						
1.602	1999						
1.603	2000						
1.604	2001						
1.605	2002						
1.606	2003						
1.607	2004						
1.608	2005						
1.609	2006						
1.610	2007						
1.611	2008						
1.612	Totals	0	0				

- 2. The definition of allocated loss adjustment expenses (ALAE) and, therefore, unallocated loss adjustment expenses (ULAE) was changed effective January 1, 1998. This change in definition applies to both paid and unpaid expenses. Are these expenses (now reported as "Defense and Cost Containment" and "Adjusting and Other") reported in compliance with these definitions in this statement? Yes [X] No []
- The Adjusting and Other expense payments and reserves should be allocated to the years in which the losses were incurred based on з the number of claims reported, closed and outstanding in those years. When allocating Adjusting and Other expense between companies in a group or a pool, the Adjusting and Other expense should be allocated in the same percentage used for the loss amounts companies in a group of a poor, the Augusting and Other expense should be antiocated in the same percentage used for the loss attroUnts and the claim counts. For reinsurers, Adjusting and Other expense assumed should be reported according to the reinsurance contract. For Adjusting and Other expense incurred by reinsurers, or in those situations where suitable claim count information is not available. Adjusting and Other expense should be allocated by a reasonable method determined by the company and described in Interrogatory 7, below. Are they so reported in this Statement? Answer: Yes [X] No [] Do any lines in Schedule P include reserves that are reported gross of any discount to present value of future payments, and that are reported net of such discounts on Page 10? 4 Yes [] No [X] If Yes, proper disclosure must be made in the Notes to Financial Statements, as specified in the Instructions. Also, the discounts must be reported in Schedule P - Part 1, Columns 32 and 33. Schedule P must be completed gross of non-tabular discounting. Work papers relating to discount calculations must be available for examination upon request Discounting is allowed only if expressly permitted by the state insurance department to which this Annual Statement is being filed. 5 What were the net premiums in force at the end of the year for: (in thousands of dollars) 5.1 Fidelity 5.2 Surety Claim count information is reported per claim or per claimant (Indicate which). 6 If not the same in all years, explain in Interrogatory 7 The information provided in Schedule P will be used by many persons to estimate the adequacy of the current loss and expense reserves, among other things. Are there any especially significant events, coverage, retention or accounting changes that have occurred that must be considered when making such analyses? 7.1 Yes [] No [X] 7.2 An extended statement may be attached.

SCHEDULE T - EXHIBIT OF PREMIUMS WRITTEN

	States, etc. 1. Alabama AL		1	Gross Premiu Policy and Men Less Return P Premiums on Tak	ms, Including nbership Fees remiums and Policies Not	y States and To 4 Dividends Paid	5	6	7	8 Finance and	9 Direct Premium Written for Federal
			Active Status	Direct Premiums Written	Direct Premiums Earned	or Credited to Policyholders on Direct Business	Direct Losses Paid (Deducting Salvage)	Direct Losses Incurred	Direct Losses Unpaid	Service Charges Not Included in Premiums	Purchasing Groups (Included in Col. 2)
			N	0	0	0		0	0	0	
2.	Alaska	AK.	N		0		0				
3	Arizona	AZ	N	0	0	0			0	0	
4.	Arkansas California	AR CA	N.N.N.	0	0	0	0	0	0	0	
6	Colorado	CO	N	0	0	0	0	0	0	0	
7.	Connecticut	CT	N	ŏ	0	0	0	0	0	0	
8	Delaware	DE	N	0	0	0	0	0	0	0	
9.	District of Columbia	DC	N	Ö	Õ	0	0	0			
10	Florida	FL	N	0	õ		0	0	0	0	
11.	Georgia	GA	N	0	0	0	0	0	0	0	
12	Hawaii	HI	N	0	Õ	0	0	Ő	0	Ő	
13.	Idaho	ID	N	0	Õ	0	0	0	0	0	
14.	Illinois	IL	N	0				0			
15	Indiana	IN	N	Õ	Ö			0	0	Õ	
16	lov/a	IA	N		0	0		0	0		
17.	Kansas	KS	N	0	0	0			0		
18	Kentucky	KY.	N	0	0	0	0	0	0	0	- 1910 CONTRACTOR
19.	Louisiana	LA	N		0	0	0				
20.	Maine	ME	N	0	0	0	0	0	0		
21.	Maryland	MD	N	0	0	0	0	0	0		
22.	Massachusetts	MA	N		0	0	0	0	0	0	
23	Michigan	MI	N	0	0	0	0	0	0		
24	Minnesota	MN	N	ρ	0	0	0	0	0		
25.	Mississippi	MS	N		0	0	0	0	0		
26	Missouri	MO	N	0	0				0		
27.	Montana	MT	N	0	0	0	0	0	0		
28.	Nebraska	NE	N		0	0	0		0	0	
29.	Nevada	NV	N		0	0		0	0		
30.	New Hampshire	NH	N	0	0	0		0		0	
31.	New Jersey	NJ	N	0	0		0	0		0	
32.	New Mexico	NM	N	0	0	0	0	0	0	0	
33. 34	New York North Carolina	NY NC	N	0	0	0	0	0	0	0	Sector Sector Sector
35			N		0		0	0	0	0	C
36	North Dakota Ohio	ND OH	N	0	0	0	0	0	0	0	
37	Oklahoma	OK	N	0	0	0	0	0	0	0	
38.	Oregon	OR	N.	0	0	0	0	0	0	0	
39	Pennsylvania	PA	N	0	0	0	0	0	0	0	
40	Rhode Island	RI	N	ŏ	Ű.	0	0	Ő	0	Ő	
41	South Carolina	SC	N	0	0	0	0	0	0	0	
42	South Dakota	SD	N	Ö	ŏ	ő	ő	ő	0	Ő	o de miller Miller Miller
43.	Tennessee	TN	N	Ő	0	0	0	0	0	0	
44	Texas	TX	N	0	õ	0				0	
45.	Utah	UT	N	Ű.							
46.	Vermont	VT	N	Õ	õ	0	Õ		0		
47.	Virginia	VA	N		0	0		0			
48	Washington	WA	N	0	0	0	0	0	0		
49.	West Virginia	WV.	N		0	0	0	0	0		
50.	Wisconsin	WI	N		0	0	0			0	
51.	Wyoming	WY.	N	0	0	0	0	0	0		
52.	American Samoa	AS	N		0	0	0	0	0		
53.	Guam	GU	N	0	0	0	0	0	0		-101123-1102-03.03
54.	Puerto Rico	PR	N	0	0	0	0	0	0	0	
55. 56.	U.S. Virgin Islands Northern Mariana	N	N	0	0	0	0	0		.0	
-	Islands	MP	N	0					0		
57.	Canada	CN	N		0						
58.	Aggregate other alien .	OT.	XXX	0	0						
59.	Totals DETAILS OF WRITE-I	NS	(a) 1	0	0	0	0	0	0	0	
5801.	DETAILS OF WRITES	140	XXX								
5802.			XXX						t	h	
5803.			XXX								
5898.	Summary of remaining write-ins for Line 58 fro				ana dia gina ana amin'ny fisiana					- decoration of the second	
5899.	overflow page Totals (Lines 5801 thro 5803 + 5898) (Line 58	ough	XXX XXX	0	0	0	0	0	0	0	

(a) Insert the number of L responses except for Canada and Other Alien.

Explanation of basis of allocation of premiums by states, etc.

Atrium Insurance Corporation is a primary mortgage reinsurer licensed in the State of New York and does not write direct insurance.

ANNUAL STATE DEN 7 FOR PRECYEOR 2008 OF JIME Atrian Qsuranice Got 0/8011/2014 Page 69 of 196

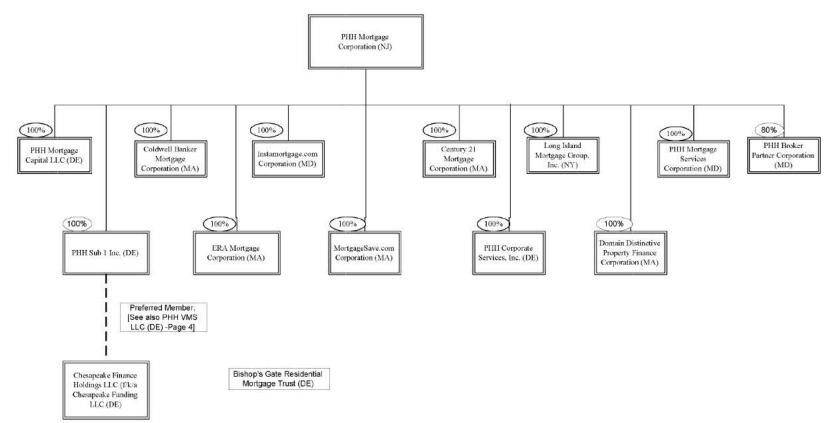
SCHEDULE T – PART 2 INTERSTATE COMPACT – EXHIBIT OF PREMIUMS WRITTEN Allocated by States and Territories

				Direct Bu	isiness Only		
		1 Life (Group and	2 Annuities (Group	3 Disability Income (Group and	4 Long-Term Care (Group and	5 Deposit-Type	6
States, Etc.		Individual)	and Individual)	Individual)	Individuali	Contracts	Totals
1. Alabama	AL						
2. Alaska	AK						
3. Arizona	AZ						
4. Arkansas	AR						
5. California	CA						
6 Coloredo	.CO						
7. Connecticut	CT						
8. Delaware	DE						
9. District of Columbia	DC	in the					
0 Florida	FL						
11. Georgia	GA						
12 Hawai	H						
13. Idaho	iD						
4 Illinois	IL.						
	IN			The second s			
15. Indiana							
16 lowe	IA						
17. Kansas	KS	1)					
18. Kentucky					········		
19. Louisiana	LA						
20. Maine	ME	10101-001000-001-000-00					
21 Maryland	MD						
22 Massachusetts	MA						
23 Michigan	M						
24. Minnescta	MN		ON				
25 Mississippi	MS				····		
25. Missouri	MO		NAMES OF TAXABLE PROPERTY AND A	12.1023.00210237.0444977	en soon weeks and weeks as a	CONTRACTOR OF CONTRACTOR	
	MT						
27. Montana		Li		······		······································	
28. Nebraska	NE						
29. Nevada	NV					****	
30. New Hampshire	NH	VII			······································		
31. New Jersey	NJ						
32. New Mexico	NM						
33. New York	NY.						
34. North Carolina	NC						
35. North Dakota	ND						
36 Ohio	OH						
37. Oklahoma	OK	1					
38 Oregon	OR						
39. Pennsylvania	PA	1		and the second second second			
40. Rhode Island	Ri						
41. South Carolina	SC						
41. South Carolina 42. South Daketa	SD						
43. Tennessee	TN						
44. Texas	TX						
45. Utah	UT						
46. Vermont	VT				-		
47. Virginia	VA						
48. Washington	WA						
49. West Virginia	WV						
50. Wisconsin							
51 Wyoming	wv						
52. American Samoa	AS						
53. Guam	GU						
54 Puerto Rico	PR	1	and Southern Terry	1. In			
	VI						
55. U.S. Virgin Islands	23 million (1997)						
56. Northern Mariana Islands	MP						
57 Canada	CN						
58. Aggregate Other Alien	OT						
59. Totals			0 0		0	0	

2014-CFPB-0002 Document 43-Q Filed 10/31/2014 Page 70 of 196

ANNUAL STATEMENT FOR THE YEAR 2008 OF THE Atrium Insurance Corporation

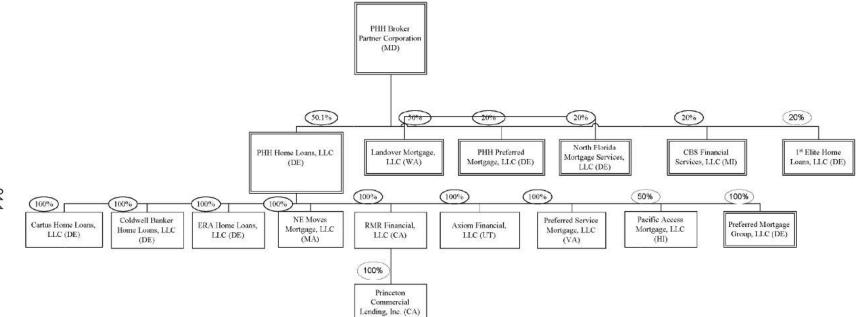
SCHEDULE Y - INFORMATION CONCERNING ACTIVITIES OF INSURER MEMBERS OF A HOLDING COMPANY GROUP PART 1 - ORGANIZATIONAL CHART



CONFIDENTIAL PHH BOGANSKY CFPB 003237

ANNUAL STATEMENT FOR THE YEAR 2008 OF THE Atrium Insurance Corporation

SCHEDULE Y - INFORMATION CONCERNING ACTIVITIES OF INSURER MEMBERS OF A HOLDING COMPANY GROUP



PART 1 - ORGANIZATIONAL CHART

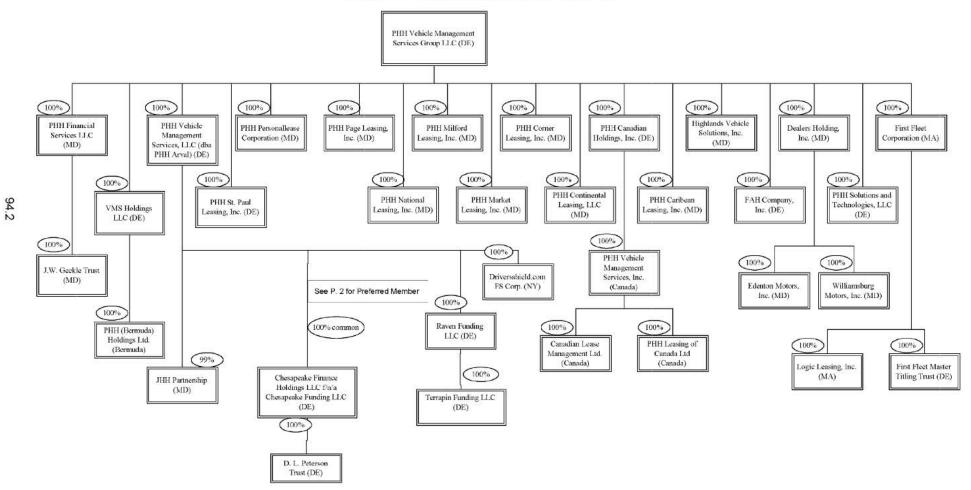
CONFIDENTIAL PHH BOGANSKY CFPB 003238

2014-CFPB-0002 Document 43-Q Filed 10/31/2014 Page 72 of 196

ANNUAL STATEMENT FOR THE YEAR 2008 OF THE Atrium Insurance Corporation

SCHEDULE Y - INFORMATION CONCERNING ACTIVITIES OF INSURER MEMBERS OF A HOLDING COMPANY GROUP





CONFIDENTIAL PHH BOGANSKY CFPB 003239

ANNUAL STATEMENT FOR THE YEAR 2008 OF THE Atrium Insurance Corporation

SCHEDULE Y PART 2 - SUMMARY OF INSURER'S TRANSACTIONS WITH ANY AFFILIATES

1	2	3	4	5	6	7 Income/	8	9	10	11	12	13
NAIC Company Code	Federal ID Number	Names of Insurers and Parent, Subsidiaries or Affiliates	Shareholder Dividends	Capital Contributions	Purchases, Sales or Exchanges of Loans, Securities, Real Estate, Mortgage Loans or Other Investments	(Disbursements) Incurred in Connection with Guarantees or Undertakings for the Benefit of any Affiliate(s)	Management Agreements and Service Contracts	Income/ (Disbursements) Incurred Under Reinsurance Agreements	*	Any Other Material Activity Not in the Ordinary Course of the Insurer's Business	Totals	Reinsurance Recoverable/ (Payable) on Losses and/or Reserve Credit Taken/(Liability)
					DNE							
				RI								
9999999 Cor	ntrol Totals		0	0	0	0	0	0	ХХХ	0	0	0

CONFIDENTIAL PHH BOGANSKY CFPB 003240

RESPONSES

_

SUPPLEMENTAL EXHIBITS AND SCHEDULES INTERROGATORIES

The following supplemental reports are required to be filed as part of your statement filing unless specifically waived by the domiciliary state. However, in the event that your domiciliary state waives the filing requirement, your response of WAIVED to the specific interrogatory will be accepted in lieu of filing a "NONE" report and a bar code will be printed below. If the supplement is required of your company but is not being filed for whatever reason enter SEE EXPLANATION and provide an explanation following the interrogatory questions.

MARCH FILING

1.	Will an actuarial opinion be filed by March 1?	YES
2.	Will the Supplemental Compensation Exhibit be filed with the state of domicile by March 1?	YES
3.	Will the confidential Risk-based Capital Report be filed with the NAIC by March 1?	YES
4.	Will the confidential Risk-based Capital Report be filed with the state of domicile, if required, by March 1?	YES
	APRIL FILING	
5.	Will the Insurance Expense Exhibit be filed with the state of domicile and the NAIC by April 1?	YES
6.	Will Management's Discussion and Analysis be filed by April 1?	YES
7.	Will the Supplemental Investment Risk Interrogatories be filed by April 1?	YES
	MAY FILING	
8.	Will this company be included in a combined annual statement which is filed with the NAIC by May 1?	WA I VED
	JUNE FILING	
9.		YES
	The following supplemental reports are required to be filed as part of your statement filing. However, in the event that your company does not transact the type of business for which the special report must be filed, your response of NO to the specific interrogatory will be accepted in lieu of filing a "NONE" report and a bar code will be printed below. If the supplement is required of your company but is not being filed for whatever reason enter SEE EXPLANATION and provide an explanation following the interrogatory questions.	
	MARCH FILING	
10.	Will Schedule SIS (Stockholder Information Supplement) be filed with the state of domicile by March 1?	NO
11.	Will the Financial Guaranty Insurance Exhibit be filed March 1?	N0
12.	Will the Medicare Supplement Insurance Experience Exhibit be filed with the state of domicile and the NAIC by March 1?	N0
13.	Will Supplement A to Schedule T (Medical Malpractice Supplement) be filed by March 1?	N0
14.	Will the Trusteed Surplus Statement be filed with the state of domicile and the NAIC by March 1?	N0
15.	Will the Premiums Attributed to Protected Cells Exhibit be filed by March 1?	N0
16.	Will the Reinsurance Summary Supplemental Filing for General Interrogatory 9 be filed with the state of domicile and the NAIC by March 1?	N0
17.	Will the Medicare Part D Coverage Supplement be filed with the state of domicile and the NAIC by March 1?	N0
18.	Will the confidential Actuarial Opinion Summary be filed with the state of domicile, if required by March 15 (or the date otherwise specified)?	YES
19.	Will the Reinsurance Attestation Supplement be filed with the state of domicile and the NAIC by March 1?	YES
20.	Will the Exceptions to the Reinsurance Attestation Supplement be filed with the state of domicile by March 1?	N0
	APRIL FILING	
21.	Will the Credit Insurance Experience Exhibit be filed with the state of domicile and the NAIC by April 1?	N0
22.	Will the Long-term Care Experience Reporting Forms be filed with the state of domicile and the NAIC by April 1?	N0
23.	Will the Accident and Health Policy Experience Exhibit be filed by April 1?	N0

Explanation

- 10.
- 11.
- 12.
- 13.

10362200820100000 8. *10362200842000000* 10 *10362200824000000* 11 *10362200836059000* 12 *10362200845500000* 13. *10362200849000000* 14. *10362200838500000* 15 *10362200840100000* 16 *10362200836500000* 17 *10362200840000000* 20 *10362200823059000* 21 *10362200833059000* 22 *10362200821000000* 23

96.1

Bar Code:

23.

22.

21.

14. 15. 16.

20.

20.

17.

OVERFLOW PAGE FOR WRITE-INS

	Gri Investmen		Admitted Assets as Reporter in the Annual Statement		
Investment Categories	1 Amount	2 Percentage	3 Amount	4 Percentage	
Bonds:	Amount	Percentage	Amount	Fercentage	
1.1 U.S. treasury securities		0.000		0.	
1.2 U.S. government agency obligations (excluding mortgage-backed securities):					
1.21 Issued by U.S. government agencies				0.	
1.22 Issued by U.S. government sponsored agencies				0.	
1.3 Foreign government (including Canada, excluding mortgaged-backed securities)				0.	
1.4 Securities issued by states, territories, and possessions and political subdivisions in the U.S.:					
1.41 States, territories and possessions general obligations 1.42 Political subdivisions of states, territories and possessions and				0.	
political subdivisions general obligations				0.	
1.43 Revenue and assessment obligations				0.	
1.44 Industrial development and similar obligations				0.	
1.5 Mortgage-backed securities (includes residential and commercial MBS):					
1.51 Pass-through securities:					
1.511 Issued or guaranteed by GNMA				0.	
1.512 Issued or guaranteed by FNMA and FHLMC				0.	
1.513 All other				0.	
1.52 CMOs and REMICs:					
1.521 Issued or guaranteed by GNMA, FNMA, FHLMC or VA 1.522 Issued by non-U.S. Government issuers and				0	
collateralized by mortgage-backed securities issued or		0.000			
guaranteed by agencies shown in Line 1.521				0.	
1.523 All other				0.	
Other debt and other fixed income securities (excluding short-term): 2.1 Unaffiliated domestic securities (includes credit tenant loans rated by the SVO)		0.000		0	
2.2 Unaffiliated foreign securities		0.000		0	
2.3 Affiliated securities		0.000			
Equity interests:		0.000		0.	
3.1 Investments in mutual funds		0.000		0	
3.2 Preferred stocks:					
3.21 Affiliated		.0.000		0	
3.22 Unaffiliated		0.000		0	
3.3 Publicly traded equity securities (excluding preferred stocks):		0.000			
3.31 Affiliated		.0.000		0	
3.32 Unaffiliated		0.000			
3.4 Other equity securities:					
3.41 Affiliated		.0.000		0	
3.42 Unaffiliated		0.000			
3.5 Other equity interests including tangible personal property under lease:					
3.51 Affiliated		.0.000		0	
3.52 Unaffiliated		0.000			
Mortgage loans:					
4.1 Construction and land development				0	
4.2 Agricultural		.0.000			
4.3 Single family residential properties				0	
4.4 Multifamily residential properties				0	
4.5 Commercial loans		0.000		0	
4.6 Mezzanine real estate loans		0.000			
Real estate investments:					
5.1 Property occupied by the company				0	
5.2 Property held for the production of income (including					
\$ of property acquired in satisfaction of debt)		0.000	0	0.	
5.3 Property held for sale (including \$ property			5	0	
acquired in satisfaction of debt)				0	
Contract loans		0.000	0		
Receivables for securities		0.000	0		
Cash, cash equivalents and short-term investments		0.000	235,822,398		
Other invested assets		0.000			
		0.000		0	

SUMMARY INVESTMENT SCHEDULE

SCHEDULE A - VERIFICATION BETWEEN YEARS Real Estate

1.	Book/adjusted carrying value, December 31 of prior year	0
2.	Cost of acquired:	
	2.1 Actual cost at time of acquisition (Part 2, Column 6)	
	2.2 Additional investment made after acquisition (Part 2, hume)	0
З.	Current year change in encumbrances:	
	3.1 Totals, Part 1, Column 130	
	3.2 Totals, Part 3, Column 110	0
4.	Total gain (loss) on disposals, Part 3, Column 18	0
5.	Deduct amounts received on disposals, Part 3, Column 15	0
6.	Total foreign exchange change in book/adjusted carrying value:	
	6.1 Totals, Part 1, Column 15	
	6.2 Totals, Part 3, Column 130	0
7.	Deduct current year's other than temporary impairment recognized:	
	7.1 Totals, Part 1, Column 120	
	7.2 Totals, Part 3, Column 100	0
8.	Deduct current year's depreciation:	
	8.1 Totals, Part 1, Column 110	
	8.2 Totals, Part 3, Column 90	0
9.	Book/adjusted carrying value at the end of current period (Lines 1+2+3+4-5+6-7-8)	0
1 0 .	Deduct total nonadmitted amounts	
11.	Statement value at end of current period (Line 9 minus Line 10)	0

SCHEDULE B - VERIFICATION BETWEEN YEARS

Mortgage Loans

	Book value/recorded investment excluding accrued interest, December 31 of prior year		0
2.	Cost of acquired:		
	2.1 Actual cost at time of acquisition (Part 2, Column 7)	0	
	2.2 Additional investment made after acquisition (Part 2, Column 8)	0	0
З.	Capitalized deferred interest and other:		
	3.1 Totals, Part 1, Column 12	0	
	3.1 Totals, Part 1, Column 12 3.2 Totals, Part 3, Column 11 Accrual of discount	0	0
4.	Accrual of discount		
5.	Unrealized valuation increase (decrease):		
	5.1 Totals, Part 1, Column 9	0	
	5.2 Totals, Part 3, Column 8.		
	Total gain (loss) on disposals, Part 3, Column 18		
	Deduct amounts received on disposals, Part 3, Column 15		
8.	Deduct amortization of premium and mortgage interest points and commitment fees.		
9.	Total foreign exchange change in book value/recorded investment excluding accrued interest:		
	9.1 Totals, Part 1, Column 13	0	
	9.2 Totals, Part 3, Column 13	0	0
10.	Deduct current year's other than temporary impairment recognized:		
	10.1 Totals, Part 1, Column 11	0	
	10.2 Totals, Part 3, Column 10	0	0
11.	Book value/recorded investment excluding accrued interest at end of current period (Lines 1+2+3+4+5+6-7-8+9-10)		0
12.	Total valuation allowance		
13.	Subtotal (Line 11 plus Line 12)		0
14.	Deduct total nonadmitted amounts		
15.	Statement value at end of current period (Line 13 minus Line 14)		0

SCHEDULE BA - VERIFICATION BETWEEN YEARS

Other Long-Term Invested Assets

1.	Book/adjusted carrying value, December 31 of prior year		0
2.	Cost of acquired:		
	2.1 Actual cost at time of acquisition (Part 2, Column 8)	0	
	2.2 Additional investment made after acquisition (Part 2, Column 9)	0	0
З.	Capitalized deferred interest and other:		
	3.1 Totals, Part 1, Column 16	0	
	3.2 Totals, Part 3, Column 12		0
4.	Accrual of discount		
5.	Unrealized valuation increase (decrease):		
	5.1 Totals, Part 1, Column 13	0	
	5.2 Totals, Part 3, Column 9	0	
6.	Total gain (loss) on disposals, Part 3, Column 19		0
7.	Deduct amounts received on disposals, Part 3, Column 16		0
8.	Deduct amortization of premium and depreciation		
9.	Total foreign exchange change in book/adjusted carrying value:		
	9.1 Totals, Part 1, Column 17	0	
	9.2 Totals, Part 3, Column 14		0
10.	Deduct current year's other than temporary impairment recognized:		
	10.1 Totals, Part 1, Column 15	0	
	10.2 Totals, Part 3, Column 11	0	0
11.	Book/adjusted carrying value at end of current period (Lines 1+2+3+4+5+6-7-8+9-10)		
12.	Deduct total nonadmitted amounts		
13.	Statement value at end of current period (Line 11 minus Line 12)		0

SCHEDULE D - VERIFICATION BETWEEN YEARS

Bonds and Stocks

1.	Book /adjusted carrying value, December 31 of prior year		
2.	Cost of bonds and stocks acquired, Column 7, Part 3		15,630,125
3.	Accrual of discount.		0
4.	Unrealized valuation increase (decrease):		
	4.1 Column 12, Part 1	0	
	4.2 Column 15, Part 2, Section 1	0	
	4.3 Column 13, Part 2, Section 2	0	
	4.4 Column 11, Part 4	0	0
5.	Total gain (loss) on disposals, Column 19, Part 4		0
6.	Deduction consideration for bonds and stocks disposed of, Column 7, Part 4		0
7.	Deduct amortization of premium		0
8.	Total foreign exchange change in book/adjusted carrying value:		
	8.1 Column 15, Part 1	0	
	8.2 Column 19, Part 2, Section 1	0	
	8.3 Column 16, Part 2, Section 2	0	
	8.4 Column 15, Part 4	0	0
9.	Deduct current year's other than temporary impairment recognized:		
	9.1 Column 14, Part 1	0	
	9.2 Column 17, Part 2, Section 1	0	
	9.3 Column 14, Part 2, Section 2	0	
	9.4 Column 13, Part 4	0	0
10.	Book/adjusted carrying value at end of current period (Lines 1+2+3+4+5-6-7+8-9)		
11.	Deduct total nonadmitted amounts		
12.	Statement value at end of current period (Line 10 minus Line 11)		

SCHEDULE D - SUMMARY BY COUNTRY Long-Term Bonds and Stocks OWNED December 31 of Current Year

Description	Long-Term Bonds and Stock	1 Book/Adjusted Carrying Value	2 Fair Value	3 Actual Cost	4 Par Value of Bonds
BONDS	1. United States	0 Carrying Value	0		
Governments	2. Canada				
(Including all obligations guaranteed	3. Other Countries				
by governments)	4. Totals	0	0	0	
States, Territories and Possessions	5. United States				
(Direct and guaranteed)	6. Canada				
(Biloci and guarantood)	7. Other Countries				
	8. Totals	0	0	0	
Political Subdivisions of States,	9. United States		, ,	· · ·	
Territories and Possessions	10. Canada				
(Direct and guaranteed)	11. Other Countries				
(Direci and guaranteed)		0	0	0	
0	12. Totals	U	U	U	
Special revenue and special assessment					
obligations and all non-guaranteed	13. United States				
obligations of agencies and authorities of	14. Canada				
governments and their political subdivisions	15. Other Countries				
			0	0	
	16. Totals	0	U	0	
Public Utilities (unaffiliated)	17. United States				
	18. Canada				
	19. Other Countries				
	20. Totals	0	0	0	
Industrial and Miscellaneous and Credit Tenant	21. United States				
Loans (unaffiliated)	22. Canada				
	23. Other Countries				
	24. Totals	0	0	0	
Parent, Subsidiaries and Affiliates	25. Totals	0	0	0	
	26. Total Bonds	0	0	0	
PREFERRED STOCKS	27. United States				
Public Utilities (unaffiliated)	28. Canada				
	29. Other Countries				
	30. Totals	0	0	0	
Banks, Trust and Insurance Companies	31. United States				
(unaffiliated)	32. Canada				
,	33. Other Countries				
	34. Totals	0	0	0	
Industrial and Miscellaneous (unaffiliated)	35. United States		-		
industrial and wilsocilaneous (anamilated)	36. Canada				
	37. Other Countries				
	38. Totals	0	0	0	
Parent, Subsidiaries and Affiliates	39. Totals	0	0	0	
Falent, Subsidiaries and Annates		0	0	0	-
	40. Total Preferred Stocks	0	U	U	
COMMON STOCKS	41. United States				
Public Utilities (unaffiliated)	42. Canada				
	43. Other Countries			<u>^</u>	
	44. Totals	0	0	0	
Banks, Trust and Insurance Companies	45. United States				
(unaffiliated)	46. Canada				
	47. Other Countries				-
	48. Totals	0	0	0	
Industrial and Miscellaneous (unaffiliated)	49. United States		80 , 523 , 484		
	50. Canada				
	51. Other Countries				
	52. Totals	80,523,484	80,523,484	80,523,484	
Parent, Subsidiaries and Affiliates	53. Totals	0	0	0	
	54. Total Common Stocks	80,523,484	80,523,484	80,523,484]
	55. Total Stocks	80,523,484	80,523,484	80, 523, 484	
	56. Total Bonds and Stock		80,523,484	80,523,484	

Schedule D - Part 1A - Section 1

Schedule D - Part 1A - Section 2

SI05, 1, 2, SI08, SI9, SI10

CONFIDENTIAL PHH BOGANSKY CFPB 003248 CFPB-PHH-00096420 ANNUAL STATEMENT FOR THE YEAR 2008 OF THE Atrium Insurance Corporation

SCHEDULE DA - VERIFICATION BETWEEN YEARS

Short-Term Investm	nents				
	1	2	3	4	5
	Total	Bonds	Mortgage Loans	Other Short-term Investment Assets(a)	Investments in Parent, Subsidiaries and Affiliates
1. Book/adjusted carrying value, December 31 of prior year		0	0		0
2. Cost of short-term investments acquired					
3. Accrual of discount	0				
4. Unrealized valuation increase (decrease)	0				
5. Total gain (loss) on disposals	0				
6. Deduct consideration received on disposals					
7. Deduct amortization of premium					
8. Total foreign exchange change in book/adjusted carrying value					
9. Deduct current year's other than temporary impairment recognized					
10. Book adjusted carrying value at end of current period (Lines 1+2+3+4+5-6-7+8-9).				180 633 510	
Dook adjusted can ying value at end of current period (Lines 1+2+3+4+3+6+7+6+9)				100,033,310	
11. Deduct total nonadmitted amounts,					
12. Statement value at end of current period (Line 10 minus Line 11)	180,633,510	0	0	180,633,510	0

(a) Indicate the category of such assets, for example, joint ventures, transportation equipment:

CONFIDENTIAL PHH BOGANSKY CFPB 003249

Schedule DB - Part A - VBY

Schedule DB - Part B - VBY

NONE

Schedule DB - Part C - VBY

Schedule DB - Part D - VBY

Schedule DB - Part E - VBY

Schedule DB - Part F - Section 1

Schedule DB - Part F - Section 2

Schedule E - Verification

ANNUAL STATEMENT BLANK

Annala	0
Assets	2 5
Cash Flow	5 12
Exhibit of Capital Gains (Losses) Exhibit of Net Investment Income	12
Exhibit of Nonadmitted Assets	12
	13
Exhibit of Premiums and Losses (State Page) Five-Year Historical Data	19 17
	17
General Interrogatories Jurat Page	15
Liabilities, Surplus and Other Funds	3
Notes To Financial Statements	3 14
Overflow Page For Write-ins	97
Schedule A – Part 1	97 E01
Schedule A – Part 2	E01 E02
Schedule A – Part 3	E02
Schedule A – Verification Between Years	SI02
Schedule B – Part 1	E04
Schedule B – Part 2	E05
Schedule B – Part 3	E06
Schedule B – Verification Between Years	SI02
Schedule BA – Part 1	E07
Schedule BA – Part 2	E08
Schedule BA – Part 3	E09
Schedule BA – Verification Between Years	SI03
Schedule D – Part 1	E10
Schedule D – Part 1A – Section 1	SI05
Schedule D – Part 1A – Section 2	SI08
Schedule D – Part 2 – Section 1	E11
Schedule D – Part 2 – Section 2	E12
Schedule D – Part 3	E13
Schedule D – Part 4	E14
Schedule D – Part 5	E15
Schedule D – Part 6 – Section 1	E16
Schedule D – Part 6 – Section 2	E16
Schedule D – Summary By Country	SI04
Schedule D – Verification Between Years	SI03
Schedule DA – Part 1	E17

INDEX1

ANNUAL STATEMENT BLANK (Continued)

Schedule DA – Verification Between Years	SI11	
Schedule DB – Part A – Section 1	E18	
Schedule DB – Part A – Section 2	E18	
Schedule DB – Part A – Section 3	E19	
Schedule DB – Part A – Verification Between Years	SI12	
Schedule DB – Part B – Section 1	E19	
Schedule DB – Part B – Section 2	E20	
Schedule DB – Part B – Section 3	E20	
Schedule DB – Part B – Verification Between Years	SI12	
Schedule DB – Part C – Section 1	E21	
Schedule DB – Part C – Section 2	E21	
Schedule DB – Part C – Section 3	E22	
Schedule DB – Part C – Verification Between Years	SI13	
Schedule DB – Part D – Section 1	E22	
Schedule DB – Part D – Section 2	E23	
Schedule DB – Part D – Section 3	E23	
Schedule DB – Part D – Verification Between Years	SI13	
Schedule DB – Part E – Section 1	E24	
Schedule DB – Part E – Verification	SI13	
Schedule DB – Part F – Section 1	SI14	
Schedule DB – Part F – Section 2	SI15	
Schedule E – Part 1 – Cash	E25	
Schedule E – Part 2 – Cash Equivalents	E26	
Schedule E – Part 3 – Special Deposits	E27	
Schedule E – Verification Between Years	SI16	
Schedule F – Part 1	20	
Schedule F – Part 2	21	
Schedule F – Part 3	22	
Schedule F – Part 4	23	
Schedule F – Part 5	24	
Schedule F – Part 6	25	
Schedule F – Part 7	26	
Schedule F – Part 8	27	
Schedule H – Accident and Health Exhibit – Part 1	28	
Schedule H – Parts – 2, 3, and 4	29	
Schedule H – Part 5 – Health Claims	30	
Schedule P – Part 1 – Analysis of Losses and Loss Expenses	31	
Schedule P – Part 1A – Homeowners/Farmowners	33	
Schedule P – Part 1B – Private Passenger Auto Liability/Medical	34	
Schedule P – Part 1C – Commercial Auto/Truck Liability/Medical	35	
Schedule P – Part 1D – Workers' Compensation	36	

INDEX2

CONFIDENTIAL PHH BOGANSKY CFPB 003252 CFPB-PHH-00096424

ANNUAL STATEMENT BLANK (Continued)

Schedule P – Part 1E – Commercial Multiple Peril	37
Schedule P – Part 1F – Section 1 – Medical Malpractice – Occurrence	38
Schedule P – Part 1F – Section 2 – Medical Malpractice – Claims-Made	39
Schedule P – Part 1G - Special Liability (Ocean, Marine, Aircraft (All Perils), Boiler and	40
Machinery)	
Schedule P – Part 1H – Section 1 – Other Liability–Occurrence	41 42
Schedule P – Part 1H – Section 2 – Other Liability – Claims-Made Schedule P – Part 1I – Special Property (Fire, Allied Lines, Inland Marine, Earthquake, Burglary	42
& Theft)	43
Schedule P – Part 1J – Auto Physical Damage	44
Schedule P – Part 1K – Fidelity/Surety	45
Schedule P – Part 1L – Other (Including Credit, Accident and Health)	46
Schedule P – Part 1M – International	47
Schedule P – Part 1N – Reinsurance	48
Schedule P – Part 10 – Reinsurance	49
Schedule P – Part 1P – Reinsurance	50
Schedule P – Part 1R – Section 1 – Products Liability – Occurrence	51
Schedule P – Part 1R – Section 2 – Products Liability – Claims – Made	52
Schedule P – Part 1S – Financial Guaranty/Mortgage Guaranty	53
Schedule P – Part 1T – Warranty	54
Schedule P – Part 2, Part 3 and Part 4 - Summary	32
Schedule P – Part 2A – Homeowners/Farmowners	55
Schedule P – Part 2B – Private Passenger Auto Liability/Medical	55
Schedule P – Part 2C – Commercial Auto/Truck Liability/Medical	55
Schedule P – Part 2D – Workers' Compensation	55
Schedule P – Part 2E – Commercial Multiple Peril	55
Schedule P – Part 2F – Section 1 – Medical Malpractice – Occurrence	56
Schedule P – Part 2F – Section 2 – Medical Malpractice – Claims – Made	56
Schedule P – Part 2G – Special Liability (Ocean Marine, Aircraft (All Perils), Boiler and	50
Machinery)	56 56
Schedule P – Part 2H – Section 1 – Other Liability – Occurrence	
Schedule P – Part 2H – Section 2 – Other Liability – Claims – Made Schedule P – Part 2I – Special Property (Fire, Allied Lines, Inland Marine, Earthquake, Burglary,	56
and Theft)	57
Schedule P – Part 2J – Auto Physical Damage	57
Schedule P – Part 2K – Fidelity, Surety	57
Schedule P – Part 2L – Other (Including Credit, Accident and Health)	57
Schedule P – Part 2M – International	57
Schedule P – Part 2N – Reinsurance	58
Schedule P – Part 20 – Reinsurance	58
Schedule P – Part 2P – Reinsurance	58
Schedule P – Part 2R – Section 1 – Products Liability – Occurrence	59
Schedule P – Part 2R – Section 2 – Products Liability – Claims-Made	59
Schedule P – Part 2S – Financial Guaranty/Mortgage Guaranty	59
Schedule P – Part 2T – Warranty	59
Schedule P – Part 3A – Homeowners/Farmowners	60

CONFIDENTIAL PHH BOGANSKY CFPB 003253 CFPB-PHH-00096425

2014-AEPHABETIOALMINDEXQ Filed 10/31/2014 Page 87 of 196

(http://www.naic.org/committees_e_app_blanks.htm)

ANNUAL STATEMENT BLANK (Continued)

Schedule P – Part 3B – Private Passenger Auto Liability/Medical	60
Schedule P – Part 3C – Commercial Auto/Truck Liability/Medical	60
Schedule P – Part 3D – Workers' Compensation	60
Schedule P – Part 3E – Commercial Multiple Peril	60
Schedule P – Part 3F – Section 1 – Medical Malpractice – Occurrence	61
Schedule P – Part 3F – Section 2 – Medical Malpractice – Claims-Made	61
Schedule P – Part 3G – Special Liability (Ocean Marine, Aircraft (All Perils), Boiler and	64
Machinery)	61 61
Schedule P – Part 3H – Section 1 – Other Liability – Occurrence	61 61
Schedule P – Part 3H – Section 2 – Other Liability – Claims-Made Schedule P – Part 3I – Special Property (Fire, Allied Lines, Inland Marine, Earthquake, Burglary,	61
and Theft)	62
Schedule P – Part 3J – Auto Physical Damage	62
Schedule P – Part 3K – Fidelity/Surety	62
Schedule P – Part 3L – Other (Including Credit, Accident and Health)	62
Schedule P – Part 3M – International	62
Schedule P – Part 3N – Reinsurance	63
Schedule P – Part 30 – Reinsurance	63
Schedule P – Part 3P – Reinsurance	63
Schedule P – Part 3R – Section 1 – Products Liability – Occurrence	64
Schedule P – Part 3R – Section 2 – Products Liability – Claims-Made	64
Schedule P – Part 3S – Financial Guaranty/Mortgage Guaranty	64
Schedule P – Part 3T – Warranty	64
Schedule P – Part 4A – Homeowners/Farmowners	65
Schedule P – Part 4B – Private Passenger Auto Liability/Medical	65
Schedule P – Part 4C – Commercial Auto/Truck Liability/Medical	65
Schedule P – Part 4D – Workers' Compensation	65
Schedule P – Part 4E – Commercial Multiple Peril	65
Schedule P – Part 4F – Section 1 – Medical Malpractice – Occurrence	66
Schedule P – Part 4F – Section 2 – Medical Malpractice – Claims-Made	66
Schedule P – Part 4G – Special Liability (Ocean Marine, Aircraft (All Perils), Boiler and	~~
Machinery) Schodulo D., Dort 4H., Spection 1., Other Liability, Oppursoner	66 66
Schedule P – Part 4H – Section 1 – Other Liability – Occurrence	66 66
Schedule P – Part 4H – Section 2 – Other Liability – Claims-Made Schedule P – Part 4I – Special Property (Fire, Allied Lines, Inland Marine, Earthquake, Burglary	66
and Theft)	67
Schedule P – Part 4J – Auto Physical Damage	67
Schedule P – Part 4K – Fidelity/Surety	67
Schedule P – Part 4L – Other (Including Credit, Accident and Health)	67
Schedule P – Part 4M – International	67
Schedule P – Part 4N – Reinsurance	68
Schedule P – Part 40 – Reinsurance	68
Schedule P – Part 4P – Reinsurance	68
Schedule P – Part 4R – Section 1 – Products Liability – Occurrence	69
Schedule P – Part 4R – Section 2 – Products Liability – Claims-Made	69

INDEX4

ANNUAL STATEMENT BLANK (Continued)

Schedule P – Part 4S – Financial Guaranty/Mortgage Guaranty	69
Schedule P – Part 4T – Warranty	69
Schedule P – Part 5A – Homeowners/Farmowners	70
Schedule P – Part 5B – Private Passenger Auto Liability/Medical	71
Schedule P – Part 5C – Commercial Auto/Truck Liability/Medical	72
Schedule P – Part 5D – Workers' Compensation	73
Schedule P – Part 5E – Commercial Multiple Peril	74
Schedule P – Part 5F – Medical Malpractice – Claims-Made	76
Schedule P – Part 5F – Medical Malpractice – Occurrence	75
Schedule P – Part 5H – Other Liability – Claims-Made	78
Schedule P – Part 5H – Other Liability – Occurrence	77
Schedule P – Part 5R – Products Liability – Claims-Made	80
Schedule P – Part 5R – Products Liability – Occurrence	79
Schedule P – Part 5T – Warranty	81
Schedule P – Part 6C – Commercial Auto/Truck Liability/Medical	82
Schedule P – Part 6D – Workers' Compensation	82
Schedule P – Part 6E – Commercial Multiple Peril	83
Schedule P – Part 6H – Other Liability – Claims-Made	84
Schedule P – Part 6H – Other Liability – Occurrence	83
Schedule P – Part 6M – International	84
Schedule P – Part 6N – Reinsurance	85
Schedule P – Part 60 – Reinsurance	85
Schedule P – Part 6R – Products Liability – Claims-Made	86
Schedule P – Part 6R – Products Liability – Occurrence	86
Schedule P – Part 7A – Primary Loss Sensitive Contracts	87
Schedule P – Part 7B – Reinsurance Loss Sensitive Contracts	89
Schedule P Interrogatories	91
Schedule T – Exhibit of Premiums Written	92
Schedule T – Part 2 – Interstate Compact	93
Schedule Y – Information Concerning Activities of Insurer Members of a Holding Company	
Group	94
Schedule Y – Part 2 – Summary of Insurer's Transactions With Any Affiliates	95
Statement of Income	4
Summary Investment Schedule	SI01
Supplemental Exhibits and Schedules Interrogatories	96
Underwriting and Investment Exhibit Part 1	6
Underwriting and Investment Exhibit Part 1A	7
Underwriting and Investment Exhibit Part 1B	8
Underwriting and Investment Exhibit Part 2	9
Underwriting and Investment Exhibit Part 2A	10
Underwriting and Investment Exhibit Part 3	11

INDEX5

CONFIDENTIAL PHH BOGANSKY CFPB 003255 CFPB-PHH-00096427

INDEX6

CONFIDENTIAL PHH BOGANSKY CFPB 003256 CFPB-PHH-00096428 Schedule A - Part 1

Schedule A - Part 2

Schedule A - Part 3

Schedule B - Part 1

Schedule B - Part 2

Schedule B - Part 3

Schedule BA - Part 1

Schedule BA - Part 2

Schedule BA - Part 3

Schedule D - Part 1

Schedule D - Part 2 - Section 1

ANNUAL STATEMENT FOR THE YEAR 2008 OF THE Atrium Insurance Corporation

CLAP CLAP CLAP Data part of the second s							Showi	ng all COMMC	ON STOCKS O	wned December	31 of Current Yea	r						
USB USB USB USB USB Normer Dec/signal State State State Dec/signal State State State Dec/signal State State State Dec/signal State State	1	2	Co	des	5	6	Fair Va	alue	9		Dividends			Change in Book / A	djusted Carrying Value	e	17	18
CLUB DO COMPANIE Description Code of the state Number of the state State of the state Actor State of the state Number of the state Code of the state			3	4]		Rate per	8]	10	11	12		Current Year's]	
CLUSP Control Code Perform Number of UNX Carly (all VAX Far VAX Call VAX Call VAX Decired VAX Decired Bull Und						Book / Adjusted					Amount	Nonadmitted	Unrealized Valuation			Total Foreign Exchange		
					Number of	Carrying			Actual		Received		Increase /	Impairment	B./A.C.V.		Indicator	Date
			Code	Foreign						But Unpaid		But Unpaid	(Decrease)	Recognized	(13 - 14)	B. /A.C.V.	(a)	Acquired
7299999 Total - Common Stocks 80.523.484 80.524 80.523.484 80.528 80.524 80	7099999 - Total	- Common Stocks - Mutual Funds					XXX				1, 179, 472						XXX	XXX
7299999 Total - Common Stocks 80.523.484 80.524 80.523.484 80.528 80.524 80																		
7299999 Total - Common Stocks 80.523.484 80.524 80.523.484 80.528 80.524 80			.															
7299999 Total - Common Stocks 80.523.484 80.524 80.523.484 80.528 80.524 80	••••••																	
7299999 Total - Common Stocks 80.523.484 80.524 80.523.484 80.528 80.524 80			+												+			h
7299999 Total - Common Stocks 80.523.484 80.524 80.523.484 80.528 80.524 80			+												+			+
7299999 Total - Common Stocks 80.523.484 80.524 80.523.484 80.528 80.524 80	•••••		+	·····											+			
7299999 Total - Common Stocks 80.523.484 80.524 80.523.484 80.528 80.524 80	••••••		t	1	1				t						†			1
7299999 Total - Common Stocks 80.523.484 80.524 80.523.484 80.528 80.524 80			1												1			
7299999 Total - Common Stocks 80.523.484 80.524 80.523.484 80.528 80.524 80			1						1						1			
7299999 Total - Common Stocks 80.523.484 80.524 80.523.484 80.528 80.524 80			I						L						I			
7299999 Total - Common Stocks 80.523.484 80.524 80.523.484 80.528 80.524 80			I						l						I			
7299999 Total - Common Stocks 80.523.484 80.524 80.523.484 80.528 80.524 80																		
7299999 Total - Common Stocks 80.523.484 80.524 80.523.484 80.528 80.524 80																		ļ!
7299999 Total - Common Stocks 80.523.484 80.524 80.523.484 80.528 80.524 80																		ļ
7299999 Total - Common Stocks 80.523.484 80.524 80.523.484 80.528 80.524 80																		
7299999 Total - Common Stocks 80.523.484 80.524 80.523.484 80.528 80.524 80	•••••		÷												+			
7299999 Total - Common Stocks 80.523.484 80.524 80.523.484 80.528 80.524 80	••••••		+															
7299999 Total - Common Stocks 80.523.484 80.524 80.523.484 80.528 80.524 80	••••••		+									•••••			+			+ <i>!</i>
7299999 Total - Common Stocks 80.523.484 80.524 80.523.484 80.528 80.524 80	••••••		+															h4
7299999 Total - Common Stocks 80.523.484 80.524 80.523.484 80.528 80.524 80			1												1			
7299999 Total - Common Stocks 80.523.484 80.524 80.523.484 80.528 80.524 80			1		1				1						1			
7299999 Total - Common Stocks 80.523.484 80.524 80.523.484 80.528 80.524 80			1						[1			
7299999 Total - Common Stocks 80.523.484 80.524 80.523.484 80.528 80.524 80			l															
7299999 Total - Common Stocks 80.523.484 80.524 80.523.484 80.528 80.524 80			.	ļ					ļ									
7299999 Total - Common Stocks 80.523.484 80.524 80.523.484 80.528 80.524 80									ļ									
7299999 Total - Common Stocks 80.523.484 80.524 80.523.484 80.528 80.524 80			.												+			+·'
7299999 Total - Common Stocks 80.523.484 80.524 80.523.484 80.528 80.524 80					·				.						+			h,
7299999 Total - Common Stocks 80.523.484 80.524 80.523.484 80.528 80.524 80			+		+				<u> </u>			·····			+			
7299999 Total - Common Stocks 80.523.484 80.524 80.523.484 80.528 80.524 80			+		+				<u>+</u>						+			h
7299999 Total - Common Stocks 80.523.484 80.524 80.523.484 80.528 80.524 80	••••••		+	·····										ł	+		·	h/
7299999 Total - Common Stocks 80.523.484 80.524 80.523.484 80.528 80.524 80			+												t			t
7299999 Total - Common Stocks 80.523.484 80.524 80.523.484 80.528 80.524 80			t	1	1			1	1					f	†			f
7299999 Total - Common Stocks 80.523.484 80.524 80.523.484 80.528 80.524 80	•••••		†	1	1				1						1			1
7299999 Total - Common Stocks 80.523.484 80.524 80.523.484 80.528 80.524 80			1	1	[1					[1			
739999 Total - Preferred and Common Stocks		Common Stocks				80.523.484	XXX	80.523.484	80.523.484		1,179,472				I			ХХХ
											1, 179, 472				0			XXX

SCHEDULE D - PART 2 - SECTION 2

(a) For all common stocks bearing the NAIC market indicator "U" provide: the number of such issues

, the total \$ value (included in Column 8) of all such issues \$

CONFIDENTIAL PHH BOGANSKY CFPB 003258

ANNUAL STATEMENT FOR THE YEAR 2008 OF THE Atrium Insurance Corporation

SCHEDULE D - PART 3 Showing All Long-Term Bonds and Stocks ACQUIRED During Current Year

CUSIP Number of Actual Paid f		•	-		wing All Long-Term Bonds and Stocks ACQUIRED During Current Year	-	-		-
Identification Description Foreign Date Acquired Name of Vendor Shares of Stock Cost Par Value Interest a 6099998 - Total - Bonds - Fort 5 <td>1</td> <td>2</td> <td>3</td> <td>4</td> <td>5</td> <td>6</td> <td>7</td> <td>8</td> <td>9</td>	1	2	3	4	5	6	7	8	9
Identification Description Foreign Date Acquired Name of Vendor Shares of Stock Cost Par Value Interest a 6099998 - Total - Bonds - Part 5 <td>CUSID</td> <td></td> <td></td> <td></td> <td></td> <td>Number of</td> <td>Actual</td> <td></td> <td>Paid for Accrued</td>	CUSID					Number of	Actual		Paid for Accrued
6099998 - Total - Bonds - Part 5 0 <		Description	Foreign	Date Acquired	Name of Vendor			Par Value	Interest and Dividends
6099999 - Total - Bonds			roreign	Date Acquired	Name of Vender	Gharea of Oldek	Otal	i ai vaide	Interest and Dividends
6599998 - Total - Preferrad Stocks - Part 5							0		
6509090 - Tctal - Preferrad Stocks				-				777	
S99992-76-0 Fidelity Treasury W Mkt #596 Class 3 12/02/2008 Bank of New York 15,630,125.010 15,630,125 OX 7099999 - Total - Common Stocks - Mutual Fund 15,630,125 XXX XXXX XXX <td></td> <td></td> <td></td> <td></td> <td></td> <td></td> <td></td> <td></td> <td></td>									
7099999 - Total - Common Stocks - Mutual Fund	\$999999 - 10Cal	Fidelity Treasury M Mkt #606 Class 3		12/02/2008	Bank of New York	15 630 125 010			,
7299997 - Total - Common Stocks - Part 3	7099999 - Total	- Common Stocks - Mutual Fund				10,000,120.010		γγγ	
7299998 - Total - Common Stocks - Part 5 XXX XXX 7299999 - Total - Common Stocks									
7299999 - Total - Common Stocks									
						<u> </u>			
Image: state stat								,	
Image: state in the state									
Image: Section of the section of th									
						1			
						T			
						+			
7499999 Totals	7499999 Totals						15 630 125	χχχ	(

PHH BOGANSKY CFPB 003259 CFPB-PHH-00096431

CONFIDENTIAL

Schedule D - Part 4

Schedule D - Part 5

Schedule D - Part 6 - Section 1

Schedule D - Part 6 - Section 2

CONFIDENTIAL PHH BOGANSKY CFPB 003260 CFPB-PHH-00096432

ANNUAL STATEMENT FOR THE YEAR 2008 OF THE Atrium Insurance Corporation

1	Cod	les	4	5	6	7			djusted Carrying	Value	12	13			Inte	erest			20
	2	3					8	9	10	11			14	15	16	17	18	19	1
									Current				Amount Due						
						D 17	1.1	Current	Year's	⊤otal			And Accrued						
						Book/ Adjusted	Unrealized Valuation	Year's	Other Than Temporary	Foreign Exchange			Dec. 31 of Current Year	Non-Admitted					Paid for
			Date		Maturity	Carrying	Increase/	(Amortization)	Impairment	Change in			On Bond Not	Due and		Effective	When	Amount Received	
Description	Code	Foreign	Acquired	Name of Vendor	Date	Value	(Decrease)	Accretion	Recognized	B./A.C.V.	Par Value	Actual Cost	In Default	Accrued	Rate of	Rate of	Paid	During Year	Interest
5499999 - Total - Issuer Obligations		Toreight	Acquired	Name of Vendor	Date	value	(Declease)	Accreation	ntecognized	D./A.V.V.			III Delault			XXX	XXX		Interest
6099999 - Total - Bonds	/						0	0	0	0	0	0	0	0	XXX	XXX	XXX	0	
nited States Treasury Bill			07/10/2008	U.S. Gøvernment	01/08/2009.								8,742				MAT		1
ited States Treasury Bill												10,732,799	105,201			1.900	MAT.		T
nited States Treasury Bill			08/07/2008	U.S. Covernment	.02/05/2009						[747,962			1.900	MAT		1
nited States Treasury Bill	Ī		10/02/2008	U.S. Government							[5,034,224	18, 388				MAT		1
nited States Treasury Bill			11/06/2008	U.S. Government	05/07/2009	44,466,799		[44,466,799	71,734			1.000	MAT		
nited States Treasury Bill	1	I		U.S. Government	.05/14/2009			[I	[5,928,653					MAT	[Ι
nited States Treasury Bill	1	1	12/11/2008	U.S. Government		20, 171, 591		[I	[20, 171, 591	3, 735			.0.200	MAT	[Ι
ther																			
8199999 - Total - Other											XXX	180,633,510			XXX	XXX	XXX		1
discuss four other											7004	100,000,010	00,017		7004	1000	7000		1
1									1										
			1						1										
			······						1										
			·1						1										1
								[1									1	1
1									1										
								·	1										
								[1									1	1
1								1	1	· · · · · · · · · · · · · · · · · · ·								1	1
			[]					1	1									1	1
		Ī	· · · · · · · · · · · · · · · · · · ·					[I	[1	1
								[l									1	1
	1		[1	l									1	1
	T		· · · · · · · · · · · · · · · · · · ·					[[1	1
																			1
																			1
								l	I	[L				1
								I	I	[]]
1	I	I						[I	[L					[]]
1	I	I						[I	[[[]]
	I	I						[I	[[[]	1
	I	I						I	I	[[[]]
								l	I	[
8299999 Totals						180,633,510	۵	0	0	Ó	XXX	180,633,510	963.877	0	XXX	XXX	ХХХ		T

SCHEDULE DA - PART 1 Showing all SHORT-TERM INVESTMENTS Owned December 31 of Current Year

CFPB-PHH-00096433

PHH BOGANSKY CFPB 003261

CONFIDENTIAL

Schedule DB - Part A - Section 1

Schedule DB - Part A - Section 2

Schedule DB - Part A - Section 3

Schedule DB - Part B - Section 1

Schedule DB - Part B - Section 2

Schedule DB - Part B - Section 3

Schedule DB - Part C - Section 1

Schedule DB - Part C - Section 2

Schedule DB - Part C - Section 3

Schedule DB - Part D - Section 1

Schedule DB - Part D - Section 2

E18, E19, E20, E21, E22, E23

CONFIDENTIAL PHH BOGANSKY CFPB 003262 CFPB-PHH-00096434 Schedule DB - Part D - Section 3

Schedule DB - Part E - Section 1

	AIL		JAULI			
1	2	3	4	5	6	7
Depository	Code	Rate of Interest	Amount of Interest Received During Year	Amount of Interest Accrued December 31 of Current Year	Balance	
Deutsche Bank Trust Company Americas New York	Code		1,007,350	Ounem real		XXX
0199998 Deposits in depositories which do not exceed the	2111031010000		1,007,000			1000
allowable limit in any one depository (See Instructions) - open depositories	XXX	XXX				XXX
0199999 Totals - Open Depositories	XXX	XXX	1,007,350		55,188,888	XXX
		S				XXX
	· · · · · · · · · · · · · · · · · · ·					XXX
						XXX
						200
						YXY
						XXX
						XXX
		1				XXX
						XXX
						XXX
		1				XXX
						XXX
						XXX
						XXX
	1					XXX
	1		***			
						XXX
						XXX
						XXX
	1					XXX
						XXX
						AAA YVY
						XXX
						XXX
						XXX
						XXX
						XXX
						200
						YXX
	5					XXX
						XXX
			and the second	Construction of the Construction of the		XXX
						XXX
						200
						XXX
						XXX
annon-ar ann ann an ar ann ann ann an an an ann an						XXX
	à					XXX
	1					XXX
						200
						XXX
						XXX
	5					XXX
						XXX
						1 XXX
						XXX
						XXX
						XXX
						XXX
						XXX
						YVY
						XXX
						XXX
						XXX
						XXX
ANTANA THE L CALL OF DESCRIPTION	000	0.00	1 003 000		20 100 000	XXX
0359099 Total Cash on Deposit 0459999 Cash in Company's Office	XXX XXX	XXXX XXXX	1,007,350	XXX	55,188,888	XXX
0599999 Cash in Company's Office			XXX	AAA	55,188,888	And
U0999999 Total Cash	XXX	XXX	1,007,350		35,165,666	1448

SCHEDULE E - PART 1 - CASH

TOTALS OF DEPOSITORY BALANCES ON THE LAST DAY OF EACH MONTH DURING THE CURRENT YEAR

1	January	64,596,385	4. April	60,622,508	7. Ju	ly	60, 389, 738	10.	October	55,319,089
2	February	64,730,222	5. May	60, 396, 642	8. Au	igust	60, 473, 330	11.	November	55,192,000
13	March	60,528,290	6. June	60, 305, 782	9. Se	ptember	55,287,648	12.	December	55,188,888

ANNUAL STATEMENT FOR THE YEAR 2008 OF THE Atrium Insurance Corporation

Show Investments Owned December 31 of Current Year							
1 Description	2 Code	3 Date Acquired	4 Rate of Interest	5 Maturity Date	6 Book/Adjusted Carrying Value	7 Amount of Interest Due & Accrued	8 Amount Received During Year
			NON				
			· · · · · · · · · · · · · · · · · · ·			-	
			·				
8799999 Totais							

SCHEDULE E - PART 2 - CASH EQUIVALENTS

CONFIDENTIAL PHH BOGANSKY CFPB 003265

ANNUAL STATE MENT FOR TBEOGRAR 2008 OF THE Atria Conformation 14 Page 99 of 196

7

SCHEDULE E PART 3 - SPECIAL DEPOSITS

		1	2	Deposits For The Benefit of All Policyholders		2 The Benefit of All Policyholders All Other Special De			ecial Deposits
		Type of	Purpose of	3 Book/Adjusted	4 Fair	5 Book/Adjusted	6 Fair		
	States, Etc.	Deposits	Deposits	Carrying Value	Value	Carrying Value	Value		
	AlabamaAL Alaska AK								
	Arizona AZ								
	Arkansas AR								
	California								
	ColoradoCO								
7.	Connecticut CT								
	Delaware DE								
	District of ColumbiaDC								
	Florida FL								
	GeorgiaGA								
	Hawaii HI IdahoID								
	Illinois IL								
	IndianaIN								
	lowaIA								
	Kansas KS								
18.	KentuckyKY								
	LouisianaLA								
20.	MaineME								
	MarylandMD								
	Massachusetts MA								
	MichiganMI								
	MinnesotaMN MississiopiMS								
	Mississippi								
	Montana MT								
	Nebraska								
	Nevada								
	New HampshireNH								
	New JerseyNJ								
32.	New MexicoNM								
i i			Investment in 6-month treasury bills and short-term securites in Money						
33.	New YorkNY	ST.	Market Funds						
	North Carolina NC								
	North Dakota ND								
	OhioOH								
37.	OkiahomaOK								
38.	OregonOR								
39.	Pennsylvania PA								
	Rhode Island RI								
	South CarolinaSC								
42.	South DakotaSD TennesseeTN								
	TexasTX								
	Utah								
	VermontVT								
	VirginiaVA								
48.	WashingtonWA								
49.	West VirginiaWV								
50.	Wisconsin Wi								
	WyomingWY								
	American Samoa AS								
	GuamGU								
	Puerto RicoPR								
55.	US Virgin IslandsVI Northern Mariana Islands MP			h					
	CanadaCN								
58	Aggregate Other AlienOT	XXX.		0	0	0	0		
	Total	XXX	XXX	0	0	261,156,994	261,156,994		
	DETAILS OF WRITE-INS								
5801.									
5802.									
5803.				l					
5898.	Summary of remaining write-ins for	107.				/			
5899.	Line 58 from overflow page Totals (Lines 5801 - 5803 +	XXX		0	0	0	0		
3039.	1 otals (Lines 5801 - 5803 + 5898)(Line 58 above)	XXX	XXX	0	0	0	0		

CONFIDENTIAL PHH BOGANSKY CFPB 003266 CFPB-PHH-00096438 Accident and Health Policy Exp. Exhibit

NONE

AHPEE - Part 1 Summary

INUINE

AHPEE - Part 2 Summary

AHPEE - Part 3 Summary

AHPEE - Part 4 Summary

2014-CFPB-0082 1 093162 200 82 30000000000 196

SUPPLEMENTAL EXHIBIT FOR THE YEAR 2008 OF THE Atrium Insurance Corporation

CREDIT INSURANCE EXPERIENCE EXHIBIT

For the Year Ended December 31, 2008

(To Be Filed By April 1)

Address (City, State and Zip Code) New York, NY 10020

NAIC Group Code 0000

NAIC Company Code 10362

Employer's I.D. Number 52-1936400

Direct Business in the State of

Does the company have credit insurance in this state? Yes [] No []

PART 1A - CREDIT LIFE INSURANCE

	N	Monthly Outstanding Balance (MOB) Open - End Closed - End							
		Open	- End 2	Closed 3	i-End I ⊿				
		Single	Joint	Single	Joint				
1	Earned Premiums:								
	1.1 Gross written premiums								
	1.2 Refunds on terminations								
	1.3 Net written premiums (Lines 1.1 - 1.2)	0	0	0					
	1.4 Premium reserves, start of period	0	0	0					
	1.5 Premium reserves, end of period								
	1.6 Actual earned premiums (Lines 1.3 + 1.4 - 1.5)	0	0	0					
	1.7 Earned premiums at prima facie rates		.						
2	Incurred Claims:								
	2.1 Claims paid								
	2.2 Unreported claim reserve, start of period	0	0						
	2.3 Unreported claim reserve, end of period								
	2.4 Claim reserves, start of period	0	0	0					
	2.5 Claim reserves, end of period								
	2.6 Incurred claims (Lines 2.1 - 2.2 + 2.3 - 2.4 + 2.5)	0	0	0					
3	Incurred Compensation:								
	3.1 Commissions and service fees incurred								
	3.2 Other incurred compensation								
	3.3 Total incurred compensation (Lines 3.1 + 3.2)	0	0	0					
	3.4 Commissions/service fee percentage (Lines 3.1/1.3)	.0.0		0.0					
	3.5 Other incurred compensation percentage (Lines 3.2/1.6)	.0.0		0.0					
4	Loss Percentage:								
	4.1 Actual loss percentage (Lines 2.6/1.6)								
	4.2 Loss percentage at prima facie rates (Lines 2.6/1.7)	0.0		0.0					
5	Mean insurance in force								
6	Losses per \$1,000 mean insurance in force [(1,000 x Line 2.6)/Line 5]	0	0	0					

PART 1B - CREDIT LIFE INSURANCE

Single Premium (SP) and Total								
1	2	3						
Single SP	Joint SP	Total SP + MOB						
		0						
		0						
0	0	0						
0	0	0						
		0						
0	0	0						
		0						
		0						
0	.0							
		0						
0								
		0						
0	0	0						
		0						
		0						
0	0	0						
0.0	0.0							
		0.0						
0	0	0						
L	U	<u> </u>						

CONFIDENTIAL PHH BOGANSKY CFPB 003269

PART 2A - CREDIT ACCIDENT AND HEALTH INSURANCE

	Single Premium - Closed-End								
	1	2	3	4	5	6 Other	7		
	7 Day Retro	14 Day Retro	14 Day Non-Retro	30 Day Retro	30 Day Non-Retro	(a)	Total		
1. Earned Premiums:			- AND - 1919 CAN - 192 CE-		C	11.55			
1.1 Gross written premiums									
1.2 Refunds on terminations									
1.3 Net written premiums (Lines 1.1 - 1.2)	0	0				0			
1.4 Premium reserves, start of period		0	0	0	0	0			
1.5 Premium reserves, end of period									
1.6 Actual earned premiums (Lines 1.3 + 1.4 - 1.5)				O		0			
1.7 Earned premiums at prima facie rates						e et un alle transverse et la anten date est se acc			
2. Incurred Claims:		NON							
2.1 Claims paid	-								
2.2 Unreported claim reserve, start of period	0				0	0			
2.3 Unreported claim reserve, end of period									
2.4 Claim reserves, start of period		0	0	0	0	0			
2.5 Claim reserves, end of period									
2.6 Incurred claims (Lines 2.1 - 2.2 + 2.3 - 2.4 + 2.5)	0	0				0			
3. Incurred Compensation:		POTRO AL AL CONTRACTOR DE LA CONTRACTOR DE LA CONTRACTÓRIA DE LA CONTRACTÓRIA DE LA CONTRACTÓRIA DE LA CONTRACT	11.7.7.4. 20070118-12-9 CLIPTO (11-40						
3.1 Commissions and service fees incurred									
3.2 Other incurred compensation									
3.3. Total incurred compensation (Lines 3.1 + 3.2)	0	0		0					
3.4 Commissions/service fee percentage (Lines 3.1/1.3)									
3.5 Other incurred compensation percentage (Lines 3.2/1.6)				0.0			0.		
4. Loss Percentage:									
4.1 Actual loss percentage (Lines 2.6/1.6)	0.0	0.0		0.0	0.0				
4.2 Loss percentage at prima facie rates (Lines 2.6/1.7)	0.0	0.0	0.0	0.0	0.0	0.0	0.0		

(a) Provide a description of "other" coverages (including their percent of Line 1.6, Column 6):

CONFIDENTIAL PHH BOGANSKY CFPB 003270

PART 2B - CREDIT ACCIDENT AND HEALTH INSURANCE

Monthly Outstanding Balance - Closed-End								
	1 7 Day Retro	2 14 Day Retro	3 14 Day Non-Retro	4 30 Day Retro	5 30 Day Non-Retro	6 Other (a)	7 Total	
1. Earned Premiums:								
1.1 Gross written premiums								
1.2 Refunds on terminations								
1.3 Net written premiums (Lines 1.1 - 1.2)	0						(
1.4 Premium reserves, start of period					0	0		
1.5 Premium reserves, end of period								
1.6 Actual earned premiums (Lines 1.3 + 1.4 - 1.5)				0		0		
1.7 Earned premiums at prima facie rates		ION						
2. Incurred Claims:								
2.1 Claims paid								
2.2 Unreported claim reserve, start of period		0						
2.3 Unreported claim reserve, end of period								
2.4 Claim reserves, start of period								
2.5 Claim reserves, end of period								
2.6 Incurred claims (Lines 2.1 - 2.2 + 2.3 - 2.4 + 2.5)		0						
3. Incurred Compensation:								
3.1 Commissions and service fees incurred								
3.2 Other incurred compensation							0	
3.3 Total incurred compensation (Lines 3.1 + 3.2)		0		0				
3.4 Commissions/service fee percentage (Lines 3.1/1.3)	0.0	0.0	0.0	0.0	0.0	0.0		
3.5 Other incurred compensation percentage (Lines 3.2/1.6)	0.0	0.0	0.0	0.0	0.0	0.0		
4. Loss Percentage:								
4.1 Actual loss percentage (Lines 2.6/1.6)		0.0		.0.0				
4.2 Loss percentage at prima facie rates (Lines 2.6/1.7)	0.0	0.0	0.0	0.0	0.0	0.0	0.0	

(a) Provide a description of "other" coverages (including their percent of Line 1.6, Column 6):

CONFIDENTIAL PHH BOGANSKY CFPB 003271

PART 2C - CREDIT ACCIDENT AND HEALTH INSURANCE

	Мо	nthly Outstanding Ba	lance - Open-End						T AND HEALTH URANCE
	1 7 Day Retro	2 14 Day Retro	3 14 Day Non-Retro	4 30 Day Retro	5 30 Day Non-Retro	6 Other (a)	7 Total	1 All Other (b)	2 Total - Parts 2A, 2B, 2C and 2D
1. Earned Premiums:									
1.1 Gross written premiums							0		
1.2 Refunds on terminations							0		
1.3 Net written premiums (Lines 1.1 - 1.2)	0	0	0	0	0	0	0		0
1.4 Premium reserves, start of period	0	0	0	0	0	0	0		
1.5 Premium reserves, end of period							0		
1.6 Actual earned premiums (Lines 1.3 + 1.4 - 1.5)	0	0			0	0	0		
1.7 Earned premiums at prima facie rates							0		
2. Incurred Claims:				NE					
2.1 Claims paid							0		
2.2 Unreported claim reserve, start of period	0	0	0	0	0	0	0		
2.3 Unreported claim reserve, end of period							0		
2.4 Claim reserves, start of period	. 0	0	0	0	0	0	0		0 (
2.5 Claim reserves, end of period							0		
2.6 Incurred claims (Lines 2.1 - 2.2 + 2.3 - 2.4 + 2.5)	0	0	0	0	0	0	0		
3. Incurred Compensation:									
3.1 Commissions and service fees incurred							0		
3.2 Other incurred compensation							0		
3.3 Total incurred compensation (Lines 3.1 + 3.2)	0	0	0	0	0	0	0		
3.4 Commissions/service fee percentage (Lines 3.1/1.3)			0.0			0.0			0.0
3.5 Other incurred compensation percentage (Lines 3.2/1.6)	0.0		0.0	0.0	0.0	0.0	0.0		0.0
4. Loss Percentage:									
4.1 Actual loss percentage (Lines 2.6/1.6)			0.0						0.0
4.2 Loss percentage at prima facie rates (Lines 2.6/1.7)	0.0	0.0	0.0	0.0	0.0	0.0	0.0		0.0

(a) Provide a description of "other" coverages (including their percent of Line 1.6, Column 6):

(b) Provide a description of "other" coverages (including their percent of Line 1.6, Column 1):

CONFIDENTIAL PHH BOGANSKY CFPB 003272

CFPB-PHH-00096444

PART 2D - CREDIT

2 Total -Parts 2A, 2B, 2C and 1 ______2D

..0.0

0.0

PART 3A - CREDIT UNEMPLOYMENT INSURANCE

		1	2	3
		30 Day Retro - SP	30 Day Non-Retro - SP	30 Day Retro - MOB
1.	Earned Premiums:			
	1.1 Gross written premiums			
	1.2 Refunds on terminations			
	1.3 Net written premiums (Lines 1.1 - 1.2)	0	0	0
	1.4 Premium reserves, start of period	0	0	0
	1.5 Premium reserves, end of period			
	1.6 Actual earned premiums (Lines 1.3 + 1.4 - 1.5)	<u>0</u>		
	1.7 Earned premiums at prima facie rates			
2.	Incurred Claims:		NLJIN	
	2.1 Claims paid			
	2.2 Unreported claim reserve, start of period	0	0	0
	2.3 Unreported claim reserve, end of period			
	2.4 Claim reserves, start of period	0	0	0
	2.5 Claim reserves, end of period			
	2.6 Incurred claims (Lines 2.1 - 2.2 + 2.3 - 2.4 + 2.5)	0	0	0
З.	Incurred Compensation:			
	3.1 Commissions and service fees incurred			
	3.2 Other incurred compensation			
	3.3 Total incurred compensation (Lines 3.1 + 3.2)	0	0	0
	3.4 Commissions/service fee percentage (Lines 3.1/1.3)	.0.0		.0.0
	3.5 Other incurred compensation percentage (Lines 3.2/1.6)	.0.0		.0.0
4.	Loss Percentage:			
	4.1 Actual loss percentage (Lines 2.6/1.6)	.0.0		
	4.2 Loss percentage at prima facie rates (Lines 2.6/1.7)	0.0	0.0	0.0

PART 3B - CREDIT UNEMPLOYMENT INSURANCE

1 30 Day Non Retro - MOB	2 Other (a)	3 Total
	(4)	
		0
		0
0	0	0
0	0	0
		0
0	0	0
		0
		0
0	0	0
		0
0	0	0
		0
0	0	0
		0
		0
.0	.0	0
0.0	.0.0	0.0
0.0	0.0	0.0
.0.0	.0.0	
0.0	0.0	0.0

(a)Provide a description of "other" coverages (including their percent of Line 1.6, Column 2):

CONFIDENTIAL PHH BOGANSKY CFPB 003273

	1	2	3	4	5	6	7
	Creditor Placed Home – Single Interest	Creditor Placed Home – Dual Interest	Creditor Placed Auto – Single Interest	Creditor Placed Auto – Dual Interest	Personal Property – Single Interest	Personal Property – Dual Interest	Other (a)
1. Earned Premiums:			v		W		
1.1 Gross written premiums							
1.2 Refunds on terminations							
1.3 Net written premiums (Lines 1.1 - 1.2)	0	0	0	0	0	0	0
1.4 Premium reserves, start of period	0	0	0	0	0	0	0
1.5 Premium reserves, end of period							
1.6 Actual earned premiums (Lines 1.3 + 1.4 - 1.5)	<u>0</u>	00		0	0	0	0
1.7 Earned premiums at prima facie rates							
2. Incurred Claims:		NON					
2.1 Claims paid							
2.2 Total claim reserves, start of period	0	0	0	0	0	0	0
2.3 Total claim reserves, end of period							
2.4 Incurred claims (Lines 2.1 - 2.2 + 2.3)	0	0	0	0	0	0	0
3. Incurred Compensation:							
3.1 Commissions and service fees incurred							
3.2 Other incurred compensation							
3.3 Total incurred compensation (Lines 3.1 + 3.2)	0	0	0	0	0	0	0
3.4 Commissions/service fee percentage (Lines 3.1/1.3)		.0.0	.0.0	.0.0		.0.0	
3.5 Other incurred compensation percentage (Lines 3.2/1.6)		0.0	.0.0	0.0	0.0	0.0	0.0
4. Loss Percentage:							
4.1 Actual loss percentage (Lines 2.4/1.6)		.0.0	.0.0	0.0		.0.0	0.0
4.2 Loss percentage at prima facie rates (Lines 2.4/1.7)	0.0	0.0	0.0	0.0	0.0	0.0	0.0
5. Incurred Loss Adjustment Expense :							
5.1 Defense and cost containment expenses incurred							
5.2 Adjusting and other expenses incurred							

PART 4 - CREDIT PROPERTY INSURANCE

(a) Provide a description of "other" coverages (including their percent of Line 1.6, Column 7):

CONFIDENTIAL PHH BOGANSKY CFPB 003274

	1 Credit Family Leave	2 Personal GAP	3 All Other (a)
1. Earned Premiums:			
1.1 Gross written premiums			
1.2 Refunds on terminations			
1.3 Net written premiums (Lines 1.1 - 1.2)	0	0	
1.4 Premium reserves, start of period		0	
1.5 Premium reserves, end of period			
1.4 Premium reserves, start of period 1.5 Premium reserves, end of period 1.6 Actual earned premiums (Lines 1.3 + 1.4 - 1.5) 1.7 Earned aconvinues to time factor rates		0	
1.7 Earned premiums at prima facie rates			
2. Incurred Claims:			
2.1 Claims paid			
2.2 Total claim reserves, start of period	0	0	
2.3 Total claim reserves, end of period			
2.4 Incurred claims (Lines 2.1 - 2.2 + 2.3)		0	
3. Incurred Compensation:			
3.1 Commissions and service fees incurred			
3.2 Other incurred compensation			
3.3 Total incurred compensation (Lines 3.1 + 3.2)		0	
3.4 Commissions/service fee percentage (Lines 3.1/1.3)		0.0	
3.5 Other incurred compensation percentage (Lines 3.2/1.6)		0.0	.0
4. Loss Percentage:			
4.1 Actual loss percentage (Lines 2.4/1.6)			
4.2 Loss percentage at prima facie rates (Lines 2.4/1.7)	0.0	0.0	0.0

(a) Provide a description of "other" coverages (including their percent of Line 1.6, Column 3):

CONFIDENTIAL PHH BOGANSKY CFPB 003275

PART 6 - NATIONWIDE CREDIT PROPERTY PREMIUMS AND UNDERWRITING EXPENSES

	Creditor Placed	2 Creditor Placed Auto	3 Personal Property	4 Other (a)
1. Premiums:				12.0
1.1 Direct written premiums				
1.2 Direct earned premiums				
2. Underwriting expenses incurred:				
2.1 Commissions and brokerage expenses incurred				
2.2 Taxes, licenses and fees incurred	 			
2.3 Other acquisitions, field supervision and collection expenses incurred	 			
2.4 General expenses incurred			· · · · · · · · · · · · · · · · · · ·	

(a) Provide a description of "other" coverages (including their percent of Line 1.2, Column 4):

CONFIDENTIAL PHH BOGANSKY CFPB 003276

2014-CFPB-0082 1 03 62 200 82 40001 00 0f 196

SUPPLEMENTAL EXHIBIT FOR THE YEAR 2008 OF THE Atrium Insurance Corporation

FINANCIAL GUARANTY INSURANCE EXHIBIT

For the Year Ended December 31, 2008

(To Be Filed by March 1)

10362

NAIC Group Code

0000

NAIC Company Code

Employer's I.D. Number

52-1936400

CONFIDENTIAL PHH BOGANSKY CFPB 003277 CFPB-PHH-00096449

PART 1

	her some flager some	2	Indust	rial Development Bonds	i	6
Year Payable	Municipal Obligation Bonds	Special Revenue Bonds	3 Type I	4 Type II	5 Type III	Totals
1. 2009						
2. 2010	<u></u>		anapis—ari mini —ariana			
3. 2011						
4. 2012						
5. 2013			NE			
6. 2014						
7. 2015		119				
8 2016						
9. 2017	(mana)					
10 2018						
11. 2019						
12. 2020						
13. 2021						
14. 2022						
15. 2023		Contract Provide and Annual Provide Pr				
16. 2024 - 28.						
17. 2029 - 33						
18. 2034+	de han en este anno 1999 a companyo de la participación de la companie de la companie de la companie de la comp		enterenten anderen er verklikken anteret im for zwak.			
19. Totals	0	0	0	0	0	

Showing Total Net Exposures (Principal & Interest) By Year Payable

PART 2

Showing Total Net Exposures (Principal & Interest) By Year Payable On Non-Municipal Bond Guaranties In Force As Of Year End Corporate Obligations 4 5 6 8 9 7 Other Non-2 3 Investment Grade Cons Debt All Other Pass Thru Ltd Partnerships Obligations Year Payable Type I Type II Type III Obligation Securities Guaranties Totals 1. 2009 .0 2. 2010 0 3. 2011 0 NONE 4. 2012 0 5. 2013 0 6. 2014 0 0 7. 2015 8. 2016 0 9 2017 0 10. 2018 .0 0 11, 2019 .0 12, 2020. 0 13. 2021 .0 14, 2022 .0 15. 2023 .0 16 2024 - 28 .0 17. 2029 - 33 0 18. 2034+ 0 0 0 0 0 0 0 0 n 19. Totals

CONFIDENTIAL PHH BOGANSKY CFPB 003278 CFPB-PHH-00096450

PART 3A

MUNICIPAL OBLIGATION BONDS 1 2 3 4 5 Current Year									
		1 Net	2	3 Average	4 Current Year	5	6	7	8 Contingency
	Calendar Year Written	Premiums Written	Net Principal Guaranteed	Premium (Cols. 1/2)	Earned Premium	Prior Year Reserve	Addition to Reserve	Withdrawals from Reserve	Reserve (Cols. 5 + 6 - 7)
	2008 S.P.								0
	2008 I.P.			0					0
	2007 S.P.	0	0	0		0			
		0		0		0			0
	2007 I.P.								0
	2006 S.P.	0	0	0		0			
	2006 I.P.	0	0	0		0			0
7.	2005 S.P.	0	0	0		0			0
8.	2005 I.P.	0	0	0		0			0
9.	2004 S.P.	0	0	0		0			0
10.	2004 I.P.	0	0	0		0			0
11.	2003 S.P.	0	0	0		0			0
12.	2003 I.P.	0	0	0		0			0
13.	2002 S.P.	0	0	0		0			0
14.	2002 I.P.	0	0	0		0			0
15.	2001 S.P.	0	0	0		0			0
16.	2001 I.P.	0	0	0		0			0
17.	2000 S.P.	0	0	0		0			0
18.	2000 I.P.	0	0			.0			0
19.	1999 S.P.	0	0						0
20.	1999 I.P.	0	0			0			0
21.	1998 S.P.	0	0	0		0			0
	1998 I.P.	0	0						0
	1997 S.P.		0	0		0			0
	1997 I.P.	0	0	0		0			0
	1996 S.P.	0							0
	1996 I.P.					0			0
			0			0			0
	1995 S.P.	0		0		0			0
	1995 I.P.								
	1994 S.P.	0	0	0		0			0
	1994 I.P.	0	0	0		0			0
	1993 S.P.	0	0	0		0		-	0
	1993 I.P.	0	0	0		0			0
33.	1992 S.P.	0	0	0		0			0
34.	1992 I.P.	0	0	0		0			0
35.	1991 S.P.	0	0	0		0			0
36.	1991 I.P.	0	0	0		0			0
37.	1990 S.P.	0	0	0		0			0
38.	1990 I.P.	0	0	0		0			0
39.	1989 S.P.	0	0	0		0			0
40.	1989 I.P.	0	0	0		0			0
41.	Prior to 1989 S.P	0	0	0		0			0
42.	Prior to 1989 I.P.	0	0	0		0			0
	Totals	0	0	0	0	0	0	0	0

S.P. = Single Premiums

PART 3B

Network Perturnational Control Currently Strate Prior Year Band Prior Year Perturnational Perturnational Control Prior Year Perturnational Perurnational Perturnatinal Perurnational Perturnational					REVENUE BONDS		-		
Calandar Verti Wittern Pertrians Gasariated Prior Verti Colors Prior Verti Reserve Addition to Reserve Multimate from Reserve Colors 1 2000 P.P. - - - - - Colors Col		1 Net	2	3 Average		5			8 Contingency
1. 2008 DP. 0 0 0 0 0 0 3. 2007 SP. 0 0 0 0 0 0 0 4. 2007 (P. 0 0 0 0 0 0 0 0 5. 2005 SP. 0 0 0 0 0 0 0 0 7. 2005 SP. 0<		Premiums		Premium	Earned				Reserve (Cols. 5 + 6 - 7)
2 2008 IP. 0<		WINCH	Guaranteeu		Tichian	Reserve	Reserve	TRESCIPE	(0013:0:0:1)
3 2007 S.P. 0 0 0 0 0 4 2007 I.P. 0 0 0 0 0 5 2006 S.P. 0 0 0 0 0 7 2005 S.P. 0 0 0 0 0 8 2005 I.P. 0 0 0 0 0 9 2004 S.P. 0 0 0 0 0 10 2004 S.P. 0 0 0 0 0 11 2003 S.P. 0 0 0 0 0 0 12 2003 S.P. 0 0 0 0 0 0 15 201 S.P. 0 0 0 0 0 0 16 201 J.P. 0 0 0 0 0 0 0 17 2005 S.P. 0 0 0 0 0 0 0 0 0 0 0 0 0 0 0 0 0									0
4 2007 (P, 0 0 0 0 0 5 2006 (P, 0 0 0 0 0 7 2005 (P, 0 0 0 0 0 8 2004 (P, 0 0 0 0 0 8 2004 (P, 0 0 0 0 0 10 2004 (P, 0 0 0 0 0 12 2003 (P, 0 0 0 0 0 12 2003 (P, 0 0 0 0 0 0 12 2001 (P, 0 0 0 0 0 0 15 2001 (P, 0 0 0 0 0 0 16 2001 (P, 0 0 0 0 0 0 0 16 2001 (P, 0 0 0 0 0 0 0 0 0 0 0 0 0 0 0 0 0 <t< td=""><td></td><td><u>م</u></td><td><u>,</u></td><td></td><td></td><td><u>^</u></td><td></td><td></td><td>0</td></t<>		<u>م</u>	<u>,</u>			<u>^</u>			0
5 2006 S.P. 0 0 0 0 0 7 2005 S.P. 0 0 0 0 0 8 2005 I.P. 0 0 0 0 0 9 204 S.P. 0 0 0 0 0 0 10 2003 S.P. 0 0 0 0 0 0 12 2003 I.P. 0 0 0 0 0 0 12 2003 I.P. 0 0 0 0 0 0 13 2002 I.P. 0 0 0 0 0 0 15 2001 S.P. 0 0 0 0 0 0 16 2011 P 0									0
6 2006 IP. 0 0 0 0 8 2005 IP. 0 0 0 0 10 204 SP. 0 0 0 0 10 204 SP. 0 0 0 0 11 2003 SP. 0 0 0 0 12 2003 IP. 0 0 0 0 14 2002 IP. 0 0 0 0 15 2001 SP. 0 0 0 0 16 2001 IP. 0 0 0 0 16 2001 IP. 0 0 0 0 17 2000 SP. 0 0 0 0 18 2001 IP. 0 0 0 0 19 1995 SP. 0 0 0 0 0 21 1996 SP. 0 0 0 0 0 0 21 1996 SP. 0 0 0 0 0 0 0 0									0
7. 2005 SP. 0 0 0 0 0 0 8. 2005 IP. 0 0 0 0 0 0 0 10. 2004 IP. 0 0 0 0 0 0 0 0 11. 2003 IP. 0	5. 2006 S.P.								0
1 10 0 0 0 0 0 0 9 2004 S.P. 0 <t< td=""><td>6. 2006 I.P.</td><td></td><td></td><td></td><td></td><td></td><td></td><td></td><td>0</td></t<>	6. 2006 I.P.								0
1 1	7. 2005 S.P.	0	0	0		0			0
10 2001P. 0 0 0 0 11 2003 SP. 0 0 0 0 12 2003 IP. 0 0 0 0 12 2003 IP. 0 0 0 0 14 2002 IP. 0 0 0 0 15 2001 SP. 0 0 0 0 16 2001 P. 0 0 0 0 18 2000 IP. 0 0 0 0 19 1999 SP. 0 0 0 0 20 1998 SP. 0 0 0 0 21 1998 SP. 0 0 0 0 22 1998 IP. 0 0 0 0 23 1997 SP. 0 0 0 0 24 1997 IP. 0 0 0 0 25 1996 SP. 0 0 0 0 26 1991 IP. 0 0 0	8. 2005 I.P.	0	0	0		0			0
11 2003 SP. 0 0 0 0 12 2003 IP. 0 0 0 0 13 2002 SP. 0 0 0 0 14 2002 IP. 0 0 0 0 15 2001 SP. 0 0 0 0 16 2001 IP. 0 0 0 0 17 2000 SP. 0 0 0 0 18 2001 IP. 0 0 0 0 199 SP. 0 0 0 0 0 21 1998 SP. 0 0 0 0 21 1998 SP. 0 0 0 0 21 1998 SP. 0 0 0 0 23 1997 SP. 0 0 0 0 24 1991 IP. 0 0 0 0 25 1996 SP. 0 0 0 0 26 1995 IP. 0 0 0	9. 2004 S.P.	0	0	0		0			0
12 2001 P 0 0 0 0 13 2002 SP 0 0 0 0 14 2002 IP 0 0 0 0 15 2001 SP 0 0 0 0 16 2001 P 0 0 0 0 17 2000 SP 0 0 0 0 18 2001 P 0 0 0 0 199 SP 0 0 0 0 0 199 SP 0 0 0 0 0 21 1996 SP 0 0 0 0 23 1997 SP 0 0 0 0 24 1997 IP 0 0 0 0 25 1966 SP 0 0 0 0 0 26 1996 IP 0 0 0 0 0 26 1996 SP 0 0 0 0 0 21 1991 SP 0	10. 2004 I.P.	0	0	0		0			0
13. 2002 S.P. 0 0 0 0 14. 2002 I.P. 0 0 0 0 15. 2001 S.P. 0 0 0 0 16. 2001 I.P. 0 0 0 0 17. 2000 S.P. 0 0 0 0 18. 2001 I.P. 0 0 0 0 19. 1996 S.P. 0 0 0 0 20. 1960 I.P. 0 0 0 0 21. 1996 S.P. 0 0 0 0 23. 1997 S.P. 0 0 0 0 24. 1997 I.P. 0 0 0 0 25. 1996 S.P. 0 0 0 0 26. 1996 S.P. 0 0 0 0 27. 1986 S.P. 0 0 0 0 29. 1996 S.P. 0 <	11. 2003 S.P.	0	0	0		0			0
14. 2021 P. 0 0 0 0 15. 2001 S.P. 0 0 0 0 17. 2000 S.P. 0 0 0 0 18. 2001 P. 0 0 0 0 19. 1995 S.P. 0 0 0 0 20. 1996 I.P. 0 0 0 0 21. 1996 S.P. 0 0 0 0 21. 1996 S.P. 0 0 0 0 21. 1996 S.P. 0 0 0 0 23. 1997 S.P. 0 0 0 0 24. 1997 I.P. 0 0 0 0 25. 1996 S.P. 0 0 0 0 26. 1996 I.P. 0 0 0 0 27. 1995 S.P. 0 0 0 0 28. 1996 I.P. 0 0 0 0 29. 1994 S.P. 0 0 0 0 31. 1993 S.P. 0 0 0 0 31. 1993 S.P. 0 0	12. 2003 I.P.	0	0	0		0			0
15. 2001 S.P. 0 0 0 0 16. 2001 IP 0 0 0 0 18. 2000 IP. 0 0 0 0 19. 1999 S.P. 0 0 0 0 20. 1996 IP. 0 0 0 0 21. 1996 S.P. 0 0 0 0 21. 1996 S.P. 0 0 0 0 23. 1997 S.P. 0 0 0 0 24. 1997 IP. 0 0 0 0 25. 1996 S.P. 0 0 0 0 26. 1996 I.P. 0 0 0 0 27. 1995 S.P. 0 0 0 0 28. 1996 I.P. 0 0 0 0 29. 1994 S.P. 0 0 0 0 31. 1993 S.P. 0 0<	13. 2002 S.P.	0	0	0		0			0
16 2011 P. 0 0 0 0 17. 2000 S.P. 0 0 0 0 18. 2000 I.P. 0 0 0 0 19. 1999 S.P. 0 0 0 0 20. 1999 S.P. 0 0 0 0 21. 1998 S.P. 0 0 0 0 22. 1998 I.P. 0 0 0 0 23. 1997 S.P. 0 0 0 0 24. 1997 I.P. 0 0 0 0 25. 1996 S.P. 0 0 0 0 26. 1996 I.P. 0 0 0 0 21. 1993 S.P. 0	14. 2002 I.P.	0	0	0		0			0
17. 2000 S.P. 0 0 0 0 18. 2000 I.P. 0 0 0 0 19. 1999 S.P. 0 0 0 0 20. 1999 I.P. 0 0 0 0 21. 1998 S.P. 0 0 0 0 21. 1998 S.P. 0 0 0 0 23. 1997 S.P. 0 0 0 0 24. 1997 I.P. 0 0 0 0 25. 1996 S.P. 0 0 0 0 26. 1996 I.P. 0 0 0 0 27. 1995 S.P. 0 0 0 0 28. 1996 I.P. 0 0 0 0 29. 1994 S.P. 0 0 0 0 30. 1994 I.P. 0 0 0 0 31. 1993 S.P. 0 0 0 0 32. 1993 I.P. 0 0 0 0 34. 1992 S.P. 0 0 0 0 36. 1991 I.P. 0 <	15. 2001 S.P.	0	0	0		0			0
18. 2000 I.P. 0 0 0 0 0 0 19. 1999 S.P. 0 0 0 0 0 0 21. 1998 S.P. 0 0 0 0 0 0 22. 1998 I.P. 0 0 0 0 0 0 23. 1997 S.P. 0 0 0 0 0 0 24. 1997 I.P. 0 0 0 0 0 0 25. 1996 S.P. 0 0 0 0 0 0 26. 1996 I.P. 0 0 0 0 0 0 26. 1996 I.P. 0 0 0 0 0 0 28. 1995 I.P. 0 0 0 0 0 0 21. 1993 S.P. 0 0 0 0 0 0 31. 1993 S.P. 0 0 0 0 0 0 32. 1993 I.P. 0 0 0 0 0 0 33. 1992 S.P. 0 0 0<	16. 2001 I.P.	0	0	0		0			0
20. 1999 I.P. 0 0 0 0 0 21. 1998 S.P. 0 0 0 0 0 22. 1998 I.P. 0 0 0 0 0 23. 1997 S.P. 0 0 0 0 0 24. 1997 I.P. 0 0 0 0 0 25. 1996 S.P. 0 0 0 0 0 26. 1996 I.P. 0 0 0 0 0 27. 1995 S.P. 0 0 0 0 0 28. 1996 I.P. 0 0 0 0 0 29. 1993 S.P. 0 0 0 0 0 21. 1993 S.P. 0 0 0 0 0 31. 1993 S.P. 0 0 0 0 0 32. 1993 I.P. 0 0 0 0 0 33. 1992 S.P. 0 0 0 0 0 34. 1992 I.P. 0 0 0 0 0 35. 1991 S.P.	17. 2000 S.P.	0	0	0		0			0
20. 1999 I.P. 0 0 0 0 0 21. 1998 S.P. 0 0 0 0 0 22. 1998 I.P. 0 0 0 0 0 23. 1997 S.P. 0 0 0 0 0 24. 1997 I.P. 0 0 0 0 0 25. 1996 S.P. 0 0 0 0 0 26. 1996 I.P. 0 0 0 0 0 27. 1995 S.P. 0 0 0 0 0 28. 1996 I.P. 0 0 0 0 0 29. 1993 S.P. 0 0 0 0 0 21. 1993 S.P. 0 0 0 0 0 31. 1993 S.P. 0 0 0 0 0 32. 1993 I.P. 0 0 0 0 0 33. 1992 S.P. 0 0 0 0 0 34. 1992 I.P. 0 0 0 0 0 35. 1991 S.P.	18. 2000 I.P.	0	0			.0			0
20. 1999 I.P. 0 0 0 0 0 21. 1998 S.P. 0 0 0 0 0 22. 1998 I.P. 0 0 0 0 0 23. 1997 S.P. 0 0 0 0 0 24. 1997 I.P. 0 0 0 0 0 26. 1996 S.P. 0 0 0 0 0 26. 1996 S.P. 0 0 0 0 0 28. 1995 I.P. 0 0 0 0 0 29 1994 S.P. 0 0 0 0 0 20. 1994 I.P. 0 0 0 0 0 21. 1993 S.P. 0 0 0 0 0 21. 1993 S.P. 0 0 0 0 0 31. 1993 S.P. 0 0 0 0 0 32. 1993 I.P. 0 0 0 0 0 33. 1992 S.P. 0 0 0 0 0 36. 1991 I.P.		0	0						0
21. 1998 S.P. 0 0 0 0 22. 1998 I.P. 0 0 0 0 23. 1997 S.P. 0 0 0 0 24. 1997 I.P. 0 0 0 0 25. 1996 S.P. 0 0 0 0 26. 1996 I.P. 0 0 0 0 27. 1995 S.P. 0 0 0 0 28. 1996 I.P. 0 0 0 0 29. 1994 S.P. 0 0 0 0 20. 1994 I.P. 0 0 0 0 30. 1994 I.P. 0 0 0 0 31. 1993 S.P. 0 0 0 0 31. 1993 S.P. 0 0 0 0 33. 1992 S.P. 0 0 0 0 34. 1992 I.P. 0 0 0 0 35. 1991 S.P. 0 0 0 0 36. 1991 I.P. 0 0 0 0 36. 1991 I.P. 0 <		0							0
22. 1998 I.P. 0 0 0 0 23. 1997 S.P. 0 0 0 0 24. 1997 I.P. 0 0 0 0 25. 1996 S.P. 0 0 0 0 26. 1996 I.P. 0 0 0 0 27. 1995 S.P. 0 0 0 0 28. 1996 I.P. 0 0 0 0 29. 1994 S.P. 0 0 0 0 30. 1994 I.P. 0 0 0 0 31. 1993 S.P. 0 0 0 0 33. 1992 S.P. 0 0 0 0 34. 1992 I.P. 0 0 0 0 35. 1991 S.P. 0 0 0 0 36. 1991 I.P. 0 0 0 0 36. 1991 S.P. 0 0 0 0 36. 1991 S.P. 0 0 0 0 36. 1991 S.P. 0 0 0 0 36. 1991 I.P. 0 <				0					0
23. 1997 S.P. 0 0 0 0 0 24. 1997 I.P. 0 0 0 0 0 0 25. 1996 S.P. 0 0 0 0 0 0 26. 1996 I.P. 0 0 0 0 0 0 27. 1995 S.P. 0 0 0 0 0 0 28. 1995 I.P. 0 0 0 0 0 0 28. 1995 I.P. 0 0 0 0 0 0 30. 1994 I.P. 0 0 0 0 0 0 31. 1993 S.P. 0 0 0 0 0 0 31. 1993 S.P. 0 0 0 0 0 0 33. 1992 S.P. 0 0 0 0 0 0 0 36. 1991 I.P. 0 0 0 0 0 0 0 36. 1991 I.P. 0 0 0 0 0 0 0 36. 1990 I.P. 0<									0
24. 1997 I.P. 0 0 0 0 25. 1996 S.P. 0 0 0 0 26. 1996 I.P. 0 0 0 0 27. 1995 S.P. 0 0 0 0 28. 1995 I.P. 0 0 0 0 29. 1994 S.P. 0 0 0 0 30. 1994 I.P. 0 0 0 0 31. 1993 S.P. 0 0 0 0 33. 1992 S.P. 0 0 0 0 34. 1992 I.P. 0 0 0 0 35. 1991 S.P. 0 0 0 0 36. 1991 I.P. 0 0 0 0 36. 1991 I.P. 0 0 0 0 37. 1990 S.P. 0 0 0 0 38. 1990 I.P. 0 0 0 0 39. 1985 S.P. 0 0 0 0									0
25. 1996 S.P. 0 0 0 0 26. 1996 I.P. 0 0 0 0 27. 1995 S.P. 0 0 0 0 28. 1995 I.P. 0 0 0 0 29. 1994 S.P. 0 0 0 0 30. 1994 I.P. 0 0 0 0 31. 1993 S.P. 0 0 0 0 32. 1993 I.P. 0 0 0 0 33. 1992 S.P. 0 0 0 0 34. 1992 I.P. 0 0 0 0 35. 1991 S.P. 0 0 0 0 36. 1991 I.P. 0 0 0 0 37. 1990 S.P. 0 0 0 0 38. 1990 I.P. 0 0 0 0 39. 1989 S.P. 0 0 0 0									0
26. 1996 I.P. 0 0 0 0 27. 1995 S.P. 0 0 0 0 28. 1995 I.P. 0 0 0 0 29. 1994 S.P. 0 0 0 0 30. 1994 I.P. 0 0 0 0 31. 1993 S.P. 0 0 0 0 32. 1993 I.P. 0 0 0 0 33. 1992 S.P. 0 0 0 0 34. 1992 I.P. 0 0 0 0 35. 1991 S.P. 0 0 0 0 36. 1991 I.P. 0 0 0 0 37. 1980 S.P. 0 0 0 0 38. 1990 I.P. 0 0 0 0 39. 1989 S.P. 0 0 0 0									
27. 1995 S.P. 0 0 0 0 28. 1995 I.P. 0 0 0 0 29. 1994 S.P. 0 0 0 0 30. 1994 I.P. 0 0 0 0 31. 1993 S.P. 0 0 0 0 32. 1993 I.P. 0 0 0 0 33. 1992 S.P. 0 0 0 0 34. 1992 I.P. 0 0 0 0 35. 1991 S.P. 0 0 0 0 36. 1991 I.P. 0 0 0 0 37. 1990 S.P. 0 0 0 0 38. 1990 I.P. 0 0 0 0 39. 1989 S.P. 0 0 0 0									0
28. 1995 I.P. 0 0 0 0 29. 1994 S.P. 0 0 0 0 30. 1994 I.P. 0 0 0 0 31. 1993 S.P. 0 0 0 0 32. 1993 I.P. 0 0 0 0 33. 1992 S.P. 0 0 0 0 34. 1992 I.P. 0 0 0 0 35. 1991 S.P. 0 0 0 0 36. 1991 I.P. 0 0 0 0 37. 1990 S.P. 0 0 0 0 38. 1990 I.P. 0 0 0 0 39. 1985 S.P. 0 0 0 0									0
29. 1994 S.P. 0 0 0 0 30. 1994 I.P. 0 0 0 0 31. 1993 S.P. 0 0 0 0 32. 1993 I.P. 0 0 0 0 33. 1992 S.P. 0 0 0 0 34. 1992 I.P. 0 0 0 0 35. 1991 S.P. 0 0 0 0 36. 1991 I.P. 0 0 0 0 37. 1990 S.P. 0 0 0 0 38. 1990 I.P. 0 0 0 0 39. 1989 S.P. 0 0 0 0									0
30. 1994 I.P. 0 0 0 0 31. 1993 S.P. 0 0 0 0 32. 1993 I.P. 0 0 0 0 33. 1992 S.P. 0 0 0 0 34. 1992 I.P. 0 0 0 0 35. 1991 S.P. 0 0 0 0 36. 1991 I.P. 0 0 0 0 37. 1990 S.P. 0 0 0 0 38. 1990 I.P. 0 0 0 0 39. 1989 S.P. 0 0 0 0									0
31. 1993 S.P. 0 0 0 0 32. 1993 I.P. 0 0 0 0 33. 1992 S.P. 0 0 0 0 34. 1992 I.P. 0 0 0 0 35. 1991 S.P. 0 0 0 0 36. 1991 I.P. 0 0 0 0 37. 1990 S.P. 0 0 0 0 38. 1990 I.P. 0 0 0 0 39. 1989 S.P. 0 0 0 0									0
32. 1993 I.P. 0 0 0 0 33. 1992 S.P. 0 0 0 0 34. 1992 I.P. 0 0 0 0 35. 1991 S.P. 0 0 0 0 36. 1991 I.P. 0 0 0 0 37. 1990 S.P. 0 0 0 0 38. 1990 I.P. 0 0 0 0 39. 1989 S.P. 0 0 0 0									0
33. 1992 S.P. 0 0 0 0 34. 1992 I.P. 0 0 0 0 35. 1991 S.P. 0 0 0 0 36. 1991 I.P. 0 0 0 0 37. 1990 S.P. 0 0 0 0 38. 1990 I.P. 0 0 0 0 39. 1989 S.P. 0 0 0 0	31. 1993 S.P.								0
34. 1992 I.P. 0 0 0 0 35. 1991 S.P. 0 0 0 0 36. 1991 I.P. 0 0 0 0 37. 1990 S.P. 0 0 0 0 38. 1990 I.P. 0 0 0 0 39. 1989 S.P. 0 0 0 0	32. 1993 I.P.	0	0	0		0			0
35. 1991 S.P. 0 0 0 0 36. 1991 I.P. 0 0 0 0 37. 1990 S.P. 0 0 0 0 38. 1990 I.P. 0 0 0 0 39. 1989 S.P. 0 0 0 0	33. 1992 S.P.	0	0	0		0			0
36. 1991 I.P. 0 0 0 0 37. 1990 S.P. 0 0 0 0 38. 1990 I.P. 0 0 0 0 39. 1989 S.P. 0 0 0 0	34. 1992 I.P.	0	0	0		0			0
37. 1990 S.P. 0 0 0 0 38. 1990 I.P. 0 0 0 0 39. 1989 S.P. 0 0 0 0	35. 1991 S.P.	0	0	0		0			0
38. 1990 I.P. 0 0 0 0 39. 1989 S.P. 0 0 0 0	36. 1991 I.P.	0	0	0		0			0
39. 1989 S.P	37. 1990 S.P.	0	0	0		0			0
	38. 1990 I.P.	0	0	0		0			0
	39. 1989 S.P.	0	0	0		0			0
40, 1909 I.F	40. 1989 I.P.	0	0	0		0			0
41. Prior to 1989 S.P. 0 0 0		0		0		0			0
42. Prior to 1989 I.P. 0 0 0 0 0		0							0
43. Totals 0 0 0 0 0 0 0					0		0	0	0

S.P. = Single Premiums

PART 3C

	INDUSTRIAL DEVELOPMENT BONDS - TYPE I 1 2 3 4 5 Current Year								8
		Net		Average	4 Current Year		6	7	Contingency
	Calendar Year Written	Premiums Written	Net Principal Guaranteed	Premium (Cols. 1/2)	Earned Premium	Prior Year Reserve	Addition to Reserve	Withdrawals from Reserve	Reserve (Cols. 5 + 6 - 7)
	2008 S.P.								
	2008 I.P.			0					0
	2007 S.P.	0	0	0		0			0
	2007 I.P.	0	0			0			0
		0	0	0		0			
	2006 S.P.	0	0	0		0			0
	2006 I.P.	0	0	0		0			0
	2005 S.P.								0
	2005 I.P.	0	0	0		0			
	2004 S.P.	0	0	0		0			0
	2004 I.P.	0	0	0		0			0
	2003 S.P.	0	0	0		0			0
	2003 I.P.	0	0	0		0			0
13.	2002 S.P.	0	0	0		0			0
14.	2002 I.P.	0	0	0		0			0
15.	2001 S.P.	0	0	0		0			0
16.	2001 I.P.	0	0	0		0			0
17.	2000 S.P.	0	0	0		0			0
18.	2000 I.P.	0	0						0
19.	1999 S.P.	0	0		DNE				0
20.	1999 I.P.	0	0			0			0
21.	1998 S.P.	0	0	0		0			0
22.	1998 I.P.	0	0	0		0			0
23.	1997 S.P.		0	0		0			0
	1997 I.P.	0	0	0		0			0
	1996 S.P.	0	0	0		0			0
	1996 I.P.								0
	1995 S.P.					0			0
			0			0			0
	1995 I.P.			0					0
	1994 S.P.	0	0	0		0			0
	1994 I.P.	0	0	0		0			0
	1993 S.P.	0	0	0		0	l		0
32.	1993 I.P.	0	0	0		0			0
33.	1992 S.P.	0	0	0		0			0
34.	1992 I.P.	0	0	0		0			0
35.	1991 S.P.	0	0	0		0			0
36.	1991 I.P.	0	0	0		0			0
37.	1990 S.P.	0	0	0		0			0
38.	1990 I.P.	0	0	0		0			0
39.	1989 S.P.	0	0	0		0			0
40.	1989 I.P.	0	0	0		0			0
	Prior to 1989 S.P	0	0	0		0			0
42.	Prior to 1989 I.P.	0	0	0		0			0
	Totals	0	0	0	0	0	0	0	0

S.P. = Single Premiums

PART 3D

INDUSTRIAL DEVELOPMENT BONDS - TYPE II 1 2 3 4 5 Current Year 8									
		1 Net	2	3 Average	4 Current Year	5	6	nt Year 7	8 Contingency
	Calendar Year Written	Premiums Written	Net Principal Guaranteed	Premium (Cols. 1/2)	Earned Premium	Prior Year Reserve	Addition to Reserve	Withdrawals from Reserve	Reserve (Cols. 5 + 6 - 7)
	2008 S.P.								
	2008 I.P.			0					0
	2007 S.P.	0	0	0		0			0
		0				0			
	2007 I.P.	0	0						0
	2006 S.P.			0		0			
	2006 I.P.	0	0	0		0			0
	2005 S.P.	0	0	0		0			0
	2005 I.P.	0	0	0		0			0
	2004 S.P.	0	0	0		0			0
	2004 I.P.	0	0	0		0			0
11.	2003 S.P.	0	0	0		0			0
12.	2003 I.P.	0	0	0		0			0
13.	2002 S.P.	0	0	0		0			0
14.	2002 I.P.	0	0	0		0			0
15.	2001 S.P.	0	0	0		0			0
16	2001 I.P.	0	0	0		0			0
17.	2000 S.P.	0	0	0		0			0
18.	2000 I.P.	0	0						0
19.	1999 S.P.	0	0		7 I N F	0			0
20.	1999 I.P.	0	0			0			0
21.	1998 S.P.	0	0	0		0			0
22.	1998 I.P.	0	0	0		0			0
23.	1997 S.P.	0	0	0		0			0
24.	1997 I.P.	0	0	0		0			0
25.	1996 S.P.	0	0	0		0			0
26.	1996 I.P.	0	0	0		0			0
27.	1995 S.P.	0	0	0		0			0
28.	1995 I.P.	0	0	0		0			0
	1994 S.P.	0	0	0		0			0
	1994 I.P.								0
	1993 S.P.	0							
	1993 I.P.	0				0			0
	1992 S.P.	0	0	0		0			0
	1992 J.P.	0	0			0			0
		0	0			0			0
	1991 S.P.					U			0 ^
	1991 I.P		0						
	1990 S.P.			0					0
	1990 I.P.	0	0	0		0			0
	1989 S.P.	0	0	0		0			0
	1989 I.P.	0	0	0		0			0
	Prior to 1989 S.P	0	0	0		0			0
42.	Prior to 1989 I.P.	0	0	0		0			0
43	Totals	0	0	0	0	0	0	0	0

S.P. = Single Premiums

PART 3E

INDUSTRIAL DEVELOPMENT BONDS - TYPE III 1 2 3 4 5 Current Year									
		1 Net		3 Average	4 Current Year	5	6	7	8 Contingency
	Calendar Year Written	Premiums Written	Net Principal Guaranteed	Premium (Cols. 1/2)	Earned Premium	Prior Year Reserve	Addition to Reserve	Withdrawals from Reserve	Reserve (Cols. 5 + 6 - 7)
1.	2008 S.P.			0					0
	2008 I.P.			0					0
	2007 S.P.	0	0	0		0			٥
	2007 I.P.	0	0	0		0			0
	2006 S.P.	0	0	0		0			0
	2006 I.P.	0	0	0		0			0
		0	0	0		0			
	2005 S.P.	0	0	0		0			
	2005 I.P.								
	2004 S.P.	0	0	0		0			0
	2004 I.P.	0	0	0		0			0
	2003 S.P.	0	0	0		0			0
	2003 I.P.	0	0	0		0			0
13.	2002 S.P.	0	0	0		0			0
14.	2002 I.P.	0	0	0		0			0
15.	2001 S.P.	0	0	0		0			0
16	2001 I.P.	0	0	0		0			0
17.	2000 S.P.	0	0	0		0			0
18.	2000 I.P.	0	0						0
19.	1999 S.P.	0	0		VIN P				0
20.	1999 I.P.	0	0			0			0
21.	1998 S.P.	0	0	0		0			0
22.	1998 I.P.	0	0	0		0			0
23.	1997 S.P.	0	0	0		0			0
24.	1997 I.P.	0	0	0		0			0
25.	1996 S.P.	0	0	0		0			0
26.	1996 I.P.	0	0	0		0			0
27.	1995 S.P.	0	0	0		0			0
28.	1995 I.P.	0	0						
	1994 S.P.	0	0	0		0			0
	1994 I.P.	0				0			0
	1993 S.P.	0				0			0
	1993 J.P.	0				0			0
	1993 I.F.	0				0			۰
	1992 S.P. 1992 I.P.	0		0		0			0
		0		0		0			0
	1991 S.P.								
	1991 I.P.	0	0						
	1990 S.P.	0	0	0		0		-	0
	1990 I.P.	0	0	0		0			0
	1989 S.P.	0	0	0		0			0
	1989 I.P.	0	0	0		0			0
41.	Prior to 1989 S.P	0	0	0		0			0
42.	Prior to 1989 I.P.	0	0	0		0			0
43.	Totals	0	0	0	0	0	0	0	0

S.P. = Single Premiums

PART 3F

	TOTALS - ALL MUNICIPAL BONDS WRITTEN 1 2 3 4 5 Current Year								
		1 Net	2	3 Average	4 Current Year	5	Currer 6	7	8 Contingency
	Calendar Year Written	Premiums Written	Net Principal Guaranteed	Premium (Cols. 1/2)	Earned Premium	Prior Year Reserve	Addition to Reserve	Withdrawals from Reserve	Reserve (Cols. 5 + 6 - 7)
1		0		0	0	0	0	0	(0013:0:0-1)
	2008 S.P.		0						0
2.	2008 I.P.	0	0	0	0	0	0	0	0
3.	2007 S.P.	0	0	0	0	0	0	0	0
4.	2007 I.P.	0	0	0	0	0	0	0	0
5.	2006 S.P.	0	0	0	0	0	0	0	0
6.	2006 I.P.	0	0	0	0	0	0	0	0
7.	2005 S.P.		0	0	0	0	0		0
8.	2005 I.P.	0	0	0	0	0	0	0	0
	2004 S.P.	0	0	0	0	0	0	0	٥
		0		0	0	0	0	0	0
	2004 I.P.								
	2003 S.P.	0	0	0	0	0	0	0	0
12.	2003 I.P.	0	0	0	0	0	0	0	0
13.	2002 S.P.	0	0	0	0	0	0	0	0
14.	2002 I.P.	0	0	0	0	0	0	0	0
15.	2001 S.P.	0	0	0	0	0	0	0	0
16	2001 I.P.	0	0	0	0	0	0	0	0
17.	2000 S.P.	0	0	0	0	0	0	0	0
18	2000 I.P.	0	0			0	0	0	0
	1999 S.P.	0	0			0	0	0	0
			0			0			
	1999 I.P.	0		U	U		0	0	0
21.	1998 S.P.	0	0	0	0	0	0	0	0
22.	1998 I.P.	0	0	0	0	0	0	0	0
23.	1997 S.P.	0	0	0	0	0	0	0	0
24.	1997 I.P.	0	0	0	0	0	0	0	0
25.	1996 S.P.	0	0	0	0	0	0	0	0
26.	1996 I.P.	0	0	0	0	0	0	0	0
27.	1995 S.P.	0	0	0	0	0	0	0	0
	1995 I.P.		0		0	0	0	0	0
	1994 S.P.	0	0	0	0	0	0	0	0
		0	0	0	0	0	0	0	0
	1994 I.P.								
	1993 S.P.	0	0	0	0	0	0	0	0
32.	1993 I.P.	0	0	0	0	0	0	0	0
33.	1992 S.P.	0	0	0	0	0	0	0	0
34.	1992 I.P.	0	0	0	0	0	0	0	0
35.	1991 S.P.	0	0	0	0	0	0	0	0
36.	1991 I.P.	0	0	0	0	0	0	0	0
	1990 S.P.	0	0	0	0	0	0	0	0
	1990 I.P.		0		0	0	0		0
	1989 S.P.	0	0	0	0		0		0
			0				0		
	1989 I.P.				0	0			
	Prior to 1989 S.P	0	0	0	0	0	0	0	0
42.	Prior to 1989 I.P.	0	0	0	0	0	0	0	0
43.	Totals	0	0	0	0	0	0	0	0

S.P. = Single Premiums

PART 4A

		1	2	3	4	5	Curr	Current Year			
	Calendar Year Written	Net Premiums Written	Net Principal Guaranteed	Average Premium (Cols. 1/2)	Current Year Earned Premium	Prior Year Reserve	6 Addition to Reserve	7 Withdrawals from Reserve	Contingency Reserve (Cols. 5 + 6 - 7		
1.	2008 S.P.										
2.	2008 I.P.			0							
3.	2007 S.P.	0		0							
4	2007 I.P.	0	0	0		0					
5	2006 S.P.	0									
6	2006 I.P.	0	0	0		0					
7.	2005 S.P.	0	0	0		.0					
8.	2005 I.P.	0	0								
9	2004 S.P.	0	0	0							
10	2004 I.P.	0		0							
11.	2003 S.P.	0		0							
12.	2003 I.P.	0		0							
13	2002 S.P.	0		0		0					
14	2002 I.P.	0	0	0		0					
15	2001 S.P.	0		0							
16.	2001 I.P.		0	0							
17.	2000 S.P.	0		0							
18.	2000 I.P.	0	0	0							
19	1999 S.P.	0		0							
20	1999 I.P.	0		0							
21.	Prior to 1999 S.P.	0									
22.	Prior to 1999 I.P.	0	0	0		0					
23.	Totals	0	0	0	0	0	(0	1		

CONTINGENCY RESERVE FOR NON-MUNICIPAL OBLIGATIONS

	PART 4B												
		1	2	CORPORATE C	BLIGATIONS TY	9E II 5	Curr	ent Year	8				
5	Calendar Year Written	Net Premiums Written	Net Principal Guaranteed	Average Premium (Cols. 1/2)	Current Year Earned Premium	Prior Year Reserve	6 Addition to Reserve	7 Withdrawals from Reserve	Contingency Reserve (Cols. 5 + 6 - 7)				
1.	2008 S.P.			0									
2	2008 I.P.												
3	2007 S.P.	0	0	0									
4.	2007 I.P.	0		0									
5.	2006 S.P.			0					i				
6.	2006 I.P.	0				0		a maana aasaa					
7.	2005 S.P.	0	0	0		0							
8	2005 I.P.	0	0	0									
9.	2004 S.P.	0											
10	2004 I.P.	0		0									
11.	2003 S.P.	0		0									
12	2003 I.P.	0											
13	2002 S.P.	0	0	0		0							
14.	2002 I.P.	0		0					1				
15	2001 S.P.	0	0										
16.	2001 I.P.	0		0									
17.	2000 S.P.	0		0									
18.	2000 I.P.	0	0	0									
19.	1999 S.P.	0											
20.	1999 I.P.			0									
21.	Prior to 1999 S.P	0		0									
22.	Prior to 1999 I.P.	0	0	0		0							
23.	Totals	0	0	0	0	0		0 0					

S.P. = Single Premiums

PART 4C

		1	2	3	4	5	Curr	ent Year	8
	Calendar Year Written	Net Premiums Written	Net Principal Guaranteed	Average Premium (Cols. 1/2)	Current Year Earned Premium	Prior Year Reserve	6 Addition to Reserve	7 Withdrawals from Reserve	Contingency Reserve (Cols. 5 + 6 - 7
1.	2008 S.P.								
2.	2008 I.P.			0					
3.	2007 S.P.	0		0					
4	2007 I.P.	0	0	0		0			
5	2006 S.P.	0							
6	2006 I.P.	0	0	0		0			
7.	2005 S.P.	0		0		0			
8.	2005 I.P.	0							
9	2004 S.P.	0	0	0		0			
10.	2004 I.P.	0		0					
11.	2003 S.P.	0	0	0					
12.	2003 I.P.	0							
13	2002 S.P.	0	0	0					
14	2002 I.P.	0	0	0		0			
15	2001 S.P.			0					
16.	2001 I.P.		0	0					
17.	2000 S.P.	0		0					
18.	2000 I.P.	0	0						
19.	1999 S.P.	0		0					
20	1999 I.P.	0		0					
21.	Prior to 1999 S.P.	0		0					
22.	Prior to 1999 I.P.	0	0	0		0			
23.	Totals	0	0	0	0	0	(0	1

CONTINGENCY RESERVE FOR NON-MUNICIPAL OBLIGATIONS

				F	ART 4D	PART 4D												
					EBT OBLIGATIO													
	Calendar Year Written	1 Net Premiums Written	2 Net Principal Guaranteed	3 Average Premium (Cols. 1/2)	4 Current Year Earned Premium	5 Prior Year Reserve	6 Addition to Reserve	ent Year 7 Withdrawals from Reserve	8 Contingency Reserve (Cols. 5 + 6 - 7)									
100		whiten	Guaranteeu		Plemun	Reserve	Reserve	Reserve	(COIS. 3+0-7)									
	2008 S.P.			0														
2	2008 I.P.			0		11001100-000-00 <u>0</u>			0									
3	2007 S.P.	0		0	ananii na mii e		- 104040000000000		0									
4.	2007 I.P.	0		0	anapii na marati			0.0 <mark>60.0340.0866100-086-0</mark> 9	0									
5.	2006 S.P.	0		0														
6.	2006 I.P.	0	0					an entre entre de la composición de la										
7.	2005 S.P.	0	0	0				en e										
8	2005 I.P.	0	0	0					0									
9.	2004 S.P.	0							0									
10	2004 I.P.	0	0	0														
11.	2003 S.P.	0																
12	2003 I.P.	0	0			0												
13	2002 S.P.	0		0					0									
14.	2002 I.P.	0																
15	2001 S.P.	0	0	0		0			0									
16.	2001 I.P.	0																
17.	2000 S.P.	0	0															
18.	2000 I.P.	0	0	0		0			0									
19.	1999 S.P.	0	0	0		0			0									
20	1999 I.P.	0	0	0		0		an anna gant an an an an an an an an	0									
0.00	Prior to 1999 S.P.	0	0	0		0			0									
10.00	Prior to 1999 I.P.	0	0	0		0			0									
	Totals	0	0	0	0	0		0 0	0									

S.P. = Single Premiums

PART 4E

		1	2	3	4	5	Curre	ent Year	8
	Calendar Year Written	Net Premiums Written	Net Principal Guaranteed	Average Premium (Cols. 1/2)	Current Year Earned Premium	Prior Year Reserve	6 Addition to Reserve	7 Withdrawals from Reserve	Contingency Reserve (Cols. 5 + 6 - 7
1.	2008 S.P.								
2.	2008 I.P.			0					
3.	2007 S.P.	0	0	0		0			
4	2007 I.P.	0		0		0			
5	2006 S.P.	0				0			
6	2006 I.P.	0	0		DNH	0			
7.	2005 S.P.	0	0	0					
8.	2005 I.P.	0							
9	2004 S.P.	0		0	1				
10	2004 I.P.	0		0					
11.	2003 S.P.			0					L
12.	2003 I.P.	0							
13	2002 S.P.	0	0	0					
14	2002 I.P.	0	0	0		0			
15	2001 S.P.	0		0					
16.	2001 I.P.	0	0	0					
17.	2000 S.P.	0		0					
18.	2000 I.P.	0	0						
19	1999 S.P.	0	0	0					
20	1999 I.P.	0		0					
21.	Prior to 1999 S.P.	0		0					
22	Prior to 1999 I.P.	0	0	0		0			
23.	Totals	0	0	0	0	0	0	0	1

CONTINGENCY RESERVE FOR NON-MUNICIPAL OBLIGATIONS

PART 4F LIMITED PARTNERSHIPS												
		1	2	3	4	5	Curr	ent Year	8			
\$	Calendar Year Written	Net Premiums Written	Net Principal Guaranteed	Average Premium (Cols. 1/2)	Current Year Earned Premium	Prior Year Reserve	6 Addition to Reserve	7 Withdrawals from Reserve	Contingency Reserve (Cols. 5 + 6 - 7)			
1.	2008 S.P.			0								
2	2008 I.P.											
3	2007 S.P.	0	0	0								
4.	2007 I.P.	0							0			
5.	2006 S.P.	0		0					0			
6.	2006 I.P.	0						a and a second second	0			
7.	2005 S.P.		0	0		0			0			
8	2005 I.P.	0	0	0								
9.	2004 S.P.	0										
10.	2004 I.P.	0										
11.	2003 S.P.	0		0					0			
12.	2003 I.P.	0		0								
13	2002 S.P.	0		0								
14.	2002 I.P.	0										
15.	2001 S.P.	0	0	0		0			0			
16.	2001 I.P.	0	0	0		0			0			
17.	2000 S.P.	0	0	0								
18.	2000 I.P.	0										
19.	1999 S.P.	0										
20.	1999 I.P.	0	0	0		0						
21.	Prior to 1999 S.P	0	0	0								
22.	Prior to 1999 I.P.	0	0	0	1	0	1174 C 1175 C C LL 117 C C C C	10. 10. 10. 10. 10. 10. 10. 10. 10. 10.	0			
23.	Totals	0	0	0	0	0		0 0	0			

S.P. = Single Premiums

PART 4G

		1	2	3	4	5	Curr	ent Year	8
	Calendar Year Written	Net Premiums Written	Net Principal Guaranteed	Average Premium (Cols. 1/2)	Current Year Earned Premium	Prior Year Reserve	6 Addition to Reserve	7 Withdrawals from Reserve	Contingency Reserve (Cols. 5 + 6 - 7)
1.	2008 S.P.								
2.	2008 I.P.			0					
3.	2007 S.P.	0		0					
4	2007 I.P.	0		0		0			
5	2006 S.P.	0							
6	2006 I.P.	0	0			0			
7.	2005 S.P.	0	0	0		0			
8.	2005 I.P.	0							
9	2004 S.P.	0		0					
10	2004 I.P.	0		0					
11.	2003 S.P.	0		0					(
12.	2003 I.P.	0							(
13	2002 S.P.	0		0					
14	2002 I.P.	0	0	0		0			(
15	2001 S.P.	0		0					
16.	2001 I.P.		0						(
17.	2000 S.P.	0		0		0			
18.	2000 I.P.	0	0	0					
19.	1999 S.P.	0		0					
20	1999 I.P.	0		0		0			
21.	Prior to 1999 S.P.	0		0					
22.	Prior to 1999 I.P.	0	0	0	J	0			(
23.	Totals	0	0	0	0	0		0	

CONTINGENCY RESERVE FOR NON-MUNICIPAL OBLIGATIONS

	PART 4H												
		1	2	ALL OTH	ER GUARANTIES	5	Curr	ent Year	8				
5	Calendar Year Written	Net Premiums Written	 Net Principal Guaranteed 	Average Premium (Cols. 1/2)	Current Year Earned Premium	Prior Year Reserve	6 Addition to Reserve	7 Withdrawals from Reserve	Contingency Reserve (Cols. 5 + 6 - 7)				
1.	2008 S.P.			0									
2	2008 I.P.			0									
3	2007 S.P.	0	0	0	remanii na mai na								
4.	2007 I.P.	0		0									
5.	2006 S.P.	0		0									
6.	2006 I.P.	0				0							
7.	2005 S.P.		0	0		0							
8	2005 I.P.	0	0	0									
9.	2004 S.P.	0											
10.	2004 I.P.	0		0									
11.	2003 S.P.	0		0									
12	2003 I.P.	0	0	0		0							
13	2002 S.P.	0	0										
14.	2002 I.P.	0							i				
15	2001 S.P.	0	0	0		0							
16.	2001 I.P.												
17.	2000 S.P.	0	0	0									
18.	2000 I.P.	0											
19.	1999 S.P.		0	0		0							
20	1999 I.P.	0	0	0		0							
	Prior to 1999 S.P.	0											
22.	Prior to 1999 I.P.	0	0	0		0	11/16/2010/2010/2010/2010/2010 1	000 Y2007 **** W20000 ***************************					
23	Totals	0	0	0	0	0) 0					

S.P. = Single Premiums

CONTINGENCY RESERVE FOR NON-MUNICIPAL OBLIGATIONS PART 41 - TOTALS - ALL NON-MUNICIPAL OBLIGATIONS WRITTEN

	1	1	2	3	4	5	Curre	nt Year	8
	Calendar ear Written	Net Premiums Written	Net Principal Guaranteed	Average Premium (Cols. 1/2)	Current Year Earned Premium	Prior Year Reserve	6 Addition to Reserve	7 Withdrawals from Reserve	Contingency Reserve (Cols. 5 + 6 - 7
1. 2	008 S.P.	0		0	0	0			
2. 2	008 I.P.			0			0		
3. 2	007 S.P.	0		0	0		0		
4. 2	007 I.P.	0		0	0		0	0	
5 2	006 S.P.	0	0				0		
6. 2	006 I.P.	0		0			0		
7.2	005 S.P.	0	0	0		0	0		
8. 2	005 I.P.	0					0		
9. 2	004 S.P.	0	0	0	0	0	0		
10. 2	004 I.P.	0	0	0	0	0	0	0	
11. 2	003 S.P.								
12. 2	003 I.P.						0		
13. 2	002 S.P.	0	0	0	0	0	0	0	
14. 2	002 I.P.	0		0			0	0	
15. 2	001 S.P.	0		0	0	0	0	0	
16. 2	001 I.P.	0		0	0	0	0		
17. 2	000 S.P.	0		0	0		0		
18. 2	000 I.P.	0					0		
19. 1	999 S.P.	0	0	0	0		0		
20. 1	999 I.P.	0		0			0		
21. F	Prior to 1999 S.P.					0			
22. F	Prior to 1999 I.P.	0	0	0	0	0	0	0	
23. T	otals	0	0	0	0	0	0	0	5

S.P. = Single Premiums I.P. = Installment Premiums

PART 5 - MUNICIPAL BOND EXPOSURES WRITTEN

		1 Direct Exposure Written	2 Assumed Exposure Written	3 Ceded Exposure Written	4 Net Exposure Written (Cols. 1 + 2 - 3)
1.	MUNIC OBLIGATION BONDS				
2.	SPECIAL REVENUE BONDS				0
3.	IDB'S - TYPE I				
4.	IDB'S - TYPE II				
5.	IDB'S - TYPE III				
6.	TOTAL MUNICIPAL BONDS	0	0	0	0

1. Contract (1. Co	6	PART 58 - NET OU	TSTANDING EXPOSI	JRE		
	1 Net Outstanding Exposure (Part 5A, Col. 4)		3 Elements N. Of Jianera	4 Net Exposure Prior Year	5 Net Exposure Expired During Year	6 Net Outstanding Exposure
 MUNIC OBLIGATION BONDS 		NU		0		
2. SPECIAL REVENUE BONDS	0		0	0		
3. IDB'S - TYPE I			0			
4. IDB'S - TYPE II			0	0		
5. IDB'S - TYPE III			0			
6. TOTAL MUNICIPAL BONDS	0	0	0	0	0	(

PART 5C - BREA	KDOWN OF NET	OUTSTANDING EXPOSU	RES AT YEAR-END
	1	2	Ceded Exposure

		NE	3	4	Net Outstanding Exposure (Part 5B, Col. 6)
	L 80, 00, 78	As in xp sure	Authorized	Unauthorized	(Cols. 1 + 2 - 3 - 4)
1. MUNIC OBLIGATION BONDS			1		0
2. SPECIAL REVENUE BONDS					
3. IDB'S - TYPE I					0
4. IDB'S - TYPE II					
5. IDB'S - TYPE III		1			
6 TOTAL MUNICIPAL BONDS	0	0	0	0	0

5

NON-MUNICIPAL BOND EXPOSURES WRITTEN

1	. Control Debry Active A	S EXPOSURES WRITTEN DUI	2	3	4
	NI		Assumed Exposure Written	Ceded Exposure Written	Net Exposure Written (Cols. 1 + 2 - 3)
1	CORP OBLIGATION BONDS - TYPE I	UNE			
2	CORP OBLIGATION BONDS - TYPE II		[0
3.	CORP OBLIGATION BONDS - TYPE III				
4.	CONSUMER DEBT OBLIGATIONS				
5.	PASS THROUGH SECURITIES				0
6.	LIMITED PARTNERSHIPS				
7.	OTHER NON-INVESTMENT GRADE OBLIGATIONS				
8	ALL OTHER GUARANTEES				
9	TOTAL NON-MUNICIPAL BONDS	0	0	0	0

	1 Net Outstanding Exposure (Part 6A, Co	2 Less Collateral Here	3 Exposures Net of Conternal	4 Net Exposure Prior Year	5 Net Exposure Expired During Year	6 Net Outstanding Exposure
1. CORP OBLIGATION BONDS - TYPE I	N		0	0		
2. CORP OBLIGATION BONDS - TYPE II						
3. CORP OBLIGATION BONDS - TYPE III			0			
4. CONSUMER DEBT OBLIGATIONS	.0			0		
5. PASS THROUGH SECURITIES			0			
6. LIMITED PARTNERSHIPS						
7. OTHER NON-INVESTMENT GRADE OBLIGATIONS	0		0	0		
8. ALL OTHER GUARANTEES				0		
9. TOTAL NON-MUNICIPAL BONDS	0	0	0	0	0	

PART 6C -	BREAKDOWN	OF NET	OUTSTANDING	EXPOSURES A	TYEAR-END

	1 1 3	2 Ceded	Exposure	5
		3 xpoure Authorized	4 Unauthorized	Net Outstanding Exposure (Part 6B, Col. 6) (Cols. 1 + 2 - 3 - 4)
1. CORP OBLIGATION BONDS - TYPE I				
2. CORP OBLIGATION BONDS - TYPE II				
3. CORP OBLIGATION BONDS - TYPE III			-	
4. CONSUMER DEBT OBLIGATIONS			-	
5. PASS THROUGH SECURITIES			-	
6. LIMITED PARTNERSHIPS				
7. OTHER NON-INVESTMENT GRADE OBLIGATIONS				
8 ALL OTHER GUARANTEES			-	ļ
9. TOTAL NON-MUNICIPAL BONDS	0	0 0	0	0

SUPPLEMENTAL EXHIBIT FOR THE YEAR 2008 OF THE Atrium Insurance Corporation

		einsurance received during the year			subrogation re current vear	eceived in the	7	8	Losson	ses unpaid December 31 of current year Development				onmont		Liability on losses	Change in such estimated liability		
	1	2	ing ine year	4	current year	6			9 LUSSES	10	11	12	13	14	15	16	17	18	
	On losses incurred during 2008	On losses incurred during 2007	On losses incurred prior to 2007	On losses incurred during 2008	On losses incurred during 2007	On losses incurred prior to 2007	Total (Cols. 1 + 2 + 3 - 4 - 5 - 6)	Losses paid during 2007 on losses incurred prior to 2007	On losses incurred during 2008	On losses incurred during 2007	On losses incurred	Total Per Col. 5, Part 3A (Cols. 9 + 10 + 11)	On losses incurred prior to 2008	On losses incurred prior to 2007	Dec. 31, 2007	Dec. 31, 2006	Dec. 31, 2007 (Col. 13 less Col. 15)	Dec. 31, 2006 (Col. 14 less Col. 16)	
1. Municipal Obligation Bonds								<u></u>				0	0	0	0	0	0	0	
2. Special Revenue Bonds												0	0	0				a	
3. IDB's - Class I												0	0	0	0	0	0	0	
4. IDB's - Class II												0	0	0	0	0	0		
5. IDB's - Class III							0					0	0	0	0	٥	0	0	
6. Total Municipal Bonds	0	0	0	0	0	0	0	0	0	0	0	0	0	0	0	0	0	0	
7. Corporate Obligation Bonds - Class I							0								0				
8. Corporate Obligation Bonds -																			
Class II							0					0	0	0	0	0	0		
9. Corporate Obligation Bonds -																			
Class III							0					0	0	0	0	0	0	0	
10. Consumer Debt Obligations							0					0	0	0	0	0	0	0	
11. Pass Through Securities							0					0	0	0	0	0	0	0	
12. Limited Partnerships							0					0	0	0		0	0	0	
13. Other Non-Investment Grade Obligations							0					0	0	0	۵	0	0		
14. All Other Non-Municipal							0					0	0	0	0	0	0		
15. Total Non-Municipal Bonds	0	0	0	0	0	0	0	0	0	0	0	0	0	0		0	0	0	
16. Totals	0	0	0	0	0	0	0	0	0	0	0	0	0	0	0	0	0	0	

PART 7 - LOSS DEVELOPMENT (000 omitted)

CONFIDENTIAL PHH BOGANSKY CFPB 003291

2014-CFPB-000* 100000100100 100 *25 of 196

INSURANCE EXPENSE EXHIBIT

FOR THE YEAR ENDED DECEMBER 31, 2008 (To Be Filed by April 1)

IF MODIFICATIONS AND/OR CHANGES AFFECTING THIS EXHIBIT ARE MADE TO THE ANNUAL STATEMENT SUBSEQUENT TO THE FILING OF THIS EXHIBIT, AN AMENDED ANNUAL STATEMENT AND INSURANCE EXPENSE EXHIBIT MUST BE FILED WITH THE APPROPRIATE INSURANCE DEPARTMENT.

(Combined Statement IEE Supplement to be filed not later than May 1)

Refer to the Annual Statement Instructions appendix for Uniform Classification of Expenses for definition of Expenses Groups and instructions for allocation of expenses to lines of business.
 Compute all ratios to nearest fourth place and express as percentages, e.g. 48.3.
 There should be submitted in Interrogatory 4 a detailed statement or footnote with respect to any item or items requiring special comment or explanation.
 Parts I, II and III only: Report all amounts to the nearest thousand or through truncation of digits below a thousand. (Example: \$602,503 may be reported as \$603 by rounding or as \$602 by truncation.)
 Interogatories only: Report all amounts in whole dollars. Do NOT omit thousands.
 Each individual insurer whether or not a member of a group must submit this exhibit.

INSURANCE EXPENSE FALLERT FOR THE YEAR COURSE IN THE SACTION FISCANCE Page 126 of 196

INTERROGATORIES

1.	Change in reserve for deferred maternity and other similar benefits are reflected in:		
	1.1. Premiums Earned]
	1.2. Losses Incurred]
	1.3 Not Applicable	[]
2.	Indicate amounts received from securities subject to proration for federal tax purposes. Report amounts in whole dollars only:		
	2.1. Amount included on Exhibit of Net Investment Income, Line 1.1, Column 2	\$	
	2.2. Amount included on Exhibit of Net Investment Income, Line 2.1, Column 2	\$	
	2.3. Amount included on Exhibit of Net Investment Income, Line 2.11, Column 2	\$	
	2.4. Amount included on Exhibit of Net Investment Income, Line 2.2, Column 2	\$	
	2.5. Amount included on Exhibit of Net Investment Income, Line 2.21, Column 2	\$	
3.	Indicate amounts shown in the Annual Statement for the following items. Report amounts in whole dollars only:		
	3.1. Net Investment Income, Page 4, Line 9, Column 1	\$	
	3.2. Net realized Capital Gain or (Loss), Page 4, Line 10, Column 1	\$	0
4.1	The information provided in the Insurance Expense Exhibit will be used by many persons to estimate the allocation of expenses and profit to the various lines of business. Are there any items requiring special comment or explanation?		Yes [] No [X]
4.2	Are items allocated to lines of business in Parts II and III using methods not defined in the instructions? Statement may be attached		Yes [] No [X]
4.3	If yes, explain:		

PART I - ALLOCATION TO EXPENSE GROUPS

			(000 OMITTI				
		1		er Underwriting Exper		5	6
			2	3	4		
			Acquisition, Field				
	Operating Expense	Loss Adjustment	Supervision and Collection	General	Taxes, Licenses	Investment	Total
	Classifications	Expense	Expenses	Expenses	and Fees	Expenses	Expenses
		Expense	Experiese	Expenses	unu i oco	Expended	Expensee
1.	Claim adjustment services:						
	1.1 Direct	0				0	0
	1.2 Reinsurance assumed	0					0
	1.3 Reinsurance ceded	0				0	0
	1.4 Net claim adjustment services						
	(Lines 1.1 + 1.2 - 1.3)	0	0	0	0		0
2.	Commission and brokerage:						
	2.1 Direct excluding contingent	0	0			0	0
	2.2 Reinsurance assumed excluding						
	contingent	0					
	2.3 Reinsurance ceded excluding						
	contingent	0	0			0	0
	2.4 Contingent - direct	0	0				0
	2.5 Contingent - reinsurance assumed	0	0			0	0
	2.6 Contingent - reinsurance ceded	0	0			0	0
	2.7 Policy and membership fees	0	0			0	0
	2.1 TOROY and membership rees	0					0
	2.8 Net commission and brokerage (Lines						
		0	3,955	^		0	3,955
	2.1 + 2.2 - 2.3 + 2.4 + 2.5 - 2.6 + 2.7)				0		3,955
3.	Allowances to managers and agents	0					0
	Advertising	0				0	0
5.	Boards, bureaus and associations	0				0	0
6.	Surveys and underwriting reports	0				0	0
7.	Audit of assureds' records	0					0
8.	Salary related items:						Í
	8.1 Salaries	0		81		0	
	8.2 Payroll taxes	0		8		0	8
9.	Employee relations and welfare	0				0	
	Insurance	0				ů	0
		0				0	
11.		0				0	
	Travel and travel items						
13.	Rent and rent items	0					
	Equipment	0				0	0
15.	Cost or depreciation of EDP equipment						
	and software	0				0	0
16.	Printing and stationery	0				0	0
17.	Postage, telephone and telegraph,						
	exchange and express	0		0		0	0
18.	Legal and auditing	0		368		0	368
19.	Totals (Lines 3 to 18)	0	0		0	0	
20.	Taxes, licenses and fees:						
	20.1 State and local insurance taxes						
	deducting guaranty association						
	credits of \$ 0	0			0	0	0
1	20.2 Insurance department licenses and				V	······································	
1	20.2 Insurance department licenses and fees	0			107	0	
	20.3 Gross guaranty association	•				•••••	
	assessments	0			4	0	4
1	20.4 All other (excluding Federal and						
	foreign income and real estate)	0			0	0	0
1	20.5 Total taxes, licenses and fees	-					
1	(Lines 20.1 + 20.2 + 20.3 + 20.4)	0	0	0			
21.		0				0	
	•	0				0	0
	Real estate taxes		vvv	vvv	vvv		
	Reimbursements by uninsured plans	XXX	ХХХ	XXX	XXX	XXX	XXX
24.	Aggregate write-ins for Miscellaneous	0	0	157	0	0	157
	Operating Expenses						157
25.	TOTAL EXPENSES INCURRED	0	3,955	673	111	0	4,738
1	DETAILS OF WRITE-INS						
2401.		0		153		0	153
	Dues & Subscriptions	0				0	
	Miscellaneous Expense	0				0	4 ^
				0			······································
2498.	Summary of remaining write-ins for Line 24	0	0	0	0		
2400	from overflow page TOTALS (Lines 2401 thru 2403 plus 2498)	0		0			
2499.	(Line 24 above)	0	0	157	0	0	157
· · · · ·	(Eme 24 above)	U U		137	<u>۱</u>	v	137

PART II - ALLOCATION TO LINES OF BUSINESS NET OF REINSURANCE PREMIUMS, LOSSES, EXPENSES, RESERVES AND PROFITS AND PERCENTAGES TO PREMIUMS EARNED FOR BUSINESS NET OF REINSURANCE (000 CONITTED)

	(000 OMITTED)																						
		Premiums W (Pa. 8. Pt. 1B.		Premiums E (Pa. 6. Pt. 1.		Dividen Policyho (Pa. 4. Li	lders	Incurrec (Pg. 9, Col.	Pt. 2,	Defense ar Contain Expenses	ment	Adjusting a Expenses		Unpaid I (Pg. 10, Col.	Pt. 2A,	Defense a Contain Expenses	ment	Adjusting a Expenses		Unearned Reser Reser (Pg. 7. Pt. 1	ves	Agents' Ba	alances
		1 Amount	2 %	3 Amount	4 %	5 Amount	6 %	7 Amount	8	9 Amount	10	11 Amount	12	13 Amount	14 %	15 Amount	16	17 Amount	18	19 Amount	20	21 Amount	22 %
1.	Fire	0	XXX	0	.100.0	, uno ano		0		, and and				0		, and an				0			
2.1	Allied Lines								0.0		0.0		0.0		0.0		0.0		0.0				0.0
2.2	Multiple Peril Crop	Γ	XXX	1	.100.0.				0.0		0.0		0.0		0.0		0.0		0.0				0.0
2.3	Federal Flood	[XXX	1	100.0		0.0		0.0		0.0		0.0		0.0		0.0		0.0		0.0		0.0
3.	Farmowners Multiple Peril	0		0	100.0		0.0	0	0.0		0.0		0.0	0	0.0		0.0		0.0	0	0.0		0.0
4.	Homeowners Multiple Peril	0	XXX	0	100.0		0.0	0	0.0		0.0		0.0	0	0.0				0.0	0	0.0		0.0
5.1	Commercial Multiple Peril			1																			
	(Non-Liability Portion)						0.0		0.0		0.0		0.0		0.0		0.0		0.0		0.0		0.0
5.2	Commercial Multiple Peril																						í I
	(Liability Portion)						0.0		0.0		0.0		0.0		0.0		0.0		0.0		0.0		0.0
6.	Mortgage Guaranty	0	XXX		.100.0.			0	0.0		0.0		0.0	0			0.0		0.0	0	0.0		0.0
8.	Ocean Marine	0	XXX		.100.0.		0.0	0	0.0		0.0		0.0	0			0.0		0.0	0	0.0		0.0
9.	Inland Marine	0	XXX		.100.0.			0	0.0		0.0		0.0	0			0.0		0.0	0	0.0		0.0
10.	Financial Guaranty	0	XXX	D	.100.0.			0	0.0		0.0		0.0	0			0.0		0.0	0	0.0		0.0
11.	Medical Malpractice	o	XXX		.100.0.		0.0	0	0.0		0.0		0.0	0			0.0		0.0	0	0.0		0.0
12.	Earthquake	0	XXX	ρ	.100.0.		0.0	0	0.0		0.0		0.0	0			0.0		0.0	0	0.0		0.0
13.	Group A & H (See Interrogatory 1)	0	XXX	ρ	.100.0.		0.0	0	0.0		0.0		0.0	0			0.0		0.0	0	0.0		0.0
14.	Credit A & H	0	XXX	ρ	.100.0		0.0	0	0.0		0.0		0.0	0	D.O		0.0		0.0	0	0.0		0.0
15.	Other A & H (See Interrogatory 1)	0	XXX	ρ	.100.0.		0.0	0	0.0		0.0		0.0	0			0.0		0.0	0	0.0		0.0
16.	Workers' Compensation	0	XXX	ρ	.100.0.		0.0	0	0.0		0.0		0.0	0			0.0		0.0	0	0.0		0.0
17.1	Other Liability	0	XXX	ρ	.100.0.		0.0	0	0.0		0.0		0.0	0			0.0		0.0	0	0.0		0.0
17.3	Excess workers' compensation		XXX		100.0.		0.0		0.0		0.0		0.0		0.0		0.0		0.0		0.0		0.0
18.	Products Liability	0	XXX	ρ	.100.0.		0.0	0	0.0		0.0		0.0	0			0.0		0.0	0	0.0		0.0
	2 Private Passenger Auto Liability	0	XXX	۵	100.0.		0.0	0	0.0		0.0		0.0	0	0.0		0.0		0.0	0	0.0		0.0
	4 Commercial Auto Liability	0	XXX	Ω	100.0.		0.0	0	0.0		0.0		0.0	0			0.0		0.0	0	0.0		0.0
21.1	Private Pass. Auto Physical Damage		XXX				0.0		0.0		0.0		0.0		0.0		0.0		0.0		0.0		0.0
21.2	Commercial Auto Physical Damage		XXX				0.0		0.0		0.0		0.0				0.0		0.0		0.0		0.0
22.	Aircraft (all perils)	0	XXX	Ω	100.0.		0.0	0	0.0		0.0		0.0	0	0.0		0.0		0.0	0	0.0		0.0
23.	Fidelity	D	XXX	D	.100.0.		0.0	0	0.0		0.0		0.0	0			0.0		0.0	0	0.0		0.0
24.	Surety	0	XXX	D	.100.0.		0.0	0	0.0		0.0		0.0	0	0.0		0.0		0.0	0	0.0		0.0
26.	Burglary and Theft	0	XXX	D	.100.0.		0.0	0	0.0		0.0		0.0	0			0.0		0.0	0	0.0		0.0
27.	Boiler and Machinery	0	xxx	ρ	.100.0.		0.0	0	0.0		0.0		0.0	0	0.0		0.0		0.0	0	0.0		0.0
28.	Credit	0	xxx	μρ	.100.0.		0.0	0	0.0		0.0		0.0	0	0.0		0.0		0.0	0	0.0		0.0
29.	International	μβ	XXX	μρ	.100.0.		0.0	0	0.0		0.0		0.0	0	0.0		0.0		0.0	0	0.0		0.0
30.	Warranty	۹	XXX	μρ	.100.0.			0	0.0		0.0		0.0	0			0.0		0.0	0	0.0		0.0
31,32,33	. Reinsurance - Nonproportional																						
	Assumed		XXX		.100.0.		0.0	51,045			0.0		0.0				0.0		0.0				0.0
34.	Aggregate write-ins for Other Lines of				100.0																		
05	Business		XXX	P	.100.0.	0	0.0		0.0	0	0.0	0	0.0	0		0	0.0	0	0.0		0.0	0	0.0
35.	TOTAL (Lines 1 through 34)	37,918	XXX	37,926	100.0	0	0.0	51,045	134.6	0	0.0	0	0.0	83,325	219.7	0	0.0	0	0.0	579	1.5	0	0.0
0.00	DETAILS OF WRITE-INS																						i I
3401.		+	xxx	<u>+</u>	100.0.			+					· • • • • • • • • • • • • • • • • • • •						·				·
3402.		<u>+</u>	XXX	<u>+</u>				+					+	+					+				
3403.		+	XXX	<u>+</u>	100.0.			+					+	+									
3498.	Summary of remaining write-ins for				100 0						0.0	_						1]
0.000	Line 34 from overflow page	ρ	XXX	tb	100.0.	0	0.0	·······	0.0	0	0.0	0	0.0				0.0	·0	0.0	0	0.0	0	0.0
3499.	TOTALS (Lines 3401 thru 3403 plus		100	0	100.0	0		0	0.0	0	0.0	0		0			0.0			0		0	0.0
	3498) (Line 34 above)	L 0	XXX	0	1100.0	0	0.0	1 0	I 0.0	0	U.U	0	0.0	0	0.0	0	U.U	0	0.0	0	0.0	0	1 0.0

CFPB-PHH-00096467

PHH BOGANSKY CFPB 003295

CONFIDENTIAL

PART II - ALLOCATION TO LINES OF BUSINESS NET OF REINSURANCE (Continued) PREMIUMS, LOSSES, EXPENSES, RESERVES AND PROFITS AND PERCENTAGES TO PREMIUMS EARNED FOR BUSINESS NET OF REINSURANCE

(000 OMITTED)																					
		Commiss Brokerage F Incur (IEE Pt. 1, Col	Expenses red Line 2.8,	Taxes, Licens Incurr (IEE Pt. 1, L Col.	ed ine 20.5,	Other Acqu Field Supery Collection E Incurred (IEE 25 minus 2.	vision, and Expenses Pt. 1, Line	General Ex Incurre (IEE Pt. 1, L Col. 3	ed .ine 25,	Other Incor Other Exp (Pg. 4, L minus L	enses ne 15	Pre-Tax Pro Excludir Investme	ng All	Investmer On Funds At to Insur Transac	tributable ance	Profit or Loss Investme Attributable and Su	ent Gain to Capital	Investmer Attributa Capital and	ble to	Total Profit	torloss
		23	24	25	26	27	28	29	,) 30	31	32	33	34	35	36	37	38	39	40	41	42
		Amount	%	Amount	%	Amount	%	Amount	%	Amount	%	Amount	%	Amount	%	Amount	%	Amount	%	Amount	%
1.	Fire		0.0		0.0		0.0		0.0		0.0	0	0.0	0	0.0	0	0.0	0	0.0	0	0.0
2.1	Allied Lines		0.0		0.0		0.0		0.0		0.0	0	0.0	0	0.0	0	0.0	0	0.0		0.0
2.2	Multiple Peril Crop Federal Flood		0.0		0.0 0.0		0.0		0.0 0.0		0.0	0	0.0	0	0.0 0.0		0.0 .0.0	U			0.0
2.3	Faderal Flood Farmowners Multiple Peril		0.0				0.0					0	0.0	U	0.0	0		0		U	0.0
4	Homeowners Multiple Peril		0.0		0.0		0.0		0.0		0.0		0.0	0	0.0		0.0			0	0.0
5.1	Commercial Multiple Peril (Non-Liability Portion)		0.0		0.0		.0.0				0.0				0.0	0			0.0		
5.2	Commercial Multiple Peril (Liability Portion)		0.0		0.0		0.0		0.0		0.0	0			0.0	0		0	0.0		0.0
6.	Mortgage Guaranty		0.0									0	0.0	0		0	0.0	0		0	
8.	Ocean Marine		0.0						.0.0		0.0	0	0.0	0		0		0		0	0.0
9.	Inland Marine		0.0		0.0		0.0		0.0		0.0	0	0.0	0	0.0	0	0.0	0	0.0	0	0.0
10.	Financial Guaranty		0.0		0.0		0.0		0.0		0.0	0	0.0	0	0.0	0	0.0	0	0.0	0	0.0
11.	Medical Malpractice		0.0		0.0		0.0		0.0		0.0	0	0.0	0	0.0	0		0	0.0	0	0.0
12.	Earthquake		0.0		0.0		0.0		0.0		0.0	0	0.0	0	0.0	0	0.0	0	0.0	0	0.0
13.	Group A & H (See Interrogatory 1)		0.0		0.0		0.0		0.0		0.0	0	0.0	0	0.0	0	0.0	0	0.0	0	0.0
14.	Credit A & H		0.0		0.0		0.0		0.0		0.0	0	0.0	0	0.0	0	0.0	0	0.0		0.0
15.	Other A & H (See Interrogatory 1)	-	0.0		0.0		0.0 0.0		0.0		0.0	0	0.0	0	0.0 0.0	0	0.0	0	0.0		0.0
16. 17.1.	Workers' Compensation		0.0		0.0		0.0		0.0		0.0	0	0.0	0	0.0	0	0.0 0.0	0	0.0	0	0.0
17.1.	Excess workers' compensation		0.0				0.0		0.0						0.0	0	0.0		0.0		0.0
17.3.	Products Liability		0.0				0.0		0.0		0.0	0		0	0.0	0		0	0.0		0.0
	2 Private Passenger Auto Liability						0.0					0	0.0			0	0.0	0	0.0	0	
	4 Commercial Auto Liability		0.0		.0.0		0.0		.0.0		.0.0	0		0	.0.0	0		0	0.0		0.0
	Private Pass. Auto Physical Damage		0.0		0.0		0.0		0.0		0.0		0.0		.0.0		0.0	.0	.0.0		0.0
21.2			0.0		0.0		0.0		0.0		0.0	0	0.0	0	0.0	0	0.0	0	0.0	0	0.0
22.	Aircraft (all perils)		0.0		0.0		0.0		0.0		0.0	0	0.0	0	0.0	0	0.0	0	0.0	0	0.0
23.	Fidelity		0.0		0.0		0.0		0.0		0.0	0	0.0	0	0.0	0	0.0	0	0.0	0	0.0
24.	Surety		0.0		0.0		0.0		0.0		0.0	0	0.0	0	0.0	0	0.0	0	0.0	0 '	0.0
26.	Burglary and Theft		0.0		0.0		0.0		0.0		0.0	0	0.0	0	0.0	0	0.0	0	0.0	0 '	0.0
27.	Boiler and Machinery		0.0		0.0		0.0 .0.0		0.0		0.0	0	0.0	0	0.0 0.0	0 0	0.0	0	0.0		0.0
28. 29.	Credit International		0.0		0.0 0.0		0.0		0.0 .0.0		0.0 0.0		0.0	0	0.0	U	0.0 .0.0	0	0.0 .0.0		0.0
30.	Warranty		0.0				0.0		0.0		0.0	0			0.0	0	0.0	0	0.0		
	Reinsurance - Nonproportional Assumed		10.4		0.3		0.0	673	1.8		0.0	(17,857)	(47.1)		7.2	(15,124)	(39.9)	3,327		(11,796)	(31.1)
34.	Aggregate write-ins for Other Lines of Business	0			0.0	0		0	.0.0	0	0.0			0	0.0			0	0.0	(,,,	
35.	TOTAL (Lines 1 through 34)	3.955	10.4	111	0.3	0	0.0	673	1.8	0	0.0	(17.857)	2,733	2.733	7.2	(15.124)	(39.9)	3.327	8.8	(11,796)	(31.1)
	DETAILS OF WRITE-INS	0,000	1011		0.0			0.0			0.0			2/100		(107 mill)		27021	0.0		
3401.												1									
3402.																					
3403.												1									
3498.	Summary of remaining write-ins for Line 34 from overflow page		0.0	0	0.0	0	0.0	0	0.0	0	0.0	0	0.0	0	0.0	0	0.0	0	0.0	0	0.0
3499.	TOTALS (Lines 3401 thru 3403 plus 3498) (Line 34 above)	0	0.0	0	0.0	0	0.0	0	0.0	0	0.0	0	0.0	0	0.0	0		0	0.0	0	0.0

NOTE: THE ALLOCATION OF INVESTMENT INCOME FROM CAPITAL AND SUPPLUS BY LINE OF BUSINESS MAY NOT ACCURATELY REFLECT THE PROFITABILITY OF A PARTICULAR LINE FOR USE IN THE RATE MAKING PROCESS.

CFPB-PHH-00096468

CONFIDENTIAL PHH BOGANSKY CFPB 003296

PART III - ALLOCATION TO LINES OF DIRECT BUSINESS WRITTEN

PREMIUMS, LOSSES, EXPENSES, RESERVES AND PROFITS AND PERCENTAGES TO PREMIUMS EARNED FOR DIRECT BUSINESS WRITTEN

								-		(000 OM	ITTED)			_		_		_		_			
		Premiums V		Premiums E				Incurred		Defense		Unpaid Losses			Defense and								
		(Pg. 8, Pt.		(Sch. T, Lin		Dividen		(Sch. T, L		Cost Cont		Adjusting a		(Sch. T, Line 59, Cost Containment		Adjusting and Other		Unearned Premium					
		Col. 1)		Col. 3))	Policyho	olders	Col.		Expenses		Expenses		Col. 7) Expenses Unpaid					Reser		Agents' Ba		
		1	2	3	4	5	6	7	8	9	10	11	12	13	14	15	16	17	18	19	20	21	22
		Amount	%	Amount	%	Amount	%	Amount	%	Amount	%	Amount	%	Amount	%	Amount	%	Amount	%	Amount	%	Amount	%
1.	Fire	0	XXX	0	100.0.		0.0	0	0.0	0	0.0		0.0	0	0.0	0	0.0		0.0	0	0.0		0.0
2.1	Allied Lines	0	XXX	0	100.0.		0.0	0	0.0	0	0.0			0	0.0	0	0.0			0	0.0		0.0
2.2	Multiple Peril Crop	0	XXX	0	100.0.		0.0	0	0.0	0	0.0		0.0	0	0.0	0	0.0		0.0	0	0.0		0.0
2.3	Federal Flood	0	XXX	0	100.0.		0.0	0	0.0	0	0.0		0.0	0	0.0	0	0.0			0	0.0		0.0
3.	Farmowners Multiple Peril	0	XXX	0	100.0.		0.0	0	0.0	0	0.0		0.0	0	0.0	0	0.0		0.0	0	0.0		0.0
4.	Homeowners Multiple Peril	0	XXX	0	100.0.		0.0	0	0.0	0	0.0		0.0	0	0.0	0	0.0		0.0	0	0.0		0.0
5.1	Commercial Multiple Peril																						
	(Non-LiabilityPortion)	0	XXX	0	100.0.		0.0	0	0.0	0	0.0		0.0	0	0.0	0	0.0		0.0	0	0.0		0.0
5.2	Commercial Multiple Peril																						
	(Liability Portion)	0	XXX	0			0.0	0	0.0	0	0.0		0.0	0	0.0	0	0.0		0.0	0	0.0		0.0
6.	Mortgage Guaranty	0	XXX	0	100.0.		0.0	0	0.0	0	0.0		0.0	0	0.0	0	0.0			0	0.0		0.0
8.	Ocean Marine	0	XXX	0	100.0.		0.0	0	0.0	0	0.0		0.0	0	0.0	0	0.0			0	0.0		0.0
9.	Inland Marine		XXX	0	100.0.		0.0	0	0.0	0	0.0		0.0	0	0.0	0	0.0			0	0.0		0.0
10.	Financial Guaranty	0	XXX	0	100.0.		0.0	0	<u>0.0</u>		<u> </u>		0.0	0	0.0	0	0.0		0.0	0	0.0		0.0
11.	Medical Malpractice	0	XXX	0	100.0.		0.0	0	0	.0	0			0	0.0	0	0.0			0	0.0		0.0
12.	Earthquake	0	XXX	0	100.0.		0.0	0	0	0	. D		0.0	0	0.0	0	0.0		0.0	0	0.0		0.0
13.	Group A & H (See Interrogatory 1)	0	XXX	0	100.0.		0.0	0		0			0.0	0	0.0	0	0.0			0	0.0		
14.	Credit A & H	0	XXX	0	100.0.		0.0	0						0	0.0	0	0.0			0	0.0		0.0
15.	Other A & H (See Interrogatory 1)	0	XXX	0	100.0.		0.0	0	0.0		0.0		0.0	0	0.0		0.0		0.0	0	.0.0		0.0
16.	Workers' Compensation	0	XXX	0	100.0.		0.0	0		0			0.0	0		0	0.0		0.0	0	0.0		
17.1.	Other Liability	0	XXX	0	100.0.		0.0	0	0.0	0	0.0		0.0	0	0.0	0	0.0		0.0	0	0.0		0.0
17.3.	Excess workers' compensation		XXX	0	.100.0.			0		0	0.0		0.0	0	0.0	0	0.0		0.0	0	0.0		0.0
18.	Products Liability	0	XXX	0	100.0.		0.0	0	0.0	0	0.0		0.0	0	0.0	0	0.0		0.0	0	0.0		0.0
19.1.19.2	Private Passenger Auto Liability	0	XXX	0	.100.0			0			0.0		0.0	0	0.0		0.0		0.0	0	.0.0		0.0
	Commercial Auto Liability	0	XXX	0	100.0.		0.0	0	0.0	0	0.0		0.0	0		0	0.0		0.0	0	0.0		0.0
21.1	Private Pass, Auto Physical Damage		XXX	0	.100.0.		0.0	0		0	0.0		0.0	0	0.0		0.0		0.0	0			
21.2	Commercial Auto Physical Damage		XXX	0	100.0.			0	0.0	0	0.0		0.0	0	0.0	0	0.0		0.0	0	0.0		0.0
22.	Aircraft (all perils)	0	XXX	0	100.0.		0.0	0	0.0	0	0.0		0.0	0	0.0	0	0.0		0.0	0	0.0		0.0
23.	Fidelity		XXX	0	100.0.		0.0	0	0.0	0			0.0	0	0.0	0	0.0		0.0	0	0.0		0.0
24.	Surety	0	XXX	0	100.0		0.0	0	0.0	0	0.0		0.0	0	0.0	0	0.0		0.0	0	0.0		0.0
26.	Burglary and Theft	0	XXX	0	100.0		0.0	0	0.0	0	0.0		0.0	0	0.0	0	0.0		0.0	0	0.0		0.0
27.	Boiler and Machinery	0	XXX	0	100.0		0.0	0	0.0	0	0.0		0.0	0	0.0	0	0.0		0.0	0	0.0		0.0
28.	Credit		XXX	0	.100.0		0.0		0.0		0.0		0.0		0.0		0.0		0.0		0.0		0.0
29.	International						0.0				0.0		0.0		0.0		0.0		0.0				
30.	Warranty	0	XXX	0	100.0.		0.0	0	0.0	0	0.0		0.0	0	0.0	0	0.0		0.0	0	0.0		0.0
34.	Aggregate write-ins for Other Lines of																						
	Business	0		0	100.0.	0	0.0	0	0.0	0	0.0	0	0.0	0	0.0	0	0.0	0	0.0	0	0.0	0	0.0
35.	TOTAL (Lines 1 through 34)	0	XXX	0		0	0.0	0	0.0	0	0.0	0	0.0	0	0.0	0	0.0	0	0.0	0	0.0	0	0.0
	DETAILS OF WRITE-INS																						
3401.			XXX							1					L								
3402.			XXX																				
3403.			XXX		100.0					1				l									
3498.	Summary of remaining write-ins for														1								
	Line 34 from overflow page		XXX	0	100.0.	0	0.0	0	0.0	0	0.0	0	0.0	0	0.0		0.0	0	0.0		0.0		
3499.	TOTALS (Lines 3401 thru 3403 plus														1								
	3498) (Line 34 above)	0	XXX	0	100.0	0	0.0	0	0.0	0	0.0	0	0.0	0	0.0	0	0.0	0	0.0	0	0.0	0	0.0

CFPB-PHH-00096469

PHH BOGANSKY CFPB 003297

CONFIDENTIAL

PART III - ALLOCATION TO LINES OF DIRECT BUSINESS WRITTEN (Continued) PREMIUMS, LOSSES, EXPENSES, RESERVES AND PROFITS AND PERCENTAGES TO PREMIUMS EARNED FOR DIRECT BUSINESS WRITTEN (000 OMITTED)

		Commission and Br		Taxes, License Fees Incurre		Other Acquisition Supervision, and C Expenses Inc	Collection	General Expenses	Incurred	Other Income Less I	xpenses	Pre-Tax Profit or Los All Investment	
		23 Amount	24 %	25 Amount	26 %	27 Amount	28 %	29 Amount	30 %	31 Amount	32 %	33 Amount	34 %
1.		0	D.O	0	0.0				0.0		D.O	0	0.0
2.1	Allied Lines	0	0.0	0	0.0		0.0		0.0		0.0	0	0.0
2.2	Multiple Peril Crop	0	D.O	0	0.0		0.0		0.0		D.O	0	0.0
2.3		0	D.O	0	0.0		0.0		0.0		D.O	0	0.0
З.	Farmowners Multiple Peril	0	D.O	0	0.0				0.0		D.O	0	0.0
4.	Homeowners Multiple Peril	0	D.O	0	0.0				0.0		D.O	0	0.0.
5.1		0	D.O	0	0.0				0.0		D.O	0	0.0
5.2	Commercial Multiple Peril (Liability Portion)		D.O	0	0.0						D.O		0.0
6.	Mortgage Guaranty		D.O	0	0.0						D.O		0.0.
8.	Ocean Marine		D.O	0					0.0			0	0.0
9.	Inland Marine		D.O	0					0.0				0.0
10.	Financial Guaranty	0	D.O	NO	0.0				0.0			0	0.0
11.	Medical Malpractice	0	D.O D.O D.O		.0.		0.0		0.0		0.0	0	0.0
12.	Earthquake	0	0.0				0.0		0.0			0	0.0
13.	Group A & H (See Interrogatory 1)	0	0.0				0.0		0.0		D.0	0	
14.	Credit A & H	0	D.O		0				0.0		D.0	0	
15.	Other A & H (See Interrogatory 1)	0	D.O	0	0.0		0.0		0.0			0	
16.	Workers' Compensation	0	D.O	0	0.0		0.0		0.0		D.0	ĺ ĺ	
	Other Liability	0	D.0	0	0.0		0.0		0.0		D.0	0	
17.3.		0	D.O	0	0.0		0.0		0.0		D.0	0	
18.	Products Liability	0	D.0	0	0.0		0.0		0.0		D.0	0	
	2 Private Passenger Auto Liability			0 0	0.0		0.0		0.0		0.0	0	
	4 Commercial Auto Liability			0	0.0		0.0		0.0		0.0		
	Private Pass. Auto Physical Damage			0	0.0				0.0		0.0	0	
	Commercial Auto Physical Damage		D.O	0	0.0				0.0				
	Aircraft (all perils)		D.O						0.0				
22. 23.	Fidelity		D.O						0.0				
23.	Fidelity		D.O	0					0.0				
24.	,		D.O		0.0				0.0			0	
					0.0						D.O	0	
27.	Boiler and Machinery		D.O	0					0.0		D.O	V	0.0
28.	Credit		D.O		0.0				0.0		D.O		
29.	International		0.0	^	. 0.0		0.0		0.0		0.0	V	0.0
30.	Warranty	0	0.0		0.0	ſ	0.0	0	0.0		0.0		0.0
34.	Aggregate write-ins for Other Lines of Business		D.O	0	0.0			0	0.0	0	D.O	0	0.0
35.	TOTAL (Lines 1 through 34)	U	0.0	0	0.0	0	0.0	0	0.0	U	0.0	U	0.0
	DETAILS OF WRITE-INS												
3401.													
3402.													
3403.									[
3498.	Summary of remaining write-ins for Line 34 from overflow page	0	D.O	0		Ć	0.0	0	0.0	0	D.O	C	0.0
3499.	TOTALS (Lines 3401 thru 3403 plus 3498) (Line 34 above)	0	0.0	0		0		0	0.0	0	0.0	Ő	

CONFIDENTIAL PHH BOGANSKY CFPB 003298

OVERFLOW PAGE FOR WRITE-INS

CONFIDENTIAL PHH BOGANSKY CFPB 003299

2014-CFPB-00%210306222008285004100eH33 of 196

SUPPLEMENTAL EXHIBIT FOR THE YEAR 2008 OF THE Atrium Insurance Corporation

SUPPLEMENTAL INVESTMENT RISKS INTERROGATORIES

For The Year Ended December 31, 2008

(To Be Filed	by April 1)	
--------------	-------------	--

OF The Atrium Insur	ance Corporati	on			
Address (City, State	and Zip Code)	New York, NY 10020			
NAIC Group Code	0000	NAIC Company Code	10362	Employer's ID Number	52-1936400

The Investment Risks Interrogatories are to be filed by April 1. They are also to be included with the Audited Statutory Financial Statements.

Answer the following interrogatories by reporting the applicable U. S. dollar amounts and percentages of the reporting entity's total admitted assets held in that category of investments.

1.	Reporting entity's total admitted assets as reported on Page 2 of this annual statement
2.	Ten largest exposures to a single issuer/borrower/investment.

	1	2	3	4	
	Issuer	Description of Exposure	Amount	Percentage of Total Admitted Assets	_
2.01			\$ 	0.0	%
2.02			\$ 	0.0	%
2.03			\$ 	0.0	%
2.04			\$ 	0.0	%
2.05			\$ 	0.0	%
2.06			\$ 	0.0	%
2.07			\$ 	0.0	%
2.08			\$ 	0.0	%
2.09			\$ 	0.0	%
2.10			\$ 		%

3. Amounts and percentages of the reporting entity's total admitted assets held in bonds and preferred stocks by NAIC rating.

	Bonds	1	2			Preferred Stocks	3	4	
3.01	NAIC-1	\$0	0.0	%	3.07	P/RP-1	\$ 	٥. ۵	%
3.02	NAIC-2	\$0	0.0	%	3.08	P/RP-2	\$ 	0.0	%
3.03	NAIC-3	\$0	.0.0	%	3.09	P/RP-3	\$ 	0.0	%
3.04	NAIC-4	\$0	.0.0	%	3.10	P/RP-4	\$ 		%
3.05	NAIC-5	\$0	.0.0	%	3.11	P/RP-5	\$ 		%
3.06	NAIC-6	\$0		%	3.12	P/RP-6	\$ 	0.0	%

4. Assets held in foreign investments:

4.01	Are assets held in foreign investments less than 2.5% of the reporting entity's total admitted assets?	Yes [] N	l o []
4.02	Total admitted assets held in foreign investments,		0.0	%	
4.03	Foreign-currency-denominated investments		0.0	%	
4.04	Insurance liabilities denominated in that same foreign currency		0.0	%	

If response to 4.01 above is yes, responses are not required for interrogatories $5-10. \label{eq:stable}$

SUPPLEMENTAL INVESTMENT RISKS INTERROGATORIES (cont.)

5. Aggregate foreign investment exposure categorized by NAIC sovereign rating:

		<u></u>	2	
Countries rated NAIC-1	\$			%
Countries rated NAIC-2	s			%
Countries rated NAIC-3 or below	\$			%
	Countries rated NAIC-2	Countries rated NAIC-2	Countries rated NAIC-2	Countries rated NAIC-2 \$

6. Largest foreign investment exposures by country, categorized by NAIC sovereign rating:

		1	2	-
	Countries rated NAIC-1:			
6.01	Country 1:	\$		%
6.02	Country 2:	\$	0.0	%
	Countries rated NAIC-2:			
6.03	Country 1:	\$		%
6.04	Country 2	\$	0.0	%
	Countries rated NAIC-3 or below:			
6.05	Country 1:	\$		%
6.06	Country 2:	\$		%
		1	2	

8. Aggregate unhedged foreign currency exposure categorized by the country's NAIC sovereign rating:

7.

		1	2	2
8.01	Countries rated NAIC-1	S		%
8.02	Countries rated NAIC-2	\$		%
8.03	Countries rated NAIC-3 or below	\$	0.0	%

9. Largest unhedged foreign currency exposures by country, categorized by the country's NAIC sovereign rating:

	Countries	rated NAIC-1:	1	2	-
9.01	Country		s		%
9.02	Country:				%
	Countries	rated NAIC-2:			
9.03	Country:		\$		%
9.04	Country:		\$.0.0	%
	Countries	rated NAIC-3 or below:			
9.05	Country:		\$		%
9.06	Country:		\$	0.0	%

10. Ten largest non-sovereign (i.e. non-governmental) foreign issues:

_	1 Issuer	2 NAIC Rating	3	4	
10.01		s		0.0	%
10.02					%
10.03		\$			%
10.04		\$		0.0	%
10.05		\$			96
10.06		\$		0.0	%
10.07		\$		0.0	%
10.08		\$			%
10.09		\$\$			%
10.10		\$			%

SUPPLEMENTAL INVESTMENT RISKS INTERROGATORIES (cont.)

11. Amounts and percentages of the reporting entity's total admitted assets held in Canadian investments and unhedged Canadian currency exposure: sets held in Canadian investments less than 2.5% of the reporti a ontitu's total admitted

		ana annoagoa eanaanan oanon	o, onpodaron							
11.01	1 Are assets held in Canadian investments less than 2.5% of the reporting entity's total admitted assets?									
	If response to 11.01 is yes, detail is not required for the remainder of Interrogatory 11									
		1	2							
11. 0 2	Total admitted assets held in Canadian Investments	\$		%						
11.03	Canadian-currency-denominated investments	\$	0.0	%						
1 1.0 4	Canadian-denominated insurance liabilities	\$		%						
11. 0 5	Unhedged Canadian currency exposure	\$.0.0	%						

12. Report aggregate amounts and percentages of the reporting entity's total admitted assets held in investments with contractual sales restrictions.

12.01 Are assets held in investments with contractual sales restrictions less than 2.5% of the reporting entity's total admitted assets?									
If response to 12.01 is yes, responses are not required for the remainder of Interrogatory 12.									
	1	2	3	-					
12.02	Aggregate statement value of investments with contractual sales restrictions	\$	0.0	%					
	Largest 3 investments with contractual sales restrictions:								

12.03	\$ %
12.04	\$ %
12.05	\$ %

13. Amounts and percentages of admitted assets held in the ten largest equity interests:

13.01 Are assets held in equity interest less than 2.5% of the reporting entity's total admitted assets	Yes [] No []
If response to 13.01 above is yes, responses are not required for the remainder of Interrogatory 13.	

	1	2	3	
	Name of Issuer			-
13.02		\$ 		%
13.03		\$ 	0.0	%
13.04		\$ 	0.0	%
13.05		\$ 	0.0	%
13.06		\$ 	0.0	%
13.07		\$ 		%
13.08		\$ 		%
13.09		\$ 		%
13.10		\$ 	0.0	%
13.11		\$ 	0.0	%

\$

\$

\$

..... \$

\$

\$

SUPPLEMENTAL INVESTMENT RISKS INTERROGATORIES (cont.)

14.01 Are	assets held in nonaffiliated, privately placed equities less than 2.5% of the reporting entity's tol	tal admitted assets?	Yes [] No [
lf re	esponse to 14.01 above is yes, responses are not required for the remainder of Interrogatory 14	k.	
	1	2	3
14.02	Aggregate statement value of investments held in nonaffiliated, privately placed equities	\$	
	Largest 3 investments held in nonaffiliated, privately placed equities:		
14.03		\$	
14.04		\$	
14.05		\$	
	ounts and percentages of the reporting entity's total admitted assets held in general partnership		Vec E I No E
	assets held in general partnership interests less than 2.5% of the reporting entity's total admitt	ed assets?	
lf re	esponse to 15.01 is yes, responses are not required for the remainder of Interrogatory 15.		
	1	2	3
15.02	Aggregate statement value of investments held in general partnership interests	\$	
	Largest 3 investments with contractual sales restrictions:		
15.03		\$	
15.04		\$	
15.05		\$	
	ounts and percentages of the reporting entity's total admitted assets held in mortgage loans:		
	mortgage loans reported in Schedule B less than 2.5% of the reporting entity's total admitted a		Yes [] No [
lf re	esponse to 16.01 above is yes, responses are not required for the remainder of Interrogatory 16	and Interrogatory 17.	
	1	2	3
	Type (Residential, Commercial, Agricultural)		
16.02			
16.03			
16.04		\$	

16.05

16.06 16.07

16.08

16.09 16.10

16.11

0.0 %

.0.0 %

0.0 %

0.0 %

i and

SUPPLEMENTAL INVESTMENT RISKS INTERROGATORIES (cont.)

Amount and percentage of the reporting entity's total admitted assets held in the following categories of mortgage loans:

		LU	di la	
16,12	Construction Loans	\$ 		%
16.13	Mortgage loans over 90 days past due	\$ 		%
16.14	Mortgage loans in the process of foreclosure	\$ 		%
16.15	Mortgage loans foreclosed	\$ 		%
16.16	Restructured mortgage loans	\$ 		%

17. Aggregate mortgage loans having the following loan-to-value ratios as determined from the most current appraisal as of the annual statement date:

			Reside				Commerc				ricultural	
	Loan-to-Value			2	(3	4		5	6	-
7.01	above 95%	\$			%	\$			%	\$		%
7.02	91% to 95%	\$			%	\$			%	\$		96
7.03	81% to 90%	\$		0.0	%	\$		0.0	%	s	0.0	%
7.04	71% to 80%	\$			%	\$		0.0	%	\$.0.0	%
7.05	below 70%	\$			%	\$			%	\$		%
18.01	Are assets held in re	al estate	reported less that	n 2.5% of the repo	rting	entity	in each of the five larg 's total admitted asset fer of Interrogatory 18	s?		eal estate:	Yes [] No	1
	Largest five investm	ients in a	ny one parcel or g	group of contiguou Description	s par	rcels c	f real estate.			2	3	
18.02				4				0	\$	4	0.0	
18.03									\$		0.0	
18.04	(\$			
18.05 18.06									ŝ			
10.01			1999 - 1997 - 1998 - 1997 - 1998 - 1998 - 1998 - 1998 - 1998 - 1998 - 1998 - 1998 - 1998 - 1998 - 1998 - 1998 -							mezzanine real estate		
10.01	Are assets held in in	nvestmen	nts held in mezzar	nine real estate loa	ns le	ess that	n 2.5% of the reportin	g entity's total a	dmitt	ed assets?	Yes [] No	1
ł	f response to 19.01 a	above is t	yes, responses an	e not required for t	he re	emain	ler of Interrogatory 19	К.,				
19.02	Aggregate stateme	ent value	of investments he	eld in mezzanine re	sal es	state k	oans:		\$		0.0	
	Largest three invest	ments he	eld in mezzanine r	real estate loans:								
				Description								
				1						2	3	
19.03 19.04				1					\$	2	3	×,

SUPPLEMENTAL INVESTMENT RISKS INTERROGATORIES (cont.)

20. Amounts and percentages of the reporting entity's total admitted assets subject to the following types of agreements:

		A	1ear-end				At End of Each Qua	ner	
		1	2		1st Quar 3	ter	2nd Quarter 4	3rd Quarter 5	
20.01	Securities lending agreements (do not include assets held as								
	collateral for such transactions)	\$		%	\$		\$	\$	11 and 4
20.02	Repurchase agreements	\$		%	\$		\$	\$\$	
20.03	Reverse repurchase agreements	\$		%	\$		\$	\$	
20.04	Dollar repurchase agreements	\$.0.0	%	\$		\$	\$	
	Dollar reverse repurchase				- Sentra to Antera		the Charles and the second	A DATE OF A	
	agreements	\$		%	\$		\$	\$	
21.	Amounts and percentages of the rep	orting entily's lotal ad			ched to other fi	nancia			
			Owne	<u>io</u>	22		2 VVII	itten	
			12		2		3	4	
21.01	Hedging		\$			%	\$	0.0	%
21.02	Income generation		\$		0.0	%	\$	0.0	%

22. Amounts and percentages of the reporting entity's total admitted assets of potential exposure for collars, swaps, and forwards:

s

	At Ye	ar-end			At End of Each Quarter	
		0		1st Quarter	2nd Quarter	3rd Quarter
	-				4	
2.01 Hedging	\$	0.0	%	\$	\$	\$
2.02 Income generation	\$	0.0	%	\$	\$	\$
2.03 Replications	\$	0.0	%	\$	\$	\$
2.04 Other	\$	0.0	%	\$	\$	\$

23. Amounts and percentages of the reporting entity's total admitted assets of potential exposure for futures contracts:

21.03 Other

		At Ye	ear-end			- 3	At End of Each Quarter		
					1st Qtr		2nd Qtr		3rd Qtr
		<u> </u>	2		3	-	4	-	5
23.01	Hedging	\$		s		\$		\$	
23.02	Income generation	\$.0.0 %	\$		\$		\$	
23.03	Replications	\$	0.0 %	s	5 6 000 00000000000000000000000000000000	\$	Samaanaa	\$	
23.04	Other	\$	0.0 %	\$		\$		\$	

10362200831000000

ХХХ

SUPPLEMENTAL EXHIBIT FOR THE YEAR 2008 OF THE Atrium Insurance Corporation

LONG-TERM CARE (LTC) EXPERIENCE REPORTING FORM - A NATIONWIDE EXPERIENCE PART 1 – LTC INSURANCE EXPERIENCE BY CALENDAR DURATION (TO BE FILED BY APRIL 1)

VAIC Group Code 0000				(TO BE FILED BY AF	RIL 1)			NAIC Company Code	10362
	1	2	3	4	5	6	7	8	9
			_		L		Change in Policy (Active		
			Earned Premiums by		R serve for Incurred but		Life) Reserves Over the	Anticipated Calendar	
Calendar Duration	Policy Form	First Year Issued	Duration	no red an Part	Jnpaid	Total Incurred Claims	Experience Period	Duration Loss Percentage	Number of Insured Liv
0						0			
	XXX	XXX				0			
2	XXX	XXX				······0			
	XXX					······0			
						ó		•	
	XXX					ó		•	
10+	XXX	XXX		0	0	0		1004	
otal Calendar Year	Actual Loss Percentage (Col. 6/Col. 3		0		0	0	0	0.0	
0	1	2	3	4	5	6	1	8	9
	1	2	3	4	5	6	7	8	9
	2007								
······	XXX XXX	XXX	+				•	•	
······									
10+	XXX	XXX							
otal Calendar Year		-						XXX	
olicy Form - Calendar Year (a) A	Actual Loss Percentage (Col. 6/Col. 3); (b)	Anticipated Loss Percentage	(see Instruction Form A Ite	m 9)	(c) Actual to Anticipated Los	s Percentage (a/b)		
	1	2	3	4	5	6	7	8	9
0									
	XXX	XXX							
2	XXX	XXX	1		1	1	1		
			***************************************		•				
		XXXXXX							

5-9

10+

XXX

XXX

XXX

XXX

CONFIDENTIAL PHH BOGANSKY CFPB 003306

10362200831000000

SUPPLEMENTAL EXHIBIT FOR THE YEAR 2008 OF THE Atrium Insurance Corporation

LONG-TERM CARE (LTC) EXPERIENCE REPORTING FORM - A (Continued)

Part 2 - LTC INSURANCE EXPERIENCE BY LINE OF BUSINESS

	1 Earned Promiums	2	3 Reserve for	4
	EDurion	mcurred and Paid	Incurred But Unpaid	Total Incurred Claims
1. Individual			S	
2. Group direct response				0
3. Other group			Construction and the second	0
4. Total (sum Lines 1 to 3)	0	0	0	0

Part 3 - EXPERIENCE FOR PRODUCTS PROVIDING LTC INSURANCE OTHER THAN ON A STAND ALONE BASIS

	Premiums and	Annuity Considerations	Benefits		
	NONE	2 Long-Term Care Benefit Component	3 Total	4 Applied to Provide Long- Term Care Benefits	
A. Products Providing LTC Benefits With Distinct LTC Premiums 1. Individual Life	NUNE				
2. Individual – Annuity 3. Individual – Disability		• · · · · · · · · · · · · · · · · · · ·			
4. Individual – Other 5. Group – Life					
6. Group – Annuity					
7. Group Disability 8. Group Other					
8. Products Providing LTC Benefits Without Distinct LTC Premiums 1. Individual – Life					
2. Individual – Annuity 3. Individual – Disability					
4. Indwidual – Other 5. Group – Life					
3. Group Annuity					
7 Group Disability 8. Group Other					

CONFIDENTIAL PHH BOGANSKY CFPB 003307

10362200832000000

SUPPLEMENTAL EXHIBIT FOR THE YEAR 2008 OF THE Atrium Insurance Corporation

AIC Group Code 0000			(TO BE FILED BY APR	L 1)			NAIC Company Code	10362
	1	2	3	4	5 Anticipated Earned	6	7	8
Calendar Duration	Policy Form	First Year Issued		A ruar mourred Claims	Premium	Anticipated Incurred Claim	Policy Reserves	Number of Insured Lives
1	XXX	XXX						
2	XXX	XXX						
3	XXX	XXX						
	XXX	XXX						
5-9	XXX	XXX.						
10+	XXX	XXX		Contraction of the second s	conversion account of any provident of			
umulative Total		and the second of the second	0	0	XXX	XXX	XXX	XXX
blicy Form - Cumulative (a) Actual Los	s Percentage (Col. 4/Col. 3)	0.0 ; (b) Anticipated Loss Percentage (s	ee Instruction Form B Items	9 and 10)	(c) Actual to Anticip	ated Loss Percentage (a/b)		
	3	2	3	4	5	6	7	8
0	unar unar							a <u>ha na aona</u> 100 ilana ao amin'
2	XXX XXX	XXX XXX					ni	
3	XXX	xxx						
5-9	XXX	XXX						
10+	XXX	XXX						
umulative Total					XXX	XXX	XXX	XXX
olicy Form - Cumulative (a) Actual Los	s Percentage (Col. 4/Col. 3)	; (b) Anticipated Loss Percentage (s	ee Instruction Form B Items	9 and 10)		ated Loss Percentage (a/b)		-
	1	2	3	4	5	6	7	8
0								
1		XXX						
2	XXX	XXX						
3	XXX	XXX						
4	XXX	XXX						
5-9								
10+ umulative Total	XXX	XXX			XXX	XXX	XXX	XXX
				A	XXX	222		111

	3	4	5	6	1	8
1. Individual		1	XXX	XXX	XXX	XXX
2. Group direct response			XXX	XXX	XXX	XXX
3. Other group			XXX	XXX	XXX	XXX
4. Total (sum Lines 1 to 3)		0	XXX	XXX	XXX	XXX
5. Actual total reported experience through statement year			XXX	XXX	XXX	XXX
6. Actual total reported experience through prior year			XXX	XXX	XXX	XXX
7. Calendar year reported experience (Lines 5 minus 6)	0	0	XXX	XXX	XXX	XXX
e: a Mas experience prior to 1991 used in propering this form? Vec [] No []	- 22	10 V		S	30	76

e: a. Was experience prior to 1991 used in preparing this form? Yes [] No [] b. If yes, indicate the calendar years that were included:

320

10362200833000000

SUPPLEMENTAL EXHIBIT FOR THE YEAR 2008 OF THE Atrium Insurance Corporation

NAIC Group Code 0000		00110	(TO BE FILED BY APR				NAIC Company Code	a 10362
	1	2	3	4	5 Anticipated Earned	6	7	8
Calendar Duration	Policy Form	First Year Issued		A mai mourred Claims	Premium	Anticipated Incurred Claim	Policy Reserves	Number of Insured Live
0								
1	XXX	XXX						
2	XXX	XXX			117			······
3	XXX	XXX						
4	XXX	XXX						
5-9	XXX	XXX						
10+	XXX	XXX			Contraction of the second second			
Cumulative Total	202	000	0	0	XXX	XXX	XXX	XXX
Policy Form - Cumulative (a) Actual Los	s Percentage (Col. 4/Col. 3)		ee Instruction Form C Items			ated Loss Percentage (a/b)	.0.0	000
							7	
	1	2	3	4	5	6	1	8
0	2002	999						
		XXX						
5-9	XXX	XXX						
10+	XXX	XXX				c) 000000 000		
Cumulative Total					XXX	XXX	XXX	XXX
Policy Form - Cumulative (a) Actual Los	s Percentage (Col. 4/Col. 3)	; (b) Anticipated Loss Percentage (se	ee Instruction Form C Items	9 and 10)	(c) Actual to Anticip	ated Loss Percentage (a/b)	aine meant ann anns	
	1	2	3	4	5	6	7	8
0					2.0511			
1	XXX	XXX						
2	XXX	XXX						
3	XXX	XXX			and the second se			
4	XXX	XXX						
5-9	XXX	XXX						
10+	XXX	XXX						
Cumulative Total	000	000	2.	Ŷ	XXX	XXX	XXX	XXX
Policy Form - Cumulative (a) Actual Los	a Bereastana (Cal. 4(Cal. 2)	; (b) Anticipated Loss Percentage (se	an Instruction Form C Itoms	0 and 10)		ated Loss Percentage (a/b)	1001	
-bidy Form - Cumulative (a) Actual Los	s Percentage (Col. 4/Col. 5)	, (b) Anicopated coss Percentage (se	ee mstruction Form C nems	s and TO	(c) Actual to Anticip	ated Loss Percentage (avb)		
n			3	4	5	6	7	8
1. Individual			5	4	XXX	XXX	XXX	× × × × × × × × × × × × × × × × × × ×
Group direct response					XXX	XXX	X00X	XXX
Other group					XXX	XXX	XXX	XXX
Total (sum Lines 1 to 3)				0	XXX	XXX	XXX	XXX

INUN

XXX

XXX XXX

XXX

XXX XXX

XXX

XXX XXX

7. Calendar year reported experience (Lines 5 minus 6)
 Note: a. Was experience prior to 1991 used in preparing this form? Yes [] No []
 b. If yes, indicate the calendar years that were included:

5. Actual total reported experience through statement year

6. Actual total reported experience through prior year

CONFIDENTIAL PHH BOGANSKY CFPB 003309

XXX

XXX XXX

10362200836000000

SUPPLEMENTAL EXHIBIT FOR THE YEAR 2008 OF THE Atrium Insurance Corporation

MEDICARE SUPPLEMENT INSURANCE EXPERIENCE EXHIBIT

For The Year Ended December 31, 2008 (To Be Filed by March 1)

FOR THE STATE OF

NAIC Group Code Address (City, State and Zip Code) , Person Completing This Exhibit Title

NAIC Company Code

1	2	3	4	5	6	7	8	9	10			Through 2005			Policies Issued in :		
										11		d Claims	14	15	Incurred	Claims	18
											12	13			16	17	1
Compliance with OBRA	Policy Form	Standardized Medicare Supplement Benefit Plan	Medicare Select	Plan Character- istics	Date Approved	Date Approval Withdrawn	Date Last Amended	Date Closed	Policy Marketing Trade Name	Premiums Earned	Amount	Percent of Premiums Earned	Number of Covered Lives	Premiums Earned	Amount	Percent of Premiums Earned	Number of Covered Lives
																	í
0199999 To	otal Experience or	n Individual Po	licies							0	0	0.0	0	0	0	0.0	1
																	1
																	1
																	4
							l										ł
																	ſ
																	1
																	1
																	ł
																	1
																	1
																	4
								N	ION								ł
																	1
																	4
																	1
								L									ł
																	t
																	1
							L										l
0299999 To	otal Experience or	Group Policie	s							0	0	0.0	0	0	0	0.0	i
									GENERAL INTERROGAT	ORIES							
1. If resp	onse in Column 1	is no, give cor	nplete and full de	tails:													
			•														

Claims address and contact person provided to the Secretary of Health and Human Services as required by 42 U.S.C. 1395ss(c)(3)(E) for this state.
 2.1 Address:
 2.2 Contact Person and Phone Number:
 2.2 Contact Person and Phone Number:

Billing address and contact person for user fees established under 41 U.S.C. 1395u(h)(3)(B).
 3.1 Address:

3.2 Contact Person and Phone Number:

4. Explain any policies identified above as policy type "O".

Medicare Part D Coverage Supplement

10362200838500000

PREMIUMS ATTRIBUTED TO PROTECTED CELLS EXHIBIT

For The Year Ended December 31, 2008

(To Be Filed by March 1)

28. Credit				NAIC G	oup Code	NAIC	Company Code		Employer's ID Nu	mber					
Lis of Bulanes Attibuide Pair Current Year Current Year Pair				Prem	niums				Losses				Loss Adjustm	ent Expenses	
Like of Butliness Antropiced Prior Year Current Year Pande Application of the Prior Year Insurrent Pand Current Year Prior Year Prior Year Prior Year Pande Pande Prior Year Prior Year <th< td=""><td></td><td></td><td>1</td><td>2</td><td>3</td><td>4</td><td>5</td><td>U</td><td>Inpaid December 3</td><td>1</td><td>9</td><td>10</td><td>Unpaid De</td><td>cember 31</td><td>13</td></th<>			1	2	3	4	5	U	Inpaid December 3	1	9	10	Unpaid De	cember 31	13
1 File File <t< th=""><th></th><th></th><th></th><th></th><th></th><th></th><th></th><th>Adjusted or in</th><th>Incurred But</th><th>-</th><th>]</th><th></th><th>11</th><th>12</th><th></th></t<>								Adjusted or in	Incurred But	-]		11	12	
1 Midd Ires 1 Reconstruct multip pell 1 Midd Ires 1 Midd Ires 1 Midd Ires 1 Reconstruct multip pell 1 Midd Ires 1 Midd Ires 1 Midd Ires 1 Midd Ires 1 Midd Ires 1 Midd Ires 1 Midd Ires 1 Midd Ires 1 Midd Ires 1 Midd Ires 1 Midd Ires 1 Midd Ires 1 Midd Ires 1 Midd Ires 1 Midd Ires 1 Midd Ires 1 Midd Ires 1 Midd Ires 1 Midd Ires 1 Midd Ires 1 Midd Ires 1 Midd Ires 1 Midd Ires 1 Midd Ires 1 Midd Ires 1 Midd Ires 1 Midd Ires 1 Midd Ires 1 Midd Ires 1 Midd Ires 1 Midd Ires 1 Midd Ires 1 Midd Ires 1 Midd Ires 1 Midd Ires 1 Midd Ires 1 Midd Ires 1 Midd Ires 1 Midd Ires 1 Midd Ires 1 Midd Ires 1 Midd Ires 1 Midd Ires 1 Midd Ires 1 Midd Ires 1 Midd Ires 1 Midd Ires 1 Midd Ires 1 Midd Ires 1 Midd Ires 1 Midd Ires 1 Midd Ires 1 Midd Ires 1 Midd Ires 1 Midd Ires 1 Mi		Line of Business	Attributed	Prior Year	Current Year	Earned Premium	Paid	Process	Not Reported	Prior Year Total	Incurred	Paid	Current Year	Prior Year	Incurred
a persones multiplent	1.														
former smultiple performance former smultipert former smultiple pe		Allied lines													
6 Commercial multiple pref	3.														
6 Morage guardy	4.														
8 Orean marker Image marker Image marker 11 Model map active - excurrence Image marker Image marker 12 Entitylasker Image marker Image marker 13 Model map active 1 and wath Image marker Image marker 14 Model map active 1 and wath Image marker Image marker 15 Other active 1 and wath Image marker Image marker 16 Other active 1 and wath Image marker Image marker 17 Other active 1 and wath Image marker Image marker 18 Very active 1 and wath Image marker Image marker 19 Other active 1 and wath Image marker Image marker 19 Other active 1 and wath Image marker Image marker 19 Other active 1 and wath Image marker Image marker 19 Other active 1 and wath Image marker Image marker 19 Other active 1 and wath Image marker Image marker 19 Other active 1 and wath Image marker Image marker 10 Other active 1 and wath <td>5.</td> <td>Commercial multiple peril</td> <td>•••••</td> <td></td> <td></td> <td></td> <td></td> <td>••••••</td> <td></td> <td></td> <td></td> <td></td> <td>•••••••</td> <td></td> <td></td>	5.	Commercial multiple peril	•••••					••••••					•••••••		
0 Index matter Index matter Index matter 11 Modela inspiration - continue Index matter Index matter 12 Entity out inspiration - continue Index matter Index matter 13 Grop accient and health (grop and individual) Index matter Index matter 14 Condit accient and health (grop and individual) Index matter Index matter 14 Condit accient and health (grop and individual) Index matter Index matter 15 Condit accient and health (grop and individual) Index matter Index matter 15 Product balanty - continue Index matter Index matter 16 Worker's comparation Index matter Index matter 17 Other labily - continue Index matter Index matter 18 12 Product balanty Index matter Index matter 19 12 Product balanty Index matter Index matter 19 12 Product balanty Index matter Index matter 19 12 Product balanty Index matter Index matter 10 10	6.	Mortgage guaranty											••••••		
10 Finencial galanty	8.	Ocean marine													
111 Medical migratice - dimensade			•••••												
112 Medical majpratice - damins made		Financial guaranty													
12 Earhyueke Image: Certe and early (group and individual) 13 Group accelent and hearly (group and individual) 14 Credit accelent and hearly (group and individual) 15 Other lacitity - contreme 17 Other lacitity - contreme 18 Poducts lability - contreme 19 Other lacitity - contreme 10 Other lacitity - contreme 11 Other lacitity - contreme 12 Poducts lability - contreme 13 Poducts lability - contreme 14 Poducts lability - contreme 15 Poducts lability - contreme 16 Poducts lability - contreme 17 Atto physical contrage 17 Atto physical contrage 18 Poducts lability - contreme 19 Early and thet 19 Early and thet <td></td>															
31 Group accident and health Crow accident and health 41 Credit accident and health Credit accident and health 52 Other accident and health Credit accident and health 72 Other accident and health Credit accident and health 72 Other accident and health Credit accident and health 73 Other accident and health Credit accident		iviedical maipractice claims-made				······									
14 Credit accodem and health (group and individual).	12.	Earthquake													
15 Other accident and health	13.	Group accident and health	••••••			······	k								
16 Worker's compension			••••••			·····									•••••••
11 Other lability - courrence			••••••			•••••		· · · · · · · · · · · · · · · · · · ·							••••••
172 Other liability - claims-made															
18.1 Products lability - course e													+		
18.2 Products lability - claims-made	10.4	Other hability - claims-made													+
19.1/9 2. Private passenger auto liability	10.1	Products liability - occurrence					+								+
19.3 (J.9.4 Commercial auto liability	10.1 10.2	Products nability - claims-made													
11 Auto physical damage															••••••
22 Aircraft (all peris)															
31 Fidelity															
24. Surety															
Burglary and theft	24														
27. Boller and machinery															
28. Credit	27.		••••••												
28. International International<	28.														
20. Wararty Wararty Image: Noproportional Assumed Property Image: Noproportional Assumed Proportional Assumed Property<	29.														
31. Reinsurance - Nonproportional Assumed Property															
32 Reinsurance - Nonproportional Assumed Liability.	31.	Paineuranea, Managementianal Assumed Dreparty													
33. Reinsurance - Nonproportional Assumed Financial			••••••												
Lines	33.														
34. Aggregate write-ins for other lines of business 0		Lines					<u> </u>								<u> </u>
35. TOTALS 0<	34.	Aggregate write-ins for other lines of business	0	0	0	0	0	0	0	0	0	0	0	0	
01	35.		0	0	0	0	0	0	0	0	0	0	0	0	C
02	2 101	DETAILS OF WRITE-INS													
03.	3401. 3402.						+			+	+		+		+
98. Summary of remaining write-ins for Line 34 from	3402. 3403.						+				+		+		+
overflow page000000	3403. 3498.	Cummers of remaining units ins for Line 24 from	••••••				+	••••••							+
99. Totals (Lines 3401 thru 3403 plus 3498) (Line 34	0490.	overflow page		0	0	0	0		0		0	0		0	
above) 0 0 0 0 0 0 0 0 0 0 0 0	3499.	Totals (Lines 3401 thru 3403 plus 3498) (Line 34													
		above)	0	0	0	0	0	0	0	0	0	0	0	0	

CFPB-PHH-00096484

PHH BOGANSKY CFPB 003312

CONFIDENTIAL



ANNUAL STATEMENT FOR THE YEAR 2008 OF THE Atrium Insurance Corporation

REINSURANCE ATTESTATION SUPPLEMENT

ATTESTATION OF CHIEF EXECUTIVE OFFICER AND CHIEF FINANCIAL OFFICER REGARDING REINSURANCE AGREEMENTS

The Chief Executive Officer and Chief Financial Officer shall attest, under penalties of perjury, with respect to all reinsurance contracts for which the reporting entity is taking credit on its current financial statement, that to the best of their knowledge and belief after diligent inquiry.

- (I) Consistent with SSAP No. 62—Property and Casualty Reinsurance, there are no separate written or oral agreements between the reporting entity (or its affiliates or companies it controls) and the assuming reinsurer that would under any circumstances, reduce, limit, mitigate or otherwise affect any actual or potential loss to the parties under the reinsurance contract, other than inuring contracts that are explicitly defined in the reinsurance contract except as disclosed herein;
- (II) For each such reinsurance contract entered into, renewed, or amended on or after January 1, 1994, for which risk transfer is not reasonably considered to be self-evident, documentation concerning the economic intent of the transaction and the risk transfer analysis evidencing the proper accounting treatment, as required by SSAP No. 62—Property and Casualty Reinsurance, is available for review;
- (III) The reporting entity complies with all the requirements set forth in SSAP No. 62-Property and Casualty Reinsurance; and
- (IV) The reporting entity has appropriate controls in place to monitor the use of reinsurance and adhere to the provisions of SSAP No. 62—Property and Casualty Reinsurance.

Any exceptions to the aforementioned shall be disclosed in the attestation and an explanation of the exceptions shall be attached to the attestation.

Exceptions

Signed: Chief Executive Officer

Mark Danah

Chief Financial Officer

CONFIDENTIAL PHH BOGANSKY CFPB 003313 CFPB-PHH-00096485 Reinsurance Summary Supplemental Filing

Schedule SIS

Schedule SIS II



Schedule SIS III



Schedule SIS IV

CONFIDENTIAL PHH BOGANSKY CFPB 003314 CFPB-PHH-00096486

SUPPLEMENT FOR DECEMBER 31, 2008 OF THE Atrium Insurance Corporation

Designate the type of health care providers reported on this page Physicians

Direct Perrular Direct Perrular 3 Anoth 4 Monunt Direct Losses 6 Anoth 7 Monunt Direct Losses 6 Anoth 7 Monunt 7 Monunt 1 Aukara AL -				•	Dimethe	D-id	5	Dissetters		
Sites, Etc.WittenEarnedAnountClaimsIncurredReportedClaimsNo1AlabaAX			Direct	Direct		4	Direct	6	7	8 Direct Losses
1 Alabama Al		States Etc.			Amount					Incurred But Not Reported
2 Autom Az	1		vviitten	Lameu	Amount	Claims	mouneu	Reported	Cialitis	Not Reported
3. Arcone AZ										
4 Advance AR										
6 Colorado CO										
6 Colorado CO										
7. Connecticul CT										
8. Detroving DE										
9. District of Columbia DC										
10 Florida FL										
11. Georgia GA	9.	District of Columbia DC								
12 Heading H<	10.	Florida								
12 Havaii H </td <td>11.</td> <th>Georgia</th> <td></td> <td></td> <td></td> <td></td> <td></td> <td></td> <td></td> <td></td>	11.	Georgia								
13 Idaho D Idaho D Idaho 14 Illinois L Idaho D Idaho 15 Indiana IN Idaho Idaho Idaho 16 Iora IA Idaho Idaho Idaho Idaho 16 Iora Idaho										
14 Illinois IL Illinois Illinois 15 Indiane IN Illinois Illinois 16 Iova IA Illinois Illinois 17 Kansas KS Illinois Illinois Illinois 18 Kortucky KY Illinois Illinois Illinois 20 Margan MA NOONEE Illinois Illinois 21 Margan MA NOONEE Illinois Illinois 21 Margan MA Illinois Illinois Illinois 23 Margan MA Illinois Illinois Illinois 24 Margan MA Illinois Illinois Illinois 25 Margan MA Illinois Illinois Illinois Illinois 25 Margan NM Illinois Illinois Illinois Illinois 26 Margan NM Illinois Illinois Illinois Illinois 27 Margan NM Illinois <										
15 Indiana IN IN IN 16 Iova IA IN IN 17 Karnasa KS IN IN IN 18 Kortucky KY IN IN IN 19 Louisiana LA IN IN IN IN 20 Maine ME IN IN IN IN IN 21 Masselusetts MA IN										
16 Iova IA 17 Kansas KS 18 Kortudy KY 19 Louisiana LA 20 Maine Maine 21 Marylund MO 22 Massachusetts MA 24 Minescla MN 25 Missingh MS 26 Missouri MO 27 Moraka NC 26 Missouri MO 27 Moraka NE 28 Nevada NV 29 Nevada NV 30 Nev Hampshire NH 31 Nev Koco NM 31 Nev Koco NM 31 Nev Koco NM 32 Nev Marko 31 Nev Koco NM 33 Nev York NV 40 Nth Chaola ND 36 Origon OR 37 Nev Markota <td< td=""><td></td><th></th><td></td><td></td><td></td><td></td><td></td><td></td><td></td><td></td></td<>										
17 Karnese KS Image: Constraint of the second										
18. Kortudy KY Kortudy Kortudy 19. Louisána LA Kortudy Kortudy 20. Marykond MO Kortudy Kortudy 21. Marykond MO Kortudy Kortudy 22. Marykond MO Kortudy Kortudy 23. Missiogin M Kortudy Kortudy 24. Marykond MO Kortudy Kortudy 25. Marykond MO Kortudy Kortudy 26. Missouri MO Kortudy Kortudy 27. Morkna NT Kortudy Kortudy 28. Marykoni NV Kortudy Kortudy 29. Marykoni NV Kortudy Kortudy 30. New Hampshire NH Kortudy Kortudy 31. New York Kortudy Kortudy Kortudy 33. New York Kortudy Kortudy Kortudy 34. Nortu Caroline NC Kortudy Kortudy 35. Kortu Dakola ND Kortudy Kortudy Kortudy 36. Origon OR Kortudy Kortudy										
19. Louisiana LA 20. Maine ME 21. Marsechuetts MA 23. Michigan MA 24. Massechuetts MA 25. Missessipil MS 26. Missessipil MS 27. Mortana MT 28. Nortana NV 29. Nevada NV 20. Nev Jampshine NV 29. Nevada NV 20. Nev Jampshine NI 21. Nev Jorsey NU 21. Nev Jorsey NU 22. Nev Metco NM 23. Nev Jorka NC 24. North Carolina ND 35. North Daktola ND 36. Orbio OH 37. North Daktola ND 38. Orgon OR 39. Pernsylvania PA 41. South Carolina SC 42. South Daktala SC 43. Ternessee TN 44. Texas TX 45. Vlah UT 46. Versitian UT 47. South Carolina SC 50. Vigninia									<u>+</u>	+
20. Maine ME NOORE Image: Constraint of the second o						•			+	+
1 Maryland MD 2 Messekuestis. MA 3 Michigan Mi 3 Missekuestis. MA 4 Missekuestis. MA 5 Missekuestis. MA 6 Missekuestis. MA 7 Moritana MT 8 Messekuestis. NV 9 Merada NV 9 Nevala NV 9 Nevala NV 10 Nev Hampshire NH 11 Nev Mersey NJ 12 Nev Mersey NJ 13 Nev Morico NM 13 Nev Morico NM 14 Neth Carolina NC 15 Neth Datola ND 16 Ohio OH Image: Carolina 17 Okahoma OK Image: Carolina 18 Otala SD Image: Carolina 19 Pennsylvaria PA Image: Carolina 10 Image: Carolina										
24 Minimesona MV 25 Mississippi MS 26 Mississippi MS 27 Montana MT 28 Nevoras NE 29 Nevada NV 20 Nevada NV 30 New Harosyon NH 31 New York NY 33 New York NY 34 North Carolina NC 35 North Carolina NC 36 Oriolo OH 37 Oktahorna OK 38 Orgon OR 39 Pennsylvania PA 41 South Carolina SC 42 South Dakola SD 43 Terase TX 44 Terase TX 45 Utan Utan 46 Verase TX 47 Virgina VA 48 Verase TX 49 Verase Utan 41 Torca									 	+
24 Minimesona MV 25 Mississippi MS 26 Mississippi MS 27 Montana MT 28 Nevoras NE 29 Nevada NV 20 Nevada NV 30 New Harosy NJ 31 New York NY 33 New York NY 34 North Carolina NC 35 North Carolina NC 36 Oriolo OH 37 Oktahorna OK 38 Orgon OR 39 Pennsylvania PA 41 South Carolina SC 42 South Dakda SD 43 Terase TX 44 Terase TX 45 Utan Utan 46 Verase TX 47 Virgina VA 48 Verase TX 49 Verase Utan 50 Virgin i										1
24 Minimesona MV 25 Mississippi MS 26 Mississippi MS 27 Montana MT 28 Nevoras NE 29 Nevada NV 20 Nevada NV 30 New Harosy NJ 31 New York NY 33 New York NY 34 North Carolina NC 35 North Carolina NC 36 Oriolo OH 37 Oktahorna OK 38 Orgon OR 39 Pennsylvania PA 41 South Carolina SC 42 South Dakda SD 43 Terase TX 44 Terase TX 45 Utan Utan 46 Verase TX 47 Virgina VA 48 Verase TX 49 Verase Utan 50 Virgin i	22.	Massachusetts							.	
24 Minimesona MV 25 Mississippi MS 26 Mississippi MS 27 Montana MT 28 Nevoras NE 29 Nevada NV 20 Nevada NV 30 New Harosy NJ 31 New York NY 33 New York NY 34 North Carolina NC 35 North Carolina NC 36 Oriolo OH 37 Oktahorna OK 38 Orgon OR 39 Pennsylvania PA 41 South Carolina SC 42 South Dakda SD 43 Terase TX 44 Terase TX 45 Utan Utan 46 Verase TX 47 Virgina VA 48 Verase TX 49 Verase Utan 50 Virgin i	23.	MichiganMI							.	
25. Mississippi MS									_	
26 Missouri MO										
27 Montana MT										
28 Nebraska NE						Ι			Ι	T
29. Nevda NV New Hampshire NH NH <td< th=""><th></th><th></th><th></th><th></th><th></th><th></th><th></th><th></th><th></th><th></th></td<>										
30. New Hampshire NH Image of the set			†						1	1
31. New Jersey NJ New Mexico NM <						t			†	1
33 New York NY Image: Constraint of the second secon										1
33 New York NY North Carolina NC NC 34 North Dakola ND ND ND ND 35 North Dakola ND ND ND ND ND 36 Ohio OH ND ND ND ND ND 36 Ohio OH ND ND ND ND ND ND 37 Oklahoma OK ND									<u>+</u>	+
34. North Carolina NC North Dakola ND										
35 North Dakota ND			l						.	
35 North Dakota ND	34.	North Carolina NC								
36 Ohio OH Image: state of the st									.	
37. Oklahoma OK									_	
38. Oregon OR Image: Section of the sectin of the section of the section of the section of the										
39. Pensylvania PA PA </th <th></th>										
40. Rhode Island RI										
41. South Carolina SC										
42 South Dakola SD										
43. Tennessee TN										
44. Texas TX										
45. Utah UT UT Image: state of the state of th										
46. Vermont VT 47. Virginia VA 48. Washington WA 49. West Virginia WV 49. West Virginia WV 50. Visconsin W1 51. Wyoming WY 52. American Samoa AS 53. Guam GU 54. Puerto Rico PR 55. U.S. Virgin Islands VI 56. Northern Mariana Islands VI 57. Canada CN 58. Aggregate other alien OT 0 0 0 5801. O 5802. O 5803. O 5803. O 5804. O 5805. O 5806. O 5807 O 5808. O 5801. O 5802. O 5803. O 5804. O 5805. O 5806. O 5807. O 5808. O 5809.										
47. Virginia VA	45.	Utah UT								
48. Washington WA WA <td>46.</td> <th>Vermont</th> <td></td> <td></td> <td></td> <td></td> <td></td> <td></td> <td></td> <td></td>	46.	Vermont								
48. Washington WA WA <td>47.</td> <th>Virginia VA</th> <td></td> <td></td> <td></td> <td> </td> <td></td> <td></td> <td>.</td> <td></td>	47.	Virginia VA							.	
49. West Virginia WV. WV. <td></td> <th></th> <td></td> <td></td> <td></td> <td></td> <td></td> <td></td> <td>_</td> <td> </td>									_	
50. Wisconsin W1										
51. Wyoming WY						I			I	T
52 American Samoa AS									1	1
53. Guam GU						1			1	1
54. Puerto Rico PR						t			t	1
55. U.S. Virgin Islands VI									t	1
56 Northern Mariana IslandsMP									<u>+</u>	+
57. Canada CN										
58. Aggregate other alien OT 0 0 0 0 0 0 0 0 0 59. Totals 0									+	+
59. Totals 0 <th0< th=""><th></th><th></th><th></th><th></th><th></th><th></th><th></th><th></th><th></th><th></th></th0<>										
59. Totals 00	58.	Aggregate other alien OT						0		
DETAILS OF WRITE-INS Details of write-ins 5801.			0	0	0	0	0	0	0	0
5802. 5803. <td< th=""><th></th><th></th><th></th><th></th><th></th><th></th><th></th><th></th><th></th><th></th></td<>										
5803										
5898. Summary of remaining write-ins for Line 58 from overflow page 0										
Line 58 from overflow page000	5803.									
			0	0	0	0	0	0	0	0
5699. totals (Lines sout Timu sous plus 5898. 0 0 0		Totals (Lines 5801 thru 5803 plus								

2014-CFPB-00%2103062220084550000000001196

SUPPLEMENT FOR DECEMBER 31, 2008 OF THE Atrium Insurance Corporation

Designate the type of health care providers reported on this page Hospitals

		1	2	Direct Lo:	sses Paid	5	Direct Loss	ses Unnaid	8
		Direct	Direct	3	4	Direct	6	7	Direct Losses
		Premiums	Premiums	-	Number of	Losses	Amount	Number of	Incurred But
	States, Etc.	Written	Earned	Amount	Claims	Incurred	Reported	Claims	Not Reported
1.	Alabama AL								
2.	Alaska AK								
3.	Arizona AZ								
4.	Arkansas AR								
	California CA								
	Colorado								
	Connecticut CT								
	Delaware DE								
	District of Columbia DC								
	Florida FL								
	Georgia GA								
	Hawaii HI								
13.	Idaho ID								
	Illinois IL								
	Indiana IN								
	lowa IA								
	Kansas KS								
	Louisiana LA								
	Maine ME.								
									1
	Maryland MD Massachusetts MA								
				DN					1
	Michigan MI Minnesota MN								
	Mississippi MS								
	Montana MT								
	Nebraska								
	Nevada NV								
	New Hampshire								
	New Jersey NJ								
	New Mexico								
	New York NY								
34.	North Carolina NC								
	North Dakota ND								
	Ohio OH								
	Oklahoma OK								
	Oregon OR								
	Pennsylvania PA								
	Rhode Island RI								
	South Carolina SC								
	South Dakota								
43.	Tennessee TN								
44.	Texas								
	Utah UT								
	VermontVT								
	Virginia VA								
48.	Washington WA								
49.	West Virginia WV								
	Wisconsin WI								
	Wyoming WY								
	American Samoa AS								
	Guam								
	Puerto Rico								
	U.S. Virgin Islands VI								
56.	Northern Mariana Islands MP								
	Canada CN								
58.	Aggregate other alien OT	0	0	0	0	0	0	0	0
	Totals	0	0	0	0	0	0	0	0
	DETAILS OF WRITE-INS								
5801.									
5802.									
5803.									
5898.	Summary of remaining write-ins for								
	Line 58 from overflow page	0	0	0	0	0	0	0	0
5899.	Totals (Lines 5801 thru 5803 plus						_		
	5898) (Line 58 above)	0	0	0	0	0	0	0	0

SUPPLEMENT FOR DECEMBER 31, 2008 OF THE Atrium Insurance Corporation

Designate the type of health care providers reported on this page Other Health Care Professionals

		1	2	Direct Lo:	sses Paid	5	Direct Loss	ses Unnaid	8
		Direct	Direct	3	4	Direct	6	7	Direct Losses
		Premiums	Premiums	-	Number of	Losses	Amount	Number of	Incurred But
	States, Etc.	Written	Earned	Amount	Claims	Incurred	Reported	Claims	Not Reported
1.	Alabama AL								
2.	Alaska AK								
3.	Arizona AZ								
4.	Arkansas AR								
	California CA								
	Colorado								
	Connecticut CT								
	Delaware DE								
	District of Columbia DC								
	Florida FL								
	Georgia GA								
	Hawaii HI								
13.	Idaho ID								
	Illinois IL								
	Indiana IN								
	lowa IA								
	Kansas KS								
	Louisiana LA								
	Maine ME.								
									1
	Maryland MD Massachusetts MA								
				DN					1
	Michigan MI Minnesota MN								
	Mississippi MS								
	Montana MT								
	Nebraska								
	Nevada NV								
	New Hampshire								
	New Jersey NJ								
	New Mexico								
	New York NY								
34.	North Carolina NC								
	North Dakota ND								
	Ohio OH								
	Oklahoma OK								
	Oregon OR								
	Pennsylvania PA								
	Rhode Island RI								
	South Carolina SC								
	South Dakota								
43.	Tennessee TN								
44.	Texas								
	Utah UT								
	VermontVT								
	Virginia VA								
48.	Washington WA								
49.	West Virginia WV								
	Wisconsin WI								
	Wyoming WY								
	American Samoa AS								
	Guam								
	Puerto Rico								
	U.S. Virgin Islands VI								
56.	Northern Mariana Islands MP								
	Canada CN								
58.	Aggregate other alien OT	0	0	0	0	0	0	0	0
	Totals	0	0	0	0	0	0	0	0
	DETAILS OF WRITE-INS								
5801.									
5802.									
5803.									
5898.	Summary of remaining write-ins for								
	Line 58 from overflow page	0	0	0	0	0	0	0	0
5899.	Totals (Lines 5801 thru 5803 plus						_		
	5898) (Line 58 above)	0	0	0	0	0	0	0	0

SUPPLEMENT FOR DECEMBER 31, 2008 OF THE Atrium Insurance Corporation

Designate the type of health care providers reported on this page Other Health Care Facilities

Direct Perrular Direct Perrular 3 Anoth 4 Monunt Direct Losses 6 Anoth 7 Monunt Direct Losses 6 Anoth 7 Monunt 7 Monunt 1 Aukara AL -				•	Dimethe	D-id	5	Dissetters		
Sites, Etc.WittenEarnedAnountClaimsIncurredReportedClaimsNo1AlabaAX			Direct	Direct		4	Direct	6	7	8 Direct Losses
1 Alabama Al		States Etc.			Amount					Incurred But Not Reported
2 Autom Az	1		vviitten	Lameu	Amount	Claims	mouneu	Reported	Ciairiis	Not Reported
3. Arcone AZ										
4 Advance AR										
6 Colorado CO										
6 Colorado CO										
7. Connecticul CT										
8. Detroving DE										
9. District of Columbia DC										
10 Florida FL Image: Second Sec										
11. Georgia GA	9.	District of Columbia DC								
12 Heading H<	10.	Florida								
12 Havaii H </td <td>11.</td> <th>Georgia</th> <td></td> <td></td> <td></td> <td></td> <td></td> <td></td> <td></td> <td></td>	11.	Georgia								
13 Idaho D Idaho D Idaho 14 Illinois L Idaho D Idaho 15 Indiana IN Idaho Idaho Idaho 16 Iora IA Idaho Idaho Idaho Idaho 16 Iora Idaho										
14 Illinois IL Illinois Illinois 15 Indiane IN Illinois Illinois 16 Iova IA Illinois Illinois 17 Kansas KS Illinois Illinois Illinois 18 Kortucky KY Illinois Illinois Illinois 20 Margan MA NOONEE Illinois Illinois 21 Margan MA NOONEE Illinois Illinois 21 Margan MA Illinois Illinois Illinois 23 Margan MA Illinois Illinois Illinois 24 Margan MA Illinois Illinois Illinois 25 Margan MA Illinois Illinois Illinois Illinois 25 Margan NM Illinois Illinois Illinois Illinois 26 Margan NM Illinois Illinois Illinois Illinois 27 Margan NM Illinois <										
15 Indiana IN IN IN 16 Iova IA IN IN 17 Karnasa KS IN IN IN 18 Kortucky KY IN IN IN 19 Louisiana LA IN IN IN IN 20 Maine ME IN IN IN IN IN 21 Massebusetts MA IN										
16 Iova IA 17 Kansas KS 18 Kortudy KY 19 Louisiana LA 20 Maine Maine 21 Marylund MO 22 Massachusetts MA 24 Missachusetts MA 25 Missachusetts MA 26 Missachusetts MA 27 Massachusetts MA 28 Missachusetts MA 26 Missouri MO 27 Mortana MT 28 Mestaka NE 29 Nevada NV 30 Nev Mexico MM 31 Nev Mexico NM 32 Nevada NV 30 Nev Missouri NO 31 Nev Mexico NM 32 Nev Marshell Image: State										
17 Karnese KS Image: Constraint of the second										
18. Kortudy KY Kortudy Kortudy 19. Louisána LA Kortudy Kortudy 20. Marykond MO Kortudy Kortudy 21. Marykond MO Kortudy Kortudy 22. Marykond MO Kortudy Kortudy 23. Misiogin M Kortudy Kortudy 24. Marykond MO Kortudy Kortudy 25. Missoiri MO Kortudy Kortudy 26. Missoiri MO Kortudy Kortudy 27. Morkna NT Kortudy Kortudy 28. Mary Caru NU Kortudy Kortudy 29. Mary Caru NU Kortudy Kortudy 30. New Hargshire NH Kortudy Kortudy 31. New York NU Kortudy Kortudy Kortudy 33. New York NU Kortudy Kortudy Kortudy Kortudy 33. New York NU Kortudy Kortudy Kortudy Kortudy Kortudy 34. Nortudy NU Kortudy Kortudy Kortudy										
19. Louisiana LA 20. Maine ME 21. Marsechuetts MA 23. Michigan MA 24. Massechuetts MA 25. Missessipil MS 26. Missessipil MS 27. Mortana MT 28. Nortana NV 29. Nevada NV 20. Nev Jampshine NV 29. Nevada NV 20. Nev Jampshine NI 21. Nev Jorsey NI 21. Nev Jorsey NI 21. Nev Jorsey NI 23. Nev Jorkano NC 30. Nev Jampshine NC 31. Nev Jorsey NI 32. Nev Mission ND 33. Nev York ND 34. Korth Carolina ND 35. North Daktola ND 36. Ohio OH 37. Oklahoma OK 38. Orgon OR 39. Pernsylvania PA 41. South Carolina SC 42. South Daktala SD 43. Tennessee TN 44. Texasa									<u>+</u>	+
20. Maine ME NOORE Image: Constraint of the second o									+	+
1 Maryland MD 2 Messekuestis. MA 3 Michigan MI 2 Messekuestis. MA 3 Michigan MI 2 Messekuestis. MA 3 Michigan MI 4 Missessippi MS 5 Missessippi MS 6 Missessippi MS 7 Mortana MT 8 Nev Jampshire NH 9 Nev Hampshire NH 10 Nev Mersey NJ 11 Nev Mexico NM 12 Nev Mexico NM 13 Nev Mexico NM 14 Neth Carolina NC 15 Neth Datola ND 16 Ohio OH Image: Carolina 17 Okahoma OK Image: Carolina 18 Otala SD Image: Carolina Image: Carolina 19 Penneylvaria SD Image: Carolina Image: Carolina <td< td=""><td></td><th></th><td></td><td></td><td></td><td></td><td></td><td></td><td></td><td></td></td<>										
24 Minimesona MV 25 Mississippi MS 26 Mississippi MS 27 Montana MT 28 Nevoras NE 29 Nevada NV 20 Nevada NV 21 Nevada NV 20 Nevada NV 21 Nevada NV 22 Nevada NV 23 New Morico NM 23 New Morico NM 24 North Carolina NC 25 North Carolina NC 26 Orioo OH 37 Oktahorna OK 30 Orgon OR 31 Rovic Bland RI 41 Tocas TX 42 South Dakda SD 43 Terase TX 44 Tocas TX 45 Utan Utan 46 Verasington VA 47 Virgina									 	+
24 Minimesona MV 25 Mississippi MS 26 Mississippi MS 27 Montana MT 28 Nevoras NE 29 Nevada NV 20 Nevada NV 21 Nevada NV 20 Nevada NV 21 Nevada NV 22 Nevada NV 23 New Morico NM 23 New Morico NM 24 North Carolina NC 25 North Carolina NC 26 Orioo OH 37 Oktahorna OK 30 Orgon OR 31 Rovic Bland RI 41 Tocas TX 42 South Dakda SD 43 Terase TX 44 Tocas TX 45 Utan Utan 46 Verasington VA 47 Virgina										1
24 Minimesona MV 25 Mississippi MS 26 Mississippi MS 27 Montana MT 28 Nevoras NE 29 Nevada NV 20 Nevada NV 21 Nevada NV 20 Nevada NV 21 Nevada NV 22 Nevada NV 23 New Morico NM 23 New Morico NM 24 North Carolina NC 25 North Carolina NC 26 Orioo OH 37 Oktahorna OK 30 Orgon OR 31 Rovic Bland RI 41 Tocas TX 42 South Dakda SD 43 Terase TX 44 Tocas TX 45 Utan Utan 46 Verasington VA 47 Virgina	22.	Massachusetts							.	
24 Minimesona MV 25 Mississippi MS 26 Mississippi MS 27 Montana MT 28 Nevoras NE 29 Nevada NV 20 Nevada NV 21 Nevada NV 20 Nevada NV 21 Nevada NV 22 Nevada NV 23 New Morico NM 23 New Morico NM 24 North Carolina NC 25 North Carolina NC 26 Orioo OH 37 Oktahorna OK 30 Orgon OR 31 Rovic Bland RI 41 Tocas TX 42 South Dakda SD 43 Terase TX 44 Tocas TX 45 Utan Utan 46 Verasington VA 47 Virgina	23.	MichiganMI							.	
25. Mississippi MS									_	
26 Missouri MO										
27 Montana MT										
28 Nebraska NE						Ι			Ι	T
29. Nevda NV New Hampshire NH NH <td< th=""><th></th><th></th><th></th><th></th><th></th><th></th><th></th><th></th><th></th><th></th></td<>										
30. New Hampshire NH Image of the set			†						1	1
31. New Jersey NJ New Mexico NM <						t			†	1
33 New York NY Image: Constraint of the second secon										1
33 New York NY North Carolina NC NC 34 North Dakola ND ND ND ND 35 North Dakola ND ND ND ND 36 Ohio OH ND ND ND ND 37 Oklahoma OK ND ND ND ND ND 38 Oregon OR ND ND <t< th=""><th></th><th></th><th></th><th></th><th></th><th></th><th></th><th></th><th><u>+</u></th><th>+</th></t<>									<u>+</u>	+
34. North Carolina NC North Dakola ND										
35 North Dakota ND			l						.	
35 North Dakota ND	34.	North Carolina NC								
36 Ohio OH Image: constraint of the stand of t									.	
37. Oklahoma OK									_	
38. Oregon OR Image: Section of the sectin of the section of the section of the section of the										
39. Pensylvania PA PA </th <th></th>										
40. Rhode Island RI										
41. South Carolina SC										
42 South Dakola SD										
43. Tennessee TN										
44. Texas TX										
45. Utah UT UT Image: state of the state of th										
46. Vermont VT 47. Virginia VA 48. Washington WA 49. West Virginia WV 49. West Virginia WV 50. Visconsin W1 51. Wyoming WY 52. American Samoa AS 53. Guam GU 54. Puerto Rico PR 55. U.S. Virgin Islands VI 56. Northern Mariana Islands VI 57. Canada CN 58. Aggregate other alien OT 0 0 0 5801. O 5802. O 5803. O 5803. O 5804. O 5805. O 5806. O 5807 O 5808. O 5801. O 5802. O 5803. O 5804. O 5805. O 5806. O 5807. O 5808. O 5809.										
47. Virginia VA	45.	Utah UT								
48. Washington WA WA <td>46.</td> <th>Vermont</th> <td></td> <td></td> <td></td> <td></td> <td></td> <td></td> <td></td> <td></td>	46.	Vermont								
48. Washington WA WA <td>47.</td> <th>Virginia VA</th> <td></td> <td></td> <td></td> <td> </td> <td></td> <td></td> <td>.</td> <td></td>	47.	Virginia VA							.	
49. West Virginia WV. WV. <td></td> <th></th> <td></td> <td></td> <td></td> <td></td> <td></td> <td></td> <td>_</td> <td> </td>									_	
50. Wisconsin W1										
51. Wyoming WY						I			I	T
52 American Samoa AS									1	1
53. Guam GU						1			1	1
54. Puerto Rico PR						t			t	1
55. U.S. Virgin Islands VI									t	1
56 Northern Mariana IslandsMP									<u>+</u>	+
57. Canada CN										
58. Aggregate other alien OT 0 0 0 0 0 0 0 0 0 59. Totals 0									+	+
59. Totals 0 <th0< th=""><th></th><th></th><th></th><th></th><th></th><th></th><th></th><th></th><th></th><th></th></th0<>										
59. Totals 00	58.	Aggregate other alien OT						0		
DETAILS OF WRITE-INS Details of write-ins 5801.			0	0	0	0	0	0	0	0
5802. 5803. <td< th=""><th></th><th></th><th></th><th></th><th></th><th></th><th></th><th></th><th></th><th></th></td<>										
5803										
5898. Summary of remaining write-ins for Line 58 from overflow page 0										
Line 58 from overflow page000	5803.									
			0	0	0	0	0	0	0	0
5699. totals (Lines sout Timu sous plus 5898. 0 0 0 0 0		Totals (Lines 5801 thru 5803 plus								

SUPPLEMENT FOR DECEMBER 31, 2008 OF THE Atrium Insurance Corporation

Designate the type of health care providers reported on this page Medical Malpractice Policies

SUPPLEMENT "A" TO SCHEDULE T EXHIBIT OF MEDICAL MALPRACTICE PREMIUMS WRITTEN ALLOCATED BY STATES AND TERRITORIES

2. / 3. / 5. (6. (7. (8. 10. 11. (12. 13. 14.	States, Etc. Alabama AL Alaska AK	1 Direct Premiums Written	2 Direct Premiums Earned	Direct Los 3 Amount	4 Number of	5 Direct Losses	Direct Loss 6 Arnount	7 Number of	8 Direct Losses
2. / 3. / 5. (6. (7. (8. 10. 11. (12. 13. 14.	Alabama AL	Premiums	Premiums		Number of	Losses	Amount	Number of	
2. / 3. / 5. (6. (7. (8. 10. 11. (12. 13. 14.	Alabama AL	Written	Earned	Amount	01-1				Incurred But
2. / 3. / 5. (6. (7. (8. 9. 10. 11. (12. 13. 14.				Anount	Claims	Incurred	Reported	Claims	Not Reported
3. / 4. / 5. (6. (7. (8. 9. 10. 11. (12. 13. 14.	Alaska AK								
4. / 5. (6. (7. (8. 9. 10. 11. (12. 13. 14.									
5. (6. (7. (8. 9. 10. 11. (12. 13. 14.	Arizona								
6. (7. (8. 9. 10. 11. (12. 13. 14.	Arkansas AR								
7. (8. 9. 10. 11. (12. 13. 14.	California CA								
8. 9. 10. 11. (12. 13. 14.	Colorado								
9. 10. 11. (12. 13. 14.	Connecticut CT								
10. 11. (12. 13. 14.	Delaware DE								
11. (12. 13. 14.	District of Columbia DC								
12. 13. 14.	Florida								-
13. 14. I	GeorgiaGA								-
14. 1	Hawaii								-
	Idaho ID								
	Illinois IL								
	Indiana IN								
	Iowa IA								
	Kansas KS								+
	Kontucky KY	-							+
	LouisianaLA								+
	Maine								+
	Maryland MD			DN					1
	Massachusetts								-
	Michigan MI								-
									-
	Mississippi MS Missouri MO	-							
	111550uil								
	Montana MT Nebraska NE								
	Nevada NV.								-
	New Hampshire								-
	New Jersey								
	New Mexico NM								
	New York								
	North Carolina								
	North Dakota ND								
	Ohio OH								
	Oklahoma OK								
	Oregon OR								
	Pennsylvania PA								
	Rhode Island								
	South Carolina								
	South Dakota								
	Tennessee TN								
	Texas TX								
	Utah UT.								
	Vermont								
	Virginia VA								1
	Washington WA								
	West Virginia								
	Wisconsin								
	Wyoming								
	American Samoa AS								
	Guam GU								
54. 1	Puerto Rico PR								
55. 1	U.S. Virgin Islands VI								
	Northern Mariana Islands MP								
	Canada CN								
	Aggregate other alien OT	. 0	0	0	0	0	0	0	0
	Totals	0	0	0	0	0	0	0	
	DETAILS OF WRITE-INS								
5801.		-							+
5802.		-							+
5803.		-							+
	Summary of remaining write-ins for	_			_	_			_
	Line 58 from overflow page		0	0	0	0	0	0	0
	Totals (Lines 5801 thru 5803 plus 5898) (Line 58 above)	0	0	0	0	0	0	0	0

2014-CFPB-00%210936222008460404109eH53 of 196

SUPPLEMENTAL EXHIBIT FOR THE YEAR 2008 OF THE Atrium Insurance Corporation

SUPPLEMENTAL COMPENSATION EXHIBIT

For The Year Ended December 31, 2008

(To be filed by March 1)

PART 1 - INTERROGATORIES

- 1. The reporting insurer is a member of a group of insurers or other holding company system: Yes [X] No [] If yes, do the amounts below represent 1) total gross compensation paid to each individual by or on behalf of all companies which are part of the group: Yes []; or 2) allocation to each insurer: Yes [X].
- Did any person while an officer, director, or trustee of the reporting entity receive directly or indirectly, during the period covered by this statement any commission on the business transactions of the reporting entity?

PART 2 - OFFICERS AND EMPLOYEES COMPENSATION

1	2		Annual C	Compensation	
		3	4	5 All Other	6
Name and Principal Position	Year	Salary	Bonus	Compensation	Totals
Chief Executive Officer -					0
					0
	2006				0
1. Mark Danahy - SVP & CFO					
Mark Danahy - SVP & CFO Mark Danahy - SVP & CFO	2007				
Mark Danahy - SVP & CFO	2006	31,000			31,000
2. Mike Bogansky					
MIKE BOQANSKY					
Mike Boganský	2006	8,000			8,000
3. Janice Vorndran					
Janice Vorndran	2007				
Janice Vorndran	2006	25,941			25,941
4	2008				0
					0
Natalie Pawlak	2006	36,400			36,400
5. Chris Bowen-Ashwin					
Chris Bowen-Ashwin	2007	36,400			36,400
	2006				0
6	2008				0
					0
	2006				0
7.	2008				0
	2007				0
	2006				0
8					0
					0
	2006				0
9	2008				0
	2007				0
	2006				0

PART 3 - DIRECTOR COMPENSATION

1	2	3	4
	Compensation Paid or	All Other	
	Deferred for Services	Compensation Paid or	
Name and Principal Position or Occupation	as Director	Deferred	Totals
Spiro Bantis - Director			
	1		

2014-CFPB-00%21030622200849000009eH54 of 196

SUPPLEMENT FOR THE YEAR 2008 OF THE U.S. BRANCH OF THE Atrium Insurance Corporation

Trusteed Surplus Statement

AFFIDAVIT OF U.S. MANAGERS, GENERAL AGENTS OR ATTORNEYS

	being duly sworn, says t		
of the			
corporation organized under the laws of	optored to transp	ct business in the United States through the State of	-
nat this trusteed surplus statement together with its ssets, as hereinafter enumerated, are the absolute Il of the hereinafter mentioned assets are held in the	elated schedules appended hereto is a roperty of said corporation, free and cle United States by Insurance Departmen	The business in the Orner's states influging the state of , a true statement of the trusteed surplus of said corporation, that the several it ear from any liens or claims thereon, except as hereinafter stated, and that ea ts and Officers of the various States of the United States and Trustees as here are in accordance with the instructions accompanying this statement.	ach and
,	·	1,50	
ubscribed and sworn to before me this	day of A.D., 2	2009	
	AFFIDAVIT OF TRUSTE	E - SCHEDULE B	
ng sworn, say that it is the Trustee of the			
corporation organized under the laws of	, entered to transa	ct business in the United States through the State of	<u> </u>
cated at, that the as seets are subject to no other claims than those of po		g statement are held by it as such Trustee within the United States, and that th ed States.	ie said
,	,		
ubscribed and sworn to before me this	A.D.20		
		E - SCHEDULE C	
		E - SCHEDULE C	
corporation organized under the laws of	, entered to transa	nct business in the United States through the State of	
corporation organized under the laws of, that the as	, entered to transa ets listed in Schedule C of the following	tcl business in the United States through the State of <u>.</u>	ne said
corporation organized under the laws of	, entered to transa ets listed in Schedule C of the following cyholders and creditors within the Unit	ict business in the United States through the State of g statement are held by it as such Trustee within the United States, and that th ed States.	ne said
corporation organized under the laws of	, entered to transa ets listed in Schedule C of the following cyholders and creditors within the Unit	ict business in the United States through the State of g statement are held by it as such Trustee within the United States, and that th ed States.	, ne said
corporation organized under the laws of	, entered to transa ets listed in Schedule C of the following cyholders and creditors within the Unit	ict business in the United States through the State of g statement are held by it as such Trustee within the United States, and that th ed States.	 ne said
corporation organized under the laws of	, entered to transa ets listed in Schedule C of the following cyholders and creditors within the Unit	ict business in the United States through the State of g statement are held by it as such Trustee within the United States, and that th ed States.	, ne said
corporation organized under the laws of	, entered to transa ets listed in Schedule C of the following cyholders and creditors within the Unit	ict business in the United States through the State of g statement are held by it as such Trustee within the United States, and that th ed States.	ne said
corporation organized under the laws of	, entered to transa ets listed in Schedule C of the following cyholders and creditors within the Unit	ict business in the United States through the State of g statement are held by it as such Trustee within the United States, and that th ed States.	ne said
corporation organized under the laws of	, entered to transa ets listed in Schedule C of the following cyholders and creditors within the Unit	ict business in the United States through the State of g statement are held by it as such Trustee within the United States, and that th ed States.	, ne said
corporation organized under the laws of	, entered to transa ets listed in Schedule C of the following cyholders and creditors within the Unit day ofA.D., 20	nct business in the United States through the State of g statement are held by it as such Trustee within the United States, and that th ed States. 009	ne said
corporation organized under the laws of	, entered to transa ets listed in Schedule C of the following cyholders and creditors within the Unit	nct business in the United States through the State of g statement are held by it as such Trustee within the United States, and that th ed States. 009	le said
corporation organized under the laws of, that the as called at, that the as ssets are subject to no other claims than those of pc ubscribed and sworn to before me this	, entered to transa ets listed in Schedule C of the following cyholders and creditors within the Unit day ofA.D., 20 	nct business in the United States through the State of g statement are held by it as such Trustee within the United States, and that th ed States. 009	
cated at, that the as ssets are subject to no other claims than those of po ubscribed and sworn to before me this	, entered to transa ets listed in Schedule C of the following cyholders and creditors within the Unit day of A.D., 20 <u>AFFIDAVIT OF TRUSTE</u>	tcl business in the United States through the State of g statement are held by it as such Trustee within the United States, and that th ed States. 009 <u></u>	, ne said
corporation organized under the laws of, that the as scated at, that the as sets are subject to no other claims than those of po- ubscribed and sworn to before me this	, entered to transa ets listed in Schedule C of the following cyholders and creditors within the Unit day ofA.D., 20 	to business in the United States through the State of	
corporation organized under the laws of, that the as scated at, that the as sets are subject to no other claims than those of po- ubsoribed and sworn to before me this	, entered to transa ets listed in Schedule C of the following cyholders and creditors within the Unite day ofA.D., 20 	In the United States through the State of	
corporation organized under the laws of, that the as seets are subject to no other claims than those of po- ubscribed and sworn to before me this	, entered to transa ets listed in Schedule C of the following cyholders and creditors within the Unite day ofA.D., 20 	In the United States through the State of	

CONFIDENTIAL PHH BOGANSKY CFPB 003321 CFPB-PHH-00096493

Trusteed Surplus Statement ASSETS SCHEDULE A - DEPOSITS WITH STATE OFFICERS (EXCLUDING SPECIAL DEPOSITS)

1 Line Number	2 Description	3 Admitted Asset Value	4 Par Value	5 Fair Value
	Manuna di Kanana manana da kana da kan			
1.98	Accrued Investment Income		XXX	ххх
1.99	Totals	0	0	(

SCHEDULE B - DEPOSITS WITH UNITED STATES TRUSTEE

Line Number	Description	3 Admitted Asset Value	4 Par Value	5 Fair Value
2.01	Cash			
2.02	Bonds			
2.03	Preferred Stock			
2.04	Common Stock			
2.05	Mortgage Loans on Real Estate			
2.06	Real Estate			
2.07	Short-Term Investments			
2.08	Other Invested Assets			
2.09	Miscellaneous Assets not included in any of the above categories			
2.98	Accrued Investment Income		XXX	XXX
2.99	Totals	0	0	0

Line Number	Description	3 Admitted Asset Value	4 Par Value	5 Fair Value
3.01	Cash			
3.02	Bonds			
3.03	Preferred Stock			
3.04	Common Stock			
3.05	Mortgage Loans on Real Estate			
3.06	Real Estate			
3.07	Short-Term Investments			
3.08	Other Invested Assets			
3.09	Miscellaneous Assets not included in any of the above categories			
3.98	Accrued Investment Income		XXX	XXX
3.99	Totals	0	0	

SCHEDULE D - DEPOSITS WITH UNITED STATES TRUSTEE 4 5 3 Admitted Asset Value Line Number Par Value Fair Value Description Cash Bonds Preferred Stock Common Stock Common Stock Mortgage Loans on Real Estate Real Estate Short-Term Investments Cher Investment source of the above categories Accrued Investment Income Totals 4.01 4.02 4.03 4.04 4.05 4.06 4.07 4.08 4.09 4.98 4.99 NE XXX XXX 0 0

0

TRUSTEED SURPLUS STATEMENT

LIABILITIES AND TRUSTED SURPLUS

		1 Current Year
1	Total Liabilities	0
1.	ADDITIONS TO LIABILITIES:	
2	Ceded reinsurance balances payable	
	Agents' credit balances	
		0
	Total additions (Lines 2 + 3 + 4)	0
	Total (Lines 1 + 5)	0
0.	DEDUCTIONS FROM LIABILITIES:	
7	Reinsurance recoverable on paid losses and loss adjustment expenses:	
7.	7.1 Authorized companies	
	7.2 Unauthorized companies	
8	Special State Deposits, not exceeding net liabilities carries this stander to be design of the respective state:	-
0.	8.1 Special state deposits (submit schedule)	
	8.2 Accrued interest on special state deposits	
9.	Agents' balances or uncollected premiums not more than ninety days past due, not exceeding unearned premium reserves	
10.	carried thereon	-
	10.1 Authorized companies	
	10.2 Unauthorized companies	
11.	Aggregate write-ins for other deductions from liabilities	0
12.	Total deductions (Lines 7 thru 11)	0
13.	Total adjusted liabilities (Line 6 minus Line 12)	0
14.	Trusteed surplus.	0
15.	Total	
	DETAILS OF WRITE-INS	
0401.		
0402.		
0403.		
0498.	Summary of remaining write-ins for Line 04 from overflow page	0
	Totals (Lines 0401 thru 0403 plus 0498) (Line 4 above)	0
	Summary of remaining write-ins for Line 11 from overflow page	0
1199.	Totals (Lines 1101 thru 1103 plus 1198) (Line 11 above)	0

OVERFLOW PAGE FOR WRITE-INS

CONFIDENTIAL PHH BOGANSKY CFPB 003324 CFPB-PHH-00096496



COMPANY INFORMATION PAGE (JURAT) Property Risk-Based Capital For the Year Ending December 31, 2008

(A) Company Name Atrium Insurance	Corporation		
(B) NAIC Group Code 0000	(C) NAIC Company Code 103	62 (D) Employer's ID Number 52-1	1936400
(E) Organized under the Laws of the State	of New York		
Contact Person for Property/Casualty I	Risk-Based Capital		
(F) First Name Mark	(G) Middle	(H) Last Name	Danahy
(I) Mail Address of Contact Person	230 Avenue of the Americas, Suite 766		
(J) City New York	(K) State NY	(L) Zip 10020-	
(M) Phone Number of RBC Contact Perso	n 856-917-0186	Email mark.danal	hy@mortgagefamily.com
(N) Date Prepared 02/20/2009			
(O) Preparer (if different than Contact)	Mike		Bogansky
	First Name	Middle Name	Last Name
(P) Is this an Original, Amended or Refiling (O, A, R))? Original		
(P1) If Amended, Amendment Number			
(Q) Were any items that come directly from statement entered manually for this fill			
Officer: Name	Terry Edwards	William F Brown	Mark Danahy

Each says that they are the above described officers of the said insurer, and that this risk-based capital is a true and fair representation of the company's affairs and has been completed in accordance with the NAIC instructions, according to the best of their information, knowledge and belief, respectively.

unce Educad Wimensthin Signature Signature Signature

CONFIDENTIAL PHH BOGANSKY CFPB 003325

DETAILS FOR AFFILIATED BONDS AND STOCKS PR002

(1)	(2)	(3)	(4)	(5)	(6)	(7)	(8)	(9)	(10)
Name of Affiliate	Affil Type	NAIC Company Code or Alien ID Number	Affiliate's RBC After Covariance*	Book/Adjusted Carrying Value (statement value) of Affiliate's Common Stock	of Column (5)	Total Value of Affiliate's Outstanding Common Stock	Statutory Surplus of Affiliate Subject to RBC (Adjusted for % Owned)		Book/Adjusted Carrying Value (statement value) of Affiliate's Preferred Stock
				+					
				+					
							+		
							1		
Total					ХХХ	ХХХ	XXX	ХХХ	

PRBC

CONFIDENTIAL PHH BOGANSKY CFPB 003326 CFPB-PHH-00096498

DETAILS FOR AFFILIATED BONDS AND STOCKS (continued) (PR002)

(1)	(2)	(3)	(11)	(12)	(13)	(14)	(15)	(16)	(17)
Name of Affiliate	Affil Type	NAIC Company Code or Alien ID	Total Value of Affiliate's Outstanding Preferred Stock	Percent Owned	Book/Adjusted Carrying Value (statement value) of Affiliate's Bonds	Total Value of Affiliate's Outstanding Bonds	Percent Owned	RBC Required	Fair Value Exces Component Affiliate Commor Stock RBC Required
				-					
		1		1				t	1
Total		ł	XXX	XXX		XXX	XXX		

*Enter carrying value of underlying insurers for Holding Company (Affiliate Code 10) in Column (4). **Enter Book/Adjusted Carrying Value in excess of the carrying value for Holding Company (Affiliate Code 10) in Column (5).

SUBSIDIARY, CONTROLLED AND AFFILIATED INVESTMENTS PR003

	ODIANT, CONTROLLED AND A	Affil		(1) Number of	(2) RBC Required for Affiliated	(3) RBC Required for Affiliated	(4) RBC Required for Affiliated	(5)
	Affiliate Types	Code	RBC Basis	Companies	Common Stock	Preferred Stock	Bonds	Total RBC Required
(01)	Directly Owned P&C Insurance Affiliates	1	Sub's RBC After Covariance	0	0	0	0	0
(02)	Directly Owned Life Insurance Affiliates	2	Sub's RBC After Covariance	0	0	0	0	0
(03)	Directly Owned Health Insurance Affiliates	3	Sub's RBC After Covariance	0	0	0	0	0
(04)	Indirectly Owned P&C Insurance Affiliates	4	Sub's RBC After Covariance	0	0	0	0	0
(05)	Indirectly Owned Life Insurance Affiliates	5	Sub's RBC After Covariance	0	0	0	0	0
(06)	Indirectly Owned Health Insurance Affiliates	6	Sub's RBC After Covariance	0	0	0	0	0
(07)	Investment Subsidiary	7	Sub's RBC After Covariance	0	0	0	0	0
(08)	Directly Owned Alien Insurance Affiliates	8	0.500	0	0	0	0	0
(09)	Indirectly Owned Alien Insurance Affiliates	9	0.500	0	0	0	0	0
(10)	Holding Company in Excess of Indirect Subs	10	0.225	0	0	0	0	0
(11)	Investment in Parent	11	0.225	0	0	0	0	0
(12)	Other Affiliate - P&C Ins Not Subj to RBC	12	0.225	0	0	0	0	0
(13)	Other Affiliate - Life Ins Not Subj to RBC	13	0.225	0	0	0	0	0
(14)	Other Affiliate - Health Insurance Not Subject to RBC	14	0.225	0	0	0	0	0
(15)	Other Affiliate - Non insurer	15	0.225	0	0	0	0	0
(16)	Total			0	0	0	0	0

CONFIDENTIAL PHH BOGANSKY CFPB 003328

SUMMARY FOR SUBSIDIARY, CONTROLLED AND AFFILIATED INVESTMENTS FOR CROSS-CHECKING STATEMENT VALUES PR004 Affiliated Preferred Stock

	Annialed Freieneu Slock	Preferred Stock			
		Annual	(1)	(2)	(3)
		Statement Line		Total From RBC	
	Schedule D Part 6 Section 1 C8	Number	Total Preferred Stock	Report	Difference
(1)	Parent	0199999	0	0	0
(2)	U.S. P&C Insurer	0299999	0	0	0
(3)	U.S. Life Insurer	0399999	0	0	0
(4)	U.S. Health Insurer	0499999	0	0	0
(5)	Alien Insurer	0599999	0	0	0
(6)	Non-Insurer Which Controls Insurer	0699999	0	0	0
(7)	Investment Subsidiary	0799999	0	0	0
(8)	Other Affiliates	0899999	0	0	0
(9)	Subtotal	0999999	0	0	0

Affiliated Common Stock

		Common Stock			
		Annual	(1)	(2)	(3)
		Statement Line		Total From RBC	
	Schedule D Part 6 Section 1, C8	Number	Total Common Stock	Report	Difference
(10)	Parent	1099999	0	0	0
(11)	U.S. P&C Insurer	1199999	0	0	0
(12)	U.S. Life Insurer	1299999	0	0	0
	U.S. Health Insurer	1399999	0	0	0
(14)	Alien Insurer	1499999	0	0	0
(15)	Non-Insurer Which Controls Insurer	1599999	0	0	0
(16)	Investment Subsidiary	1699999	0	0	0
(17)	Other Affiliates	1799999	0	0	0
(18)	Subtotal	1899999	0	0	0
(19)	Affiliated Bonds (Check to Schedule D, Part 1A, Section 1, C6. L9.7)		0	0	0

PRBC

CONFIDENTIAL PHH BOGANSKY CFPB 003329

UNAFFILIATED BONDS PR005

PRBC

		Annual Statement Source	(1) Book/Adjusted		(2)
	Description	Sch D Pt 1A Sn 1	Carrying Value	Factor	RBC Requirement
(1)	Class 01 – U.S. Government – Direct and Guaranteed	C6 L1.1		0.000	U
(2)	Class 01 - U.S. Government Agency NOT BACKED BY FULL FAITH AND CREDIT OF THE U.S. GOVERNMENT	Included in C6 L10.1 - L9.1		0.003	0
(3)	Total Class 01 Bonds	C6 L10.1	0		
(4)	Affiliated Class 01 Bonds	C6 L9.1	0		
(5)	Total Other Class 01 Unaffiliated Bonds	L(3) - L(4) - L(1) - L(2)	0	0.003	0
(6)	Total Class 02 Bonds	C6 L10.2	0		
(7)	Affiliated Class 02 Bonds	C6 L9.2	0		
(8)	Total Class 02 Unaffiliated Bonds	L(6) - L(7)	0	0.010	0
(9)	Total Class 03 Bonds	C6 L10.3	0		
(10)	Affiliated Class 03 Bonds	C6 L9.3	0		
(11)	Total Class 03 Unaffiliated Bonds	L(9) - L(10)	0	0.020	0
(12)	Total Class 04 Bonds	C6 L10.4	0		
(13)	Affiliated Class 04 Bonds	C6 L9.4	0		
(14)	Total Class 04 Unaffiliated Bonds	L(12) - L(13)	0	0.045	0
(15)	Total Class 05 Bonds	C6 L10.5	0		
(16)	Affiliated Class 05 Bonds	C6 L9.5	0		
(17)	Total Class 05 Unaffiliated Bonds	L(15) - L(16)	0	0.100	0
(18)	Total Class 06 Bonds	C6 L10.6	0		
(19)	Affiliated Class 06 Bonds	C6 L9.6	0		
(20)	Total Class 06 Unaffiliated Bonds	L(18) - L(19)	0	0.300	0
(21)	Subtotal - Bonds Subject to Bond Size Factor	L(5)+L(8)+L(11)+L(14)+L(17)+L(20)	0		0
(22)	Number of Issuers				
(23)	Bond Size Factor				1.500
(24)	Bond Size Factor RBC = L(21) x L(23)				0
(25)	Total Unaffiliated Bonds RBC = L(1) + L(2) + L(21) + L(24)		0		0

CONFIDENTIAL PHH BOGANSKY CFPB 003330

UNAFFILIATED PREFERRED AND COMMON STOCK PR006

			(1) Book/Adjusted		(2)
	Description	Annual Statement Source	Carrying Value	Factor	RBC Requirement
Unaffil	iated Preferred Stock				
(1)	Class 01 – Preferred Stock (excluding Hybrids)	Sch D Part 2 Sn 1		0.003	0
(2)	Class 02 – Preferred Stock (excluding Hybrids)	Sch D Part 2 Sn 1		0.010	0
(3)	Class 03 – Preferred Stock (excluding Hybrids)	Sch D Part 2 Sn 1		0.020	0
(4)	Class 04 – Preferred Stock (excluding Hybrids)	Sch D Part 2 Sn 1		0.045	0
(5)	Class 05 – Preferred Stock (excluding Hybrids)	Sch D Part 2 Sn 1		0.100	0
(6)	Class 06 - Preferred Stock (excluding Hybrids)	Sch D Part 2 Sn 1		0.300	0
(7)	Class 01 Hybrids Reported as Preferred Stock	Sch D Part 2 Sn 1		0.003	0
(8)	Class 02 Hybrids Reported as Preferred Stock	Sch D Part 2 Sn 1		0.010	0
(9)	Class 03 Hybrids Reported as Preferred Stock	Sch D Part 2 Sn 1		0.020	0
(10)	Class 04 Hybrids Reported as Preferred Stock	Sch D Part 2 Sn 1		0.045	0
(11)	Class 05 Hybrids Reported as Preferred Stock	Sch D Part 2 Sn 1		0.100	0
(12)	Class 06 Hybrids Reported as Preferred Stock	Sch D Part 2 Sn 1		0.300	0
(13)	Total Unaffiliated Preferred Stock, Including Hybrids (should equal P2 L2.1 C3 less Sch D - Sum C1 L39)	Sum of Ls(1) through (12)	0		0
Unaffil	iated Common Stock				
(14)	Non-government Money Market Funds	Sch D Pt 2 Sn2 C(6) L(719999)	0	0.003	0
(15)	Total Common Stock	Sch D - Summary C1 L54			
(16)	Affiliated Common Stock	Sch D - Summary C1 L53	0		
(17)	Non-admitted Unaffiliated Common Stock	P2 C2 L2.2 in part			
(18)	Other Admitted Unaffiliated Common Stock	L(15) – L(14) – L(16) – L(17)		0.150	
(19)	Fair Value Excess Affiliated Common Stock	PR002 C(17) L(9999999)			0
(20)	Total Admitted Unaffiliated Common Stock	L(14) + L(18) + L(19)	80, 523, 484		12,078,523

PRBC

CONFIDENTIAL PHH BOGANSKY CFPB 003331

OTHER LONG-TERM ASSETS PR007

			(1) Book/Adjusted		(2)
	Description	Annual Statement Source	Carrying Value	Factor	RBC Requirement
(1)	Company Occupied Real Estate	P2 L4.1 C3	0	0.100	0
(2)	Encumbrances	P2 L4.1, inside item	0	0.100	0
(3)	Property Held For the Production of Income	P2 L4.2 C3	0	0.100	0
(4)	Property Held For Sale	P2 L4.3 C3	0	0.100	0
(5)	Encumbrances (Property Held For the Production of Income)	P2 L4.2, inside item	0	0.100	0
(6)	Encumbrances (Property Held For Sale)	P2 L4.3, inside item	0	0.100	0
(7)	Total Real Estate	L(1) + L(2) + L(3) + L(4) + L(5) + L(6)	0		0
(8)	Mortgage Loans - First Liens	P2 L3.1 C3	0	0.050	0
(9)	Mortgage Loans - Other Than First Liens	P2 L3.2 C3	0	0.050	0
(10)	Total Mortgage Loans	L(8) + L(9)	0		0
(11)	Schedule BA Assets - Total	P2 L7 C3	0		
(12)	Less: Collateral Loans	PR008 L(14)	0		
(13)	Schedule BA Assets Excluding Collateral Loans	L(11) - L(12)	0	0.200	0
(14)	Total Other Long-Term Assets	L(7) + L(10) + L(13)	0		0

PRBC

CONFIDENTIAL PHH BOGANSKY CFPB 003332

MISCELLANEOUS ASSETS PR008

			(1) Book/Adjusted		(2)
	Description	Annual Statement Source	Carrying Value	Factor	RBC Requirement
(1)	Receivable for Securities	P2 C3 L8	0	0.050	0
(2)	Aggregate W/I for Invested Assets	P2 C3 L9	0	0.050	0
(3)	Cash	P2 L5, inside amt 1		0.003	
(4)	Cash Equivalents	P2 L5, inside amt 2	0		
(5)	Less: Cash Equivalent, Bonds included in Schedule D, Part 1A	Sch E Pt 2 C6 L6099999 in part			
(6)	Net Cash Equivalents	L(4)-L(5)	0	0.003	0
(7)	Short-Term Investments	P2 L5, inside amt 3			
(8)	Less Short-Term Bonds*	Sch DA Pt 1 C7 L6099999	0		
(9)	Less Exempt Money Market Mutual Funds*	Sch DA Pt 1 C7 L7999999	0		
(10)	Less Class One Money Market Mutual Funds*	Sch DA Pt 1 C7 L8099999	0		
(11)	Total Other Short-Term Investments	L(7) - L(8) - L(9) - L(10)		0.003	541,901
(12)	Collateral Loans	Sch BA Pt 1 C12 L2399999+2499999	0		
(13)	Less: Non-admitted Collateral Loans	P2 L7 C2 in part			
(14)	Net admitted Collateral Loans	L(12) - L(13)	0	0.050	0
(15)	Total Miscellaneous Assets	L(1) + L(2) + L(3) + L(6) + L(11) + L(14)	235,822,398		707,468

* These bonds appear in Schedule D Part 1A Section 1 and are already recognized in the Bonds portion of the formula.

CONFIDENTIAL PHH BOGANSKY CFPB 003333

REPLICATION (SYNTHETIC ASSET) TRANSACTIONS AND MANDATORILY CONVERTIBLE SECURITIES PR009

(1)	(2)	(3)	(4)	(5) NAIC Designation or Other Description of Asset	(6)	(7) RBC
RSAT Number	Туре	CUSIP	Description of Assets	Other Description of Asset	Value of Asset	Requirement
			· · · · · · · · · · · · · · · · · · ·			
	1					
		ll-				
	-+	ll				
	-+	<u></u> ∤ <u></u> ∤			ŀ	
		ll				

PRBC

CONFIDENTIAL PHH BOGANSKY CFPB 003334

2014-CFPB-0002 Document 43-Q Filed 10/31/2014 Page 168 of 196

Atrium Insurance Corporation

ASSET CONCENTRATION PR010

	(1)			
	ISSUER # 1	(2)		(3)
		Book/Adjusted Carrying Value	Factor	Additional RBC
1	Class 2 Unaffiliated Bonds		0.010	
2	Class 3 Unaffiliated Bonds		0.020	0
2	Class 4 Unaffiliated Bonds		0.025	
J 4	Class 5 Unaffiliated Bonds		0.100	
4 5	Collateral Loans		0.050	
5			0.050	
0 7	Mortgage Loans		0.050	0
1		U		(
8	Class 02 Preferred Stock (excluding Hybrids)		0.010	0
9	Class 03 Preferred Stock (excluding Hybrids)		0.020	
10	Class 04 Preferred Stock (excluding Hybrids)		0.045	
11	Class 05 Preferred Stock (excluding Hybrids)		0.100	
12	Class 02 Hybrids Reported as Preferred Stock		0.010	
13	Class 03 Hybrids Reported as Preferred Stock		0.020	
14	Class 04 Hybrids Reported as Preferred Stock		0.045	
15	Class 05 Hybrids Reported as Preferred Stock		0.100	
16	Property Held For Production of Income Excluding Home Office.		0.100	
17	Property Held For Production of Income Encumbrance Excluding Home Office		0.100	
18	Schedule BA Assets		0.100	
19	Receivable for Securities		0.050	
20	Aggregate Write-ins for Invested Assets		0.050	
21	Unaffiliated Common Stock		0.150	
22	SUBTOTAL - EQUITY			
23	TOTAL – ISSUER # 1 (L7 + L22)	80,523,484		12,078,523

PRBC

CONFIDENTIAL PHH BOGANSKY CFPB 003335

2014-CFPB-0002 Document 43-Q Filed 10/31/2014 Page 169 of 196

Atrium Insurance Corporation

ASSET CONCENTRATION PR010

PRBC

	(1)			
	COMBINED TOTALS – ALL ISSUERS Combined Totals - All issuers			
		(2) Book/Adjusted		(3)
		Carrying Value	Factor	Additional RBC
1	Class 2 Unaffiliated Bonds	0	0.010	0
2	Class 3 Unaffiliated Bonds	0	0.020	0
3	Class 4 Unaffiliated Bonds	0	0.045	0
4	Class 5 Unaffiliated Bonds	0	0.100	0
5	Collateral Loans	0	0.050	0
6	Mortgage Loans	0	0.050	0
7	SUBTOTAL - FIXED INCOME	0		0
8	Class 02 Preferred Stock (excluding Hybrids)	0	0.010	0
9	Class 03 Preferred Stock (excluding Hybrids)	0	0.020	0
10	Class 04 Preferred Stock (excluding Hybrids)	0	0.045	0
11	Class 05 Preferred Stock (excluding Hybrids)	0	0.100	0
12	Class 02 Hybrids Reported as Preferred Stock	0	0.010	0
13	Class 03 Hybrids Reported as Preferred Stock	0	0.020	0
14	Class 04 Hybrids Reported as Preferred Stock	0	0.045	0
15	Class 04 Hybrids Reported as Preferred Stock	0	0.100	0
16	Property Held For Production of Income Excluding Home Office.	0	0.100	0
17	Property Held For Production of Income Encumbrance Excluding Home Office	0	0.100	0
18	Schedule BA Assets	0	0.100	0
19	Receivable for Securities	0	0.050	0
20	Aggregate Write-ins for Invested Assets	0	0.050	0
21	Unaffiliated Common Stock		0.150	12,078,523
22	SUBTOTAL - EQUITY			
23	GRAND TOTAL – ALL ISSUERS (L7 + L22)	80,523,484		12,078,523

CONFIDENTIAL PHH BOGANSKY CFPB 003336

2014-CFPB-0002 Document 43-Q Filed 10/31/2014 Page 170 of 196 Atrium Insurance Corporation

CREDIT RISK FOR RECEIVABLES PR011

			(1)	(2)	(3) Amount Subject to		(4)
	Reinsurance Recoverables	Annual Statement Source	Statement Value *	Applicable Penalty †	RBC C(1) - C(2)	Factor	RBC Requirement
(1)	Authorized Alien Affiliates	Sch F Pt 3, C15, L0399999	0		0	0.100	0
(2)	Authorized U.S. Unaffiliated Insurers	Sch F Pt 3, C15, L0599999	0		0	0.100	0
(3)	Authorized Voluntary Pools	Sch F Pt 3, C15, L0799999	0		0	0.100	0
(4)	Authorized Alien Unaffiliates	Sch F Pt 3, C15, L0899999	0		0	0.100	0
(5)	Unauthorized Alien Affiliates	Sch F Pt 3, C15, L1299999	0		0	0.100	0
(6)	Unauthorized U.S. Unaffiliated Insurers	Sch F Pt 3, C15, L1499999	0		0	0.100	0
(7)	Unauthorized Voluntary Pools	Sch F Pt 3, C15, L1699999	0		0	0.100	0
(8)	Unauthorized Alien Unaffiliates	Sch F Pt 3, C15, L1799999	0		0	0.100	0
(9)	Total Reinsurance Recoverable		0	0	0		0
(10)	Federal Income Tax Recoverable	P2 C3 L16.1+ 16.2	6, 740, 257			0.050	
(11)	Guaranty Funds Receivable or on Deposit	P2 C3 L17	0			0.050	0
(12)	Investment Income Due & Accrued	P2 C3 L12				0.010	
(13)	Recoverable from Parent, Subs, Affiliates	P2 C3 L21	0			0.050	0
(14)	Amounts Receive relating to Uninsured A&H Plans	. P2 C3 L15	0			0.050	0
(15)	Aggregate W/l for Other Than Invested Assets	P2 C3 L23	6,906			0.050	345
(16)	Total Credit RBC = C3 L(09) + Sum of C1 L(10) through L(15)		7,711,040				346,997

PRBC

* Schedule F data should be brought to full dollar amount by multiplying 1000.

† Column 2 Line 9: Applicable Penalty for Total Reinsurance Recoverables should equal AST page 3 Line 16 less PR035 line 1 through line 3.

CONFIDENTIAL PHH BOGANSKY CFPB 003337

2014-CFPB-0002 Document 43-Q Filed 10/31/2014 Page 171 of 196

Atrium Insurance Corporation

HEALTH CREDIT RISK PR012

	Description	PRBC Data Source	(1) Amount	Factor	(2) RBC Requirement
Capitat	tions to Intermediaries				
(1)	Total Capitations Paid Directly to Providers	PR020 Underwriting Risk Managed Care Credit Column (2) Line (5)	0		
(2)	Less Secured Capitations to Providers*	Company Records	0	*	
(3)	Net Capitations to Providers Subject to Credit Risk Charge	. Line (1) - Line (2)	0	0.020	0
(4)	Total Capitations to Intermediaries	PR020 Column (2) Lines (6) + (7)	0		
(5)	Less Secured Capitations to Intermediaries*	Company Records	0	*	
(6)	Net Capitations to Intermediaries Subject to Credit Risk Charge	Line (4) - Line (5)	0	0.040	0
(7)	Capitation Credit Risk RBC	Line (3) + Line (6)			0
Health	ASO/ASC Credit Risk				
(8)	ASC Claims Reported as Incurred Claims	Company Records		0.010	0
(9)	Other Medical Costs Paid through ASC Arrangements.	Company Records		0.010	0
(10)	Fee-for-Service Received from Health Insurer	. Company Records		0.010	0
(11)	Total Health ASO/ASC Credit Risk	Line (8) + Line (9) + Line (10)			0
(12)	Total Health Credit Risk	Line (7) + Line (11)			0

* Enter amounts of secured capitation in RBC Page PRCPT on filing software

PR012

CONFIDENTIAL PHH BOGANSKY CFPB 003338

MISCELLANEOUS OFF-BALANCE SHEET ITEMS PR013

	Description	Annual Statement Source	(1) Statement Value	Factor	(2) RBC Requirement
(1)	Non-controlled Assets	. General Interrogatories Part 1 L22.5	0	0.002	0
(2)	Non-controlled Assets	General Interrogatories Part 1 L22.6	0	0.010	0
(3)	Non-controlled Assets	General Interrogatories Part 1 L23.21	0	0.010	0
(4)	Non-controlled Assets	. General Interrogatories Part 1 L23.22	0	0.010	0
(5)	Non-controlled Assets	General Interrogatories Part 1 L23.23	0	0.010	0
(6)	Non-controlled Assets	General Interrogatories Part 1 L23.24	0	0.010	0
(7)	Non-controlled Assets	General Interrogatories Part 1 L23.25	0	0.010	0
(8)	Non-controlled Assets	General Interrogatories Part 1 L23.26	0	0.010	0
(9)	Non-controlled Assets	General Interrogatories Part 1 L23.27	0	0.010	0
(10)	Non-controlled Assets	General Interrogatories Part 1 L23.28	0	0.010	0
(11)	Non-controlled Assets	General Interrogatories Part 1 L23.29	0	0.010	0
(12)	Total Non-controlled Assets	. Sum of Line (1) through Line (11)	0		0
(13)	Guarantees for Affiliates	Notes to Financial Statements Item 10e	0	0.010	0
(14)	Contingent Liabilities	Notes to Financial Statements Item 14a1 + Item 26a Amount 2 Unrecorded Loss Contingencies	0	0.010	0
(15)	Total Miscellaneous Off-Balance Sheet Items = L(12) + L(13) + L(14)		0		0

CONFIDENTIAL PHH BOGANSKY CFPB 003339

OFF-BALANCE SHEET COLLATERAL PR014

			(1) Book/Adjusted		(2)
	Asset Category	Annual Statement Source	Carrying Value	Factor	RBC Requirement
	Fixed Income Assets - Bonds				
(1)	Class 01 - U.S. Government - Direct and Guaranteed	Company Records		0.000	0
(2)	Other Class 01 Bonds	Company Records		0.003	0
(3)	Total Class 01 Bonds	L(1) + L(2)	0		0
(4)	Total Class 02 Bonds	Company Records		0.010	0
(5)	Total Class 03 Bonds	Company Records		0.020	0
(6)	Total Class 04 Bonds	Company Records		0.045	0
(7)	Total Class 05 Bonds	Company Records		0.100	0
(8)	Total Class 06 Bonds	Company Records		0.300	0
(9)	Total Bonds	L(3)+L(4)+L(5)+L(6)+L(7)+L(8)	0		0
	Equity Assets				
	Preferred Stock - Unaffiliated				
(10)	Class 01 Unaffiliated Preferred Stock	Company Records		0.003	0
(11)	Class 02 Unaffiliated Preferred Stock	Company Records		0.010	0
(12)	Class 03 Unaffiliated Preferred Stock	Company Records		0.020	0
(13)	Class 04 Unaffiliated Preferred Stock	Company Records		0.045	0
(14)	Class 05 Unaffiliated Preferred Stock	Company Records		0.100	0
(15)	Class 06 Unaffiliated Preferred Stock	Company Records		0.300	0
(16)	Total Unaffiliated Preferred Stock	L(10)+L(11)+L(12)+L(13)+L(14)+L(15)	0		0
(17)	Common Stock	Company Records		0.150	0
(18)	Schedule BA - Other Invested Assets	Company Records		0.200	0
(19)	Other Invested Assets	Company Records		0.200	0
(20)	Total	L(9)+L(16)+L(17)+L(18)+L(19)	0		0

LRBC

CONFIDENTIAL PHH BOGANSKY CFPB 003340

		(1)	(2)	(3)	(4)	(5) Selected Adjusted	(6)	(7)	(8)
	Description	Company Gross Written Premiums*	Company Adjustments	Group Gross Written Premiums*	Group Adjustments	Gross Written Premium	Statement Value	Factor	RBC Requirement
(1)	2008	37,918,283					xxx		XXX
(2)				0			XXX		xxx
(3)	2006						XXX		XXX
(4)	2005	41,901,990		0		41,901,990	XXX		XXX
(5)	2008 Growth Rate = [L	2008 Growth Rate = [L(1) - L(2)]/L(2)							
(6)	2007 Growth Rate = [L	(2) - L(3)]/L(3)						(0.101)	
(7)	2006 Growth Rate = [L	(3) - ∟(4)]/L(4)						(0.138)	
(8)	Three Year Average G	rowth Rate						(0.023)	
(9)	Two Year Average Gro	wth Rate						0.034	
10)	One Year Average Gro	wth Rate						0.169	
11)	Selected Average Grov	vth Rate						(0.023)	
12)	RBC Average Growth F	Rate = L(11) - 10%, capped	l to fall between 0% a	nd 30%		I		0.000	
13)	Excessive Growth Cha	excessive Growth Charge Applied to Loss/Expense Reserve from Schedule P Summary C24 L12 x 1000 (in whole dollars)						0.000	
		exessive Growth Charge Applied to Net Written Premiums from U&I Exhibit Pt 1B C6 L35 37,918,283						0.000	

PRBC

	Name Of Involuntary Residual Market (Servicing Carrier only)	Adjustment Amount
9999999	Total	0

CONFIDENTIAL PHH BOGANSKY CFPB 003341

UNDERWRITING RISK - RESERVES (PR016)

		(1)	(2)	(3)	(4)	(5)	(6) MM	(7) MM CLMS	(8)
	SCH P LINE OF BUSINESS	H/F	PPA	CA	WC	CMP	OCCURRENCE	MADE	SL
(1)	INDUSTRY AVERAGE DEVELOPMENT								
(2)	COMPANY DEVELOPMENT								
(3)	LINE (2)/ LINE (1)								
(4)	INDUSTRY LOSS & EXPENSE RBC %			0.254					0.242
(5)	COMPANY RBC % (4) x (3) x .5 + (4) x .5	0.230		0.254	0.310				0.242
(6)		0	0	0	0	0	0	0	0
(7)	OTHER DISCOUNT AMOUNT NOT INCLUDED IN LOSS +								
	EXPENSE UNPAID IN SCHEDULE P PART 1 (in 000s)	0	0	0	0	0	0	0	0
(8)	ADJUSTMENT FOR INVESTMENT INCOME	0.939	0.927	0.909	0.835	0.884	0.869	0.893	0.901
(9)	CASE LOSS+EXPENSE RESERVE RISK-BASED CAPITAL								
	(000s) MAX {0,[((5) + 1) x (8) - 1] x [(6) + (7)]} zero if Line [(6) +								
	(7)] is negative	0	0	0	0	0	0	0	0
(10)	% DIRECT LOSS SENS								0.0
(11)	% ASSUMED LOSS SENS	.0.0			0.0				0.0
(12)	LOSS SENSITIVE DISCOUNT (in 000s)	0	0	0	0	0	0	0	0
(13)	LOSS + EXPENSE RBC AFTER DSCT (in 000s) L(09) - L(12)	0	0	0	0	0	0	0	0
(14)	LOSS CONCENTRATION FACTOR								
(15)	NET LOSS + EXPENSE RBC x 1000 (converted to whole								
ĹĹ	dollars)								

		(9)	(10)	(11)	(12)	(13)	(14)	(15)	(16) REIN.
					AUTO		FINANCIAL/		PROPERTY &
			FIDELITY/	SPECIAL	PHYSICAL	OTHER	MORTGAGE		FINANCIAL
	SCH P LINE OF BUSINESS	OL	SURETY	PROPERTY	DAMAGE	(CREDIT, A&H)	GUARANTY	INTL	LINES
(1)	INDUSTRY AVERAGE DEVELOPMENT			1.102	1.110				
(2)	COMPANY DEVELOPMENT			1.102	1.110			1.175	
(3)	LINE (2)/ LINE (1)			1.000					
(4)	INDUSTRY LOSS & EXPENSE RBC %			0.165		0.164	0.150		
(5)	COMPANY RBC % (4) x (3) x .5 + (4) x .5			0.165		0.164	0.150		
(6)		0	0	0	0	0	0	0	
(7)	OTHER DISCOUNT AMOUNT NOT INCLUDED IN LOSS +								
	EXPENSE UNPAID IN SCHEDULE P PART 1 (in 000s)	0	0	0	0	0	0	0	0
(8)	ADJUSTMENT FOR INVESTMENT INCOME	.0.862							0.901
(9)	CASE LOSS+EXPENSE RESERVE RISK-BASED CAPITAL								
	(000's) MAX {0,[((5) + 1) x (8) - 1] x [(6) + (7)]} zero if Line [(6) +								
	(7)] is negative	0	0	0	0	0	0	0	
(10)	% DIRECT LOSS SENS		0.0			0.0			0.0
(11)	% ASSUMED LOSS SENS		0.0						
(12)	LOSS SENSITIVE DISCOUNT (in 000s)	0	0	0	0	0	0	0	0
(13)	LOSS + EXPENSE RBC AFTER DSCT (in 000's) L(09) - L(12)	0	0	0	0	0	0	0	10,970
(14)	LOSS CONCENTRATION FACTOR								
(15)	NET LOSS + EXPENSE RBC x 1000 (converted to whole								
Ĺ	dollars)								

PRBC

CONFIDENTIAL PHH BOGANSKY CFPB 003342

UNDERWRITING RISK - RESERVES (PR016) (Continued)

		(17) REIN.	(18)	(19)	(20)
	SCH P LINE OF BUSINESS	LIABILITY	PL	WARRANTY	TOTAL
(1)	INDUSTRY AVERAGE DEVELOPMENT		1.109	1.290	XXX
(2)	COMPANY DEVELOPMENT	1.314	1.109	1.290	XXX
(3)	LINE (2)/ LINE (1)				
(4)	LINE (2)/ LINE (1) INDUSTRY LOSS & EXPENSE RBC %				
(5)	COMPANY RBC % (4) x (3) x .5 + (4) x .5		0.571		
(6)	LOSS EXPENSE UNPAID SCHEDULE P PART 1 (in 000s)	0	0		
(7)	OTHER DISCOUNT AMOUNT NOT INCLUDED IN LOSS +				
• •	EXPENSE UNPAID IN SCHEDULE P PART 1 (in 000s)	0	0		0
(8)	ADJUSTMENT FOR INVESTMENT INCOME				XXX
(9)	CASE LOSS+EXPENSE RESERVE RISK-BASED CAPITAL				
	(000's) MAX {0,[((5) + 1) x (8) - 1] x [(6) + (7)]} zero if Line [(6) +				
	(7)] is negative	0	0		
(10)	% DIRECT LOSS SENS				
(11)	% ASSUMED LOSS SENS	.0.0			XXX
(12)	LOSS SENSITIVE DISCOUNT (in 000s)	0	0		0
(13)	LOSS + EXPENSE RBC AFTER DSCT (in 000's) L(09) - L(12)	0	0	0.000	10,970
(14)	LOSS CONCENTRATION FACTOR				1.000
(15)	NET LOSS + EXPENSE RBC x 1000 (converted to whole				
	dollars)				10,970,000

CONFIDENTIAL PHH BOGANSKY CFPB 003343

UNDERWRITING RISK - NET WRITTEN PREMIUMS (PR017)

		(1)	(2)	(3)	(4)	(5)	(6)	(7)	(8)
		. /	. /				ŇŃ	MM CLMS	
	SCH P LINE OF BUSINESS	H/F	PPA	CA	WC	CMP	OCCURRENCE	MADE	SL
(1)	INDUSTRY AVERAGE LOSS & EXPENSE RATIO			0.763		0.710			
(2)	COMPANY AVERAGE LOSS & EXPENSE RATIO		0.831	0.763		0.710	1.195		
(3)	LINE (2)/ LINE (1)								
(4)	INDUSTRY LOSS & EXPENSE RATIO		1.014				1.727	1.047	
(5)	COMPANY RBC LOSS & EXPENSE RATIO (3)x(4)x.5+(4)x.5	0.927	1.014						
(6)	COMPANY UNDERWRITING EXPENSE RATIO		0.125	0.125		0.125	0.125		0.125
(7)	ADJUSTMENT FOR INVESTMENT INCOME						0.778		
(8)	C/Y NET WRITTEN PREMIUM (in 000s)	0	0	0	0	0	0	0	0
(9)	BASE WRITTEN PREMIUM RISK-BASED CAPITAL (in 000s)								
	MAX {D, (8) x [(5) x (7) + (6) - 1]}	0	0	0	0	0	0	0	0
	% DIRECT LOSS SENS WP		0.0					.0.0	
(11)	% ASSUMED LOSS SENS WP							.0.0	
(12)	LOSS SENSITIVE DISCOUNT - WP (in 000s)	0	0	0	0	0	0	0	0
(13)	NWP RBC AFTER DSCT (in 000s)	0	0	0	0	0	0	0	0
(14)	PREMIUM CONCENTRATION FACTOR								
(15)	NET WRITTEN PREMIUM RBC x 1000 (converted to whole								
. ,	dollars)								

		(9)	(10)	(11)	(12)	(13)	(14)	(15)	(16) REIN.
					AUTO		FINANCIAL/		PROPERTY &
			FIDELITY/	SPECIAL	PHYSICAL	OTHER	MORTGAGE		FINANCIAL
	SCH P LINE OF BUSINESS	OL	SURETY	PROPERTY	DAMAGE	(CREDIT, A&H)	GUARANTY	INTL	LINES
(1)	INDUSTRY AVERAGE LOSS & EXPENSE RATIO	0.738				0.737			0.977
(2)	COMPANY AVERAGE LOSS & EXPENSE RATIO					0.737			0.977
(3)	LINE (2)/ LINE (1)								
(4)	INDUSTRY LOSS & EXPENSE RATIO								
(5)	COMPANY RBC LOSS & EXPENSE RATIO (3)x(4)x.5+(4)x.5				0.847		1.400	1 . 169	
(6)	COMPANY UNDERWRITING EXPENSE RATIO			0.125			0.125		
(7)	ADJUSTMENT FOR INVESTMENT INCOME	0.820		0.944			0.916		
(8)		0	0	0	0	0	0	0	
	BASE WRITTEN PREMIUM RISK BASED-CAPITAL (in 000's)								
	MAX {0, (8) x [(5) x (7) + (6) - 1]}	0	0	0	0	0	0	0	
(10)	% DIRECT LOSS SENS WP	0.0				0.0			
(11)	% ASSUMED LOSS SENS WP					0.0			
(12)	LOSS SENSITIVE DISCOUNT - WP (in 000s)		0	0	0	0	0	0	0
(13)	NWP RBC AFTER DSCT (in 000s)	0	0	0	0	0	0	0	9,492
(14)	PREMIUM CONCENTRATION FACTOR								
(15)	NET WRITTEN PREMIUM RBC x 1000 (converted to whole								
	dollars)								

PRBC

CONFIDENTIAL PHH BOGANSKY CFPB 003344

UNDERWRITING RISK - NET WRITTEN PREMIUMS (PR017) (Continued)

		(17)	(18)	(19)	(20)
		REIN.			
	SCH P LINE OF BUSINESS	LIABILITY	PL	WARRANTY	TOTAL
(1)	INDUSTRY AVERAGE LOSS & EXPENSE RATIO				
(2)	COMPANY AVERAGE LOSS & EXPENSE RATIO				XXX
(3)	LINE (2)/ LINE (1)				XXX
(4)	INDUSTRY LOSS & EXPENSE RATIO		1.164		XXX
(5)	COMPANY RBC LOSS & EXPENSE RATIO (3)x(4)x.5+(4)x.5		1.164		XXX
(6)	COMPANY UNDERWRITING EXPENSE RATIO				XXX
λ	ADJUSTMENT FOR INVESTMENT INCOME	0.810			XXX
(8)	C/Y NET WRITTEN PREMIUM (in 000s)	0	0	0	
(9)	BASE WRITTEN PREMIUM RISK BASED-CAPITAL (in 000's)				
, í	MAX {D, (8) x [(5) x (7) + (6) - 1]}	0	0	0	
(10)	% DIRECT LOSS SENS WP	.0.0	0.0		XXX
λ1ή.	% ASSUMED LOSS SENS WP	0.0	0.0		XXX
(12)	LOSS SENSITIVE DISCOUNT - WP (in 000s)	0	0	0	0
(13)	NWP RBC AFTER DSCT (in 000s)	0	0	0	9,492
(14)	PREMIUM CONCENTRATION FACTOR				1.000
(15)	NET WRITTEN PREMIUM RBC x 1000 (converted to whole				
()	dollars)				9,492,000

PRBC

CONFIDENTIAL PHH BOGANSKY CFPB 003345

2014-CFPB-0002 Document 43-Q Filed 10/31/2014 Page 179 of 196

Atrium Insurance Corporation

HEALTH PREMIUMS (PR018)

	Description	Annual Statement Source	(1) Statement Value	Factor	(2) RBC Requirement
	Medical Insurance Premium - Individual Morbidity				
(1)	Usual and Customary Major Medical and Hospital	Earned Premium (Schedule H Part 1, Line 2 in part)		+	ХХХ
(2)	Medicare Supplement	Earned Premium (Schedule H Part 1, Line 2 in part) Earned Premium (Schedule H Part 1, Line 2 in part)		+	XXX
(3)	Dental & Vision	Earned Premium (Schedule H Part 1, Line 2 in part)		1	XXX XXX
(3)	Medicare Part D Coverage	Earned Premium (Schedule H Part 1, Line 2 in part)			XXX
		Earned Premium (Schedule H Part 1, Line 2 in part) Earned Premium (Schedule H Part 1, Line 2 in part)		0.120 *	
(3.2)		Earned Premium (Schedule H Part 1, Line 2 in part) Earned Premium (Schedule H Part 1, Line 2 in part)		0.035 *	0
(4)	Hospital Indemnity and Specified Disease *				0
(5)		Earned Premium (Schedule H Part 1, Line 2 in part)		‡	0
(6)	Other Accident	Earned Premium (Schedule H Part 1, Line 2 in part)		0.050	U
1	Medical Insurance Premium - Group and Credit Morbidity				
(7)	Usual and Customary Major Medical, Hospital	Earned Premium (Schedule H Part 1, Line 2 in part)		†	ХХХ
(8)	Dental & Vision	Earned Premium (Schedule H Part 1, Line 2 in part)		†	ХХХ
(9)	Stop Loss and Minimum Premium	Earned Premium (Schedule H Part 1, Line 2 in part)		0.250	0
(10)	Medicare Supplement	Earned Premium (Schedule H Part 1, Line 2 in part)		†	ХХХ
(10.1)	Medicare Part D Coverage (see instructions for limits)	Earned Premium (Schedule H Part 1, Line 2 in part)		+	XXX
(10.2)	Supplemental benefits within Part D Coverage	Earned Premium (Schedule H Part 1, Line 2 in part)		0.120 *	0
<u>(11)</u>	Hospital Indemnity and Specified Disease *	Earned Premium (Schedule H Part 1, Line 2 in part)		0.035 *	0
(12)		Earned Premium (Schedule H Part 1, Line 2 in part)		±	0
(13)	Other Accident	Earned Premium (Schedule H Part 1, Line 2 in part)		0.050	0
(14)	Federal Employee Health Benefit Plan	Earned Premium (Schedule H Part 1, Line 2 in part)		0.000	0
	Disability Income Premium				
(15)	Noncancellable Disability Income - Individual Morbidity	Earned Premium (Schedule H Part 1, Line 2 in part)		t	0
(16)	Other Disability Income - Individual Morbidity	Earned Premium (Schedule H Part 1, Line 2 in part)		±	0
(17)		Earned Premium (Schedule H Part 1, Line 2 in part)		÷	0
(18)				÷	0
(19)		Earned Premium (Schedule H Part 1, Line 2 in part)		÷	0
(20)		Earned Premium (Schedule H Part 1, Line 2 in part)			0
(21)	Disability Income – Group Short-Term	Earned Premium (Schedule H Part 1, Line 2 in part)		t	0
()	Long-Term Care			+	
(00)	Long-term Care	Formed December (Ochodale U.Dect 4, Line Oliver et)		0.100	0
(22)	Noncancellable Long-Term Care Premium – Rate Risk **	Earned Premium (Schedule H Part 1, Line 2 in part)			0
(23)	Other Long-Term Care Premium #	Earned Premium (Schedule H Part 1, Line 2 in part)		0.000	0
	Health Premium with Limited Underwriting Risk				
(24)	ASC Business with Premium Reserve	Earned Premium (Schedule H Part 1, Line 2 in part)		0.000	0
	Other Health				
(25)	Other Health	Earned Premium (Schedule H Part 1, Line 2 in part)		0.120	0
(26)	Total Earned Premiums C(1), L(26) should equal Schedule H Part 1 Column 1 Line 2		0		0
(27)	Additional Reserves for Credit Disability Plans	Company Records		ş	
(28)	Additional Reserves for Credit Disability Plans, prior year	Company Records		ŝ	

† The premium amounts in these lines are transferred to PR019 Underwriting Risk - Premium Risk for Comprehensive Medical, Medicare Supplement and Dental & Vision Lines (1.1) and (1.2) for the calculation of risk-based capital. The premium amounts are included here to assist in the balancing of total health premium. If managed care arrangements have been entered into, the company may also complete PR020 Underwriting Risk - Managed Care Credit. In which case, the company will also need to complete PR011 Health Credit Risk in the formula. If there are amounts in any of lines (1), (2), (3), (7), (8) or (10) on page PR018 Health Premiums, the company will also be directed to complete the Health Administrative Expense portion of PR021. The two tiered calculation is illustrated in the risk-based capital instructions for PR018 Health Premiums.

The balance of the RBC requirement for Long Term Care – Morbidity Risk is calculated on Page PR022. The premium is shown to allow totals to check to Schedule H.

* If there is premium included on either or both of these lines, the RBC value in Column (2) will include 3.5 % of such premium and \$50,000 (included in the line with the larger premium).

** The factor applies to all Noncancellable premium.

§ These amounts are used to adjust the premium base for single premium credit disability plans that carry additional tabular reserves.

UNDERWRITING RISK - PREMIUM RISK FOR COMPREHENSIVE MEDICAL, MEDICARE SUPPLEMENT AND DENTAL & VISION (PR019) (Experience Eluctuation Risk in Life RBC formula)

		(1)	(2)	(3)	(4)	(5)
	LINE OF BUSINESS	Comprehensive Medical	Medicare Supplement	Dental & Vision	Medicare Part D Coverage	TOTAL
(1.1)	Premium - Individual	0	0	0	0	0
(1.2)	Premium - Group	0	0	0	0	0
(1.3)	Premium - Total = (Line (1.1) - Line (1.2)	0	0	0	0	0
(2)	Title XVIII - Medicare†		XXX			0
(3)	Title XIX - Medicaid†		XXX			0
(4)	Other Health Risk Revenue†		XXX			0
(5)	Underwriting Risk Revenue = Lines (1.3) + (2) + (3) + (4)	0	0	0	0	0
(6)	Net Incurred Claims					
(7)	Fee-for Service Offset†		XXX			0
(8)	Underwriting Risk Incurred Claims = Line (6) - Line (7)	0	0	0	0	0
(9)	Underwriting Risk Claims Ratio - Line (8)/Line (5)		0.000		0.000	XXX
(10.1)	Underwriting Risk Factor for Initial Amounts of Premium‡		0.105		0.141	XXX
(10.2)	Underwriting Risk Factor for Excess of Initial Amount‡			0.076	0.109	
(10.3)	Composite Underwriting Risk Factor					XXX
(11)	Base Underwriting Risk RBC = Line (5) x Line (9) x Line (10.3)	0	0	0	0	0
(12)	Managed Care Discount Factor = PR020 Column (3) Line (12)		0.000		0.000	XXX
(13)	Base RBC After Managed Care Discount = Line (11) x Line (12)	0	0	0	0	0
(14)	RBC Adjustment For Individual = [{Line (1.1) x (1.2) + Line (1.2)}/Line (1.3)] x Line (13)§	0	0	0	0	0
(15)	Maximum Per-Individual Risk After Reinsurance†					XXX
(16)	Alternate Risk Charge*	0	0	0	0	0
(17)	Net Alternate Risk Charge£			0	0	0
(18)	Net Underwriting Risk RBC (Maximum of Line (14) or Line (17))	0	0	0	0	0

+ Source is company records unless already included in premiums.

‡ For Comprehensive Medical the Initial Premium Amount is \$25,000,000 or the amount in Line (1.3) if smaller. For Medicare Supplement and Dental & Vision the Initial Premium Amount is \$3,000,000 or the amount in Line (1.3) if smaller. For Medicare Part D the Initial Premium Amount is \$25,000,000 or the amount in Line (1.3) if smaller.

§ Formula applies only to Column (1), for all other columns Line (14) should equal Line (13).

* The Line (16) Alternate Risk Charge is calculated as follows:

LESSER OF:	\$1,500,000 or	\$50,000 or	\$50,000 or	\$150,000 or	Maximum of
	2 x Maximum	2 x Maximum	2 x Maximum	6 x Maximum	Columns
	Individual Risk	Individual Risk	Individual Risk	Individual Risk	(1), (2) and (3) and (4)

£ Applicable only if Line (16) for a column equals Line (16) for Column (5), otherwise zero.

CONFIDENTIAL PHH BOGANSKY CFPB 003347

UNDERWRITING RISK - MANAGED CARE CREDIT (PR020)

			(2)		(3)	(4) Part D
	Description	Annual Statement Source	Paid Claims	Factor	Weighted Claims+	Weighted Claims++
	Comprehensive Medical, Medicare Supplement and Dental & Vision Claim Payments					
(1)	Category 0 - Arrangements not Included in Other Categories	Company Records		0.000	0	
(2)	Category 1 - Payments Made According to Contractual Arrangements	Company Records		0.150	0	
(3)	Category 2a - Subject to Withholds or Bonuses - Otherwise Category 0 *	Company Records		*	0	
(4)	Category 2b - Subject to Withholds or Bonuses - Otherwise Category 1 **	Company Records		**	0	
(5)	Category 3a - Capitated Payments Directly to Providers	Company Records		0.600	0	
(6)	Category 3b - Capitated Payments to Regulated Intermediaries	Company Records		0.600	0	
(7)	Category 3c - Capitated Payments to Non-Regulated Intermediaries	Company Records		0.600	0	
(8)	Category 4 - Medical & Hospital Expense Paid as Salary to Providers	Company Records		0.750	0	
(9)	Sub-Total Paid Claims	Sum of Lines (1) through (8)	0		0	
	Medicare Part D Coverage Claim Payments					
(10.1)	Category 0 - No Federal Reinsurance or Risk Corridor Protection	Company Records	ХХХ	ХХХ		ХХХ
l` í	Category 1 - Federal Reinsurance but no Risk Corridor Protection	Company Records	ХХХ	XXX		XXX
l` í	Category 2a - No Federal Reinsurance but Risk Corridor Protection			0.500		0
· /	Category 3a - Federal Reinsurance and Risk Corridor Protection apply			0.650		0
(10.5)	Sub-Total Paid Claims	Sum of Lines (10.1) through (10.4)	0			0
	Total Paid Claims	Sum of Lines (9) and (10.5)	0			
(11)	Weighted Average Managed Care Discount	Col. (3) = Col (3) Line (9)/Col (2) Line (9).			0.000	0.000
		Col (4) = Col (4) Line (10.5)/Col (2) Line (10.5)				
(12)	Weighted Average Managed Care Risk Adjustment Factor	Col (3) = 1.0 - Col (3) Line (11).				
		Col (4) = 1.0 - Col (4) Line (11)				
	Calculation of Category 2 Managed Care Factor		(1) Amount			
(13)	Withhold & bonus payments, prior year	Company Records				
(14)	Withhold & bonuses available, prior year	Company Records				
(15)	Managed Care Credit Multiplier - average withhold returned	Line (13)/Line (14)				
(16)	Withhold & bonuses available, prior year	Line (14)	0			
(17)	Claims payments subject to withhold, prior year	Company Records				
(18)	Average withhold rate, prior year	Line (16)/Line (17)				
(19)	Managed Care Credit Discount Factor, Category 2	Minimum of 0.25 or Line (15) x	0.000			
		Line (18)				

* Category 2 Managed Care Factor calculated on Line (19).

** Category 2 Managed Care Factor calculated on Line (19) with a minimum factor of 15 percent.

+ This column is for a single result for the Comprehensive Medical & Hospital, Medicare Supplement and Dental managed care discount factor.

++ This column is for the Medicare Part D managed care discount factor.

PRBC

CONFIDENTIAL PHH BOGANSKY CFPB 003348

UNDERWRITING RISK - OTHER AND TOTAL NET HEALTH PREMIUM RBC (PR021)

	Description	Data Source	(1) Amount	Factor	(2) RBC Requirement
	Rate Guarantees & Federal Employees Health Benefits				
(1)	Business with Rate Guarantees Between 15 - 36 Months	Company Records		0.024	
(2)	Business with Rate Guarantees Over 36 Months	Company Records		0.064	
(3)	Federal Employees Health Benefit Program (FEHBP) Claims Incurred	Company Records		0.020	
(4)	Total, Rate Guarantees & Federal Employees Health Benefits	L(1) + L(2) + L(3)	0		
	Administrative Expenses for Certain A&H Coverages				
(5)	Total Accident and Health Premiums	PR018 Health Premiums Column (1) Line (26)	0		
(6)	Accident and Health Premiums from Underwriting Risk	PR019 Underwriting Risk Column (6) Line (1.3)	0		
(7)	Accident and Health Premiums Factor	Line (6)/Line (5)			
(8)	Administrative Expenses for Health Insurance	Company Records			
(9)	Less Administrative Expenses for Administrative Services Contracts (ASC) included in Line $\left(\delta \right)$	Company Records			
(10)	Less Administrative Expenses for Administrative Services Only (ASO) Business included in Line (8)	Company Records			
(11)	Less Administrative Expenses for Commissions and Premium Taxes	Company Records			
(12)	Net Administrative Expenses.		0		
(13)	Composite Health Administrative Expense Risk Factor	(7% of Line (6) up to \$25 million + 4% of excess)/Line (6)	0.070		
(14)	Administrative Expense Component for Health	Line (12) x Line (7) x Line (13)			
	Health ASO/ASC				
(15)	Administrative Expenses for ASC Business	Company Records *		0.020	
(16)	Administrative Expenses for ASO Business	Company Records *		0.020	
(17)	Total Health ASO/ASC	Lines (15) + (16)	0		
(18)	Total Underwriting Risk - Other	Lines (4) + (14) + (17)			
	TOTAL NET HEALTH PREMIUM RBC:				
(19)	Total Health Premium RBC	Line (18) + PR018 Column (2), Line (26) + PR019 Column (5), Line (18)			
(20)	Premium Concentration Factor from U/W Risk Worksheet	PR017 C(20) L(14)			
(21)	Total Net Health Premium RBC	Line (19) x Line (20)			

* Line 15 should be greater than or equal to Line (9). Line (16) should be greater than or equal to Line (10).

PRBC

CONFIDENTIAL PHH BOGANSKY CFPB 003349

2014-CFPB-0002 Document 43-Q Filed 10/31/2014 Page 183 of 196

Atrium Insurance Corporation

LONG-TERM CARE (PR022)

PRBC

Description	Annual Statement Source	(1) Amount	Factor	(2) RBC Requirement
Long-Term Care (LTC) Insurance Premium				
(1) All LTC Premium - Morbidity Risk (to \$50 million)	Line (4.1) Column (1) up to 50 million	0	0.100	0
(2) LTC Premium (over \$50 million) - Morbidity Risk	Remainder of Line (4.1) Column (1) over 50 million	0	0.030	0
(3) Premium-based RBC	Col (2), L(1) + L(2)			0

			(1)	(2)	(3) Cal (2)(1)	(4)
	Description	Annual Statement Source	Premiums	Incurred Claims	Col.(2)(1) Loss Ratio §	RBC Requirement
	Historical Loss Ratio Experience					
(4.1)	Current Year	Company Records			0.000	
(4.2)	Immediate Prior Year	Company Records			0.000	
(4.3)	Average Loss Ratio	If loss ratics are used, [Column (3) Line (4.1) + Line (4.2)]/2, otherwise zero			0.000	
(5)	Adjusted LTC Claims for RBC	If Column (3) Line (4.3) <> 0, then [Column (1) Line (1) + Line (2)] X Column (3) Line (4.3), else Column (2)Line (4.1)		0		
(5.1)	Claims (to \$35 million) – Morbidity Risk †	Lower of Column (2) Line (5) and \$35 million		0	0.370	0
(5.2)	Claims (over \$35 million) – Morbidity Risk ‡	Excess of Column (2) Line (5) over \$35 million		0	0.120	0
(6)	Claims-based RBC	L(5.1) + L(5.2)		0		0
(7)	L⊤C Morbidity Risk	Col(2), L(3) + Col (4), L(6)				0

† If Column (1), Line (4.1) is positive, then a factor of 0.250 is used. Otherwise, a higher factor of 0.370 is used.

‡ If Column (1), Line (4.1) is positive, then a factor of 0.080 is used. Otherwise, a higher factor of 0.120 is used.

§ If Column (1), Line (4.1) or (4.2) are less than or equal to zero or if Column (2), Line (4.1) or (4.2) are less than zero, the loss ratios are not used and Column (3), Line (4.3) is set to zero.

CONFIDENTIAL PHH BOGANSKY CFPB 003350

2014-CFPB-0002 Document 43-Q Filed 10/31/2014 Page 184 of 196

Atrium Insurance Corporation

HEALTH CLAIM RESERVES (PR023)

	Description	Annual Statement Source	(1) Statement Value	Factor	(2) RBC Requirement
(1)	Individual claim reserves	Company Records		0.050	0
(2)	Group & credit claim reserves	L(3) - L(1)	0	0.050	0
(3)	Total Health Claims Reserve RBC	Sch H Pt 2, Sec C, Col 1, Line 1	0		0
(4)	Loss Concentration Factor	PR016, C(20) L(14)			1.000
(5)	Net Health Claims Reserves RBC	L(3) × L(4)			0

PRBC

CONFIDENTIAL PHH BOGANSKY CFPB 003351

PREMIUM STABILIZATION RESERVES (PR024)

	Description	Data Source	(1) Statement Value	Factor	(2) RBC Requirement
	Group & Credit Health Premium Stabilization Reserves Reported				
(1)	Stabilization Reserves and Experience Rating Refunds	Company Records		0.500	0
(2)	Provision for Experience Rating Refunds	Company Records		0.500	0
(3)	Reserve for Group Rate Credits	Company Records		0.500	0
(4)	Reserve for Credit Rate Credits	Company Records		0.500	0
(5)	Premium Stabilization Reserves	Company Records		0.500	0
(6)	Total of Preliminary Premium Stabilization Reserve Credit	Sum of Lines (1) through (5)	0		0
	Group & Credit Health Risk-Based Capital				
(7)	Maximum Risk-Based Capital	PR023 Health Claim Reserves Column (2) Line (2) + PR018 Health Premiums Column (2) Lines (9), (11), (12), (13), (17), (18), (19), (20) and (21) +[PR019 Underwriting Risk - Premium Risk Column (5) Line (18) - Column (4) Line (18) x Line (1.2)/Line (1.3)]	0		
(8)	Final Premium Stabilization Reserve Credit	Column (2) Line (6), but not more than Column (1) Line (7)	0	-1.000	0

CONFIDENTIAL PHH BOGANSKY CFPB 003352

CAPITAL NOTES BEFORE LIMITATION (PR025)

	Years to Maturity at the Time of the Statement	(1) Original Principal Amount	Limitation Factor	(2) Limitation on Principal Amount	(3) Current Principal Amount	(4) Credit to Total Adjusted Capital*
	Capital Notes Maturing 15 Years or less from the Year of Issue					
(1)	Greater than 0 and less than or equal to 1		0.000	0		0
(2)	Greater than 1 and less than or equal to 2		0.200	0		0
(3)	Greater than 2 and less than or equal to 3.		0.400	0		0
(4)	Greater than 3 and less than or equal to 4		0.600	0		0
(5)	Greater than 4 and less than or equal to 5		0.800	0		0
(6)	Greater than 5		1.000	0		0
	Capital Notes Maturing more than 15 Years from the Year of Issue					
(7)	Greater than 0 and less than or equal to 1		0.000	0		0
(8)	Greater than 1 and less than or equal to 2		0.100	0		0
(9)	Greater than 2 and less than or equal to 3		0.200	0		0
(10)	Greater than 3 and less than or equal to 4		0.300	0		0
(11)	Greater than 4 and less than or equal to 5		0.400	0		0
(12)	Greater than 5 and less than or equal to 6		0.500	0		0
(13)	Greater than 6 and less than or equal to 7		0.600	0		0
(14)	Greater than 7 and less than or equal to 8		0.700	0		0
(15)	Greater than 8 and less than or equal to 9		0.800	0		0
(16)	Greater than 9 and less than or equal to 10		0.900	0		0
(17)	Greater than 10		1.000	0		0
(18)	Credit for Capital Notes Before Limitation (sum of lines (1) through (17)) (4) is calculated as the lesser of Column (2) or Column (3).	0		0	0	0

* Column (4) is calculated as the lesser of Column (2) or Column (3).

PRBC

CONFIDENTIAL PHH BOGANSKY CFPB 003353

CALCULATION OF TOTAL ADJUSTED CAPITAL (PR026)

	Description	Annual Statement Source	(1) Statement Value*	Factor	(2) Adjusted Capital
(1)	Capital and Surplus.	P3 C1 L35		1.000	
(2)	Non-Tabular Discount - Losses	Sch P P1 - Sum C32 L12	0	1.000	
(3)	Non-Tabular Discount - Expense	Sch P P1 - Sum C33 L12	0	1.000	
(4)	Discount on Medical Loss Reserves Reported as Tabular in Schedule P	Company Records		1.000	
(5)	Discount on Medical Expense Reserves Reported as Tabular in Schedule P	Company Records		1.000	
(6)	P&C Subs Non-Tabular Discount - Losses	Subs' Sch P Pt1 - Sum C32 L12		1.000	
(7)	P&C Subs Non-Tabular Discount - Expense	Subs' Sch P Pt1 - Sum C33 L12		1.000	
(8)	P&C Subs Discount on Medical Loss Reserves Reported as Tabular in Schedule P	Subs' Company Records		1.000	
(9)	P&C Subs Discount on Medical Expense Reserves Reported as Tabular in Schedule P.	Subs' Company Records		1.000	
(10)	AVR - Life Subs	Subs P3 C1 L24.1		1.000	
(11)	Dividend Liability - Life Subs	Subs P3 C1 L6.1 + L6.2		0.500	
(12)	Total Adjusted Capital Before Capital Notes L(1) - L(2) - L(3) - L(4) - L(5) - L(6) - L(7)	<u>- L(8) - L(9) + L(10) + L(11)</u>			59,507,823
(13.1)	Credit for Capital Notes Surplus Notes	Page 3 Column 1 Line 31	0		
(13.2)	Limitation on Capital Notes	0.5 x [Line(12) - Line (13.1)] - Line 13.1, but not less than zero	29 , 753 , 912		
(13.3)	Capital Notes Before Limitation	PR025 Column (4) Line (18)	0		
(13.4)	Credit for Capital Notes	Lesser of Column (1) Line (13.2) of Line (13.3)			
(14)	Total Adjusted Capital (Post-Deferred Tax)	Line (12) + Line (13.4)			59,507,82
	Sensitivity Test:				
(15)	Deferred Tax Assets	Page 2, Line 16.2		1.000	
(15.1)	Deferred Tax Liabilities	Page 3, Line 7.2	0	1.000	
(16)	Deferred Tax Assets for Subsidiary	Company Record		1.000	
(16 1)	Deferred Tax Liabilities for Subsidiary	Company Record		1.000	
(16.1)	,				

* Report amounts in this column as whole dollars.

PRBC

CONFIDENTIAL PHH BOGANSKY CFPB 003354

Company Code 10362

Atrium Insurance Corporation

CALCULATION OF TOTAL RISK-BASED CAPITAL AFTER COVARIANCE (PR027) R0-R1

	Description	PRBC O&I Reference	(1) RBC Amount
	R0 - Asset Risk - Subsidiary Insurance Companies		
(1)	Affiliated US P&C Insurers - Directly Owned	PR003 L(1) C(5)	
(2)	Affiliated US P&C Insurers - Indirectly Owned	PR003 L(4) C(5)	
(3)	Affiliated US Life Insurers - Directly Owned	PR003 L(2) C(5)	
(4)	Affiliated US Life Insurers - Indirectly Owned	PR003 L(5) C(5)	
(5)	Affiliated US Health Insurer - Directly Owned	PR003 L(3) C(5)	
(6)	Affiliated US Health Insurer - Indirectly Owned	PR003 L(6) C(5)	
(7)	Affiliated US Alien Insurers - Directly Owned		
(8)	Affiliated US Alien Insurers - Indirectly Owned	PR003 L(9) C(5)	
(9)	Misc Off-Balance Sheet - Non-controlled Assets	PR013 L(12) C(2)	
(10)	Misc Off-Balance Sheet - Guarantees for Affiliates	PR013 L(13) C(2)	
(11)	Misc Off-Balance Sheet - Contingent Liabilities		
(12)	Total R0	$ \begin{array}{c} L(1) + L(2) + L(3) + L(4) + L(5) + L(6) + L(7) + L(8) + \\ L(9) + L(10) + L(11) \end{array} $	
	R1 - Asset Risk - Fixed Income		
(13)	Class 01 U.S. Government Agency Bonds	PR005 L(2) C(2)	
(14)	Unaffiliated Bonds Subject to Size Factor	PR005 L(21) C(2) + PR014 L(9) C(2)	
(15)	Bond Size Factor RBC	PR005 L(24) C(2)	
(16)	Bonds - Affiliated Invest Sub	PR003 L(7) C(4)	
(17)	Bonds - Affiliated Hold. Co. in excess of Ins. Subs.	PR003 L(10) C(4)	
(18)	Bonds - Investment in Parent		
(19)	Bonds - Affiliated US P&C Not Subject to RBC		
(20)	Bonds - Affiliated US Life Not Subject to RBC	PR003 L(13) C(4)	
(21)	Bonds - Affiliated US Health Insurer Not Subject to RBC	PR003 L(14) C(4)	
(22)	Bonds - Affiliated Non-insurer	PR003 L(15) C(4)	
(23)	Other Long-Term Assets - Mortgage Loans	PR007 L(10) C(2)	
(24)	Misc Assets - Collateral Loans	PR008 L(14) C(2)	
(25)	Misc Assets - Cash	PR008 L(3) C(2)	
(26)	Misc Assets - Cash Equivalents	PR008 L(6) C(2)	
(27)	Misc Assets - Other Short-Term Investments	PR008 L(11) C(2)	
(28)	Replication -Synthetic Asset: One Half	PR009 L(9999999)C(7)	(
(29)	Asset Concentration RBC - Fixed Income	PR010 L(7) C(3) Grand Total Page	
(30)	Total R1	L(13)+L(14)+L(15)+L(16)+L(17)+L(18)+L(19)+L(20)+ L(21)+L(22)+L(23)+L(24)+L(25)+L(26)+L(27) +L(28)+L(29)	707,468

PRBC

PHH BOGANSKY CFPB 003355 CFPB-PHH-00096527

CONFIDENTIAL

CALCULATION OF TOTAL RISK-BASED CAPITAL AFTER COVARIANCE (PR028) R2-R3

			(1)
	Description	PRBC O&I Reference	RBC Amount
	R2 - Asset Risk - Equity		
(31)	Common - Affiliated Investment Subsidiary	PR003 L(7) C(2)	
(32)	Common - Affiliated Hold. Company in excess of Ins. Subs.	PR003 L(10) C(2)	
(33)	Common - Investment in Parent	PR003 L(11) C(2)	C
(34)	Common - Affiliated US P&C Not Subject to RBC	PR003 L(12) C(2)	(
(35)	Common - Affiliated US Life Not Subject to RBC	PR003 L(13) C(2)	
(36)	Common - Affiliated Health Insurer Not Subject to RBC	PR003 L(14) C(2)	
(37)	Common - Affiliated Non-insurer	PR003 L(15) C(2)	
(38)	Preferred - Affiliated Invest Sub	PR003 L(7) C(3)	
(39)	Preferred - Affiliated Hold. Co. in excess of Ins. Subs.	PR003 L(10) C(3)	
(40)	Preferred - Investment in Parent	PR003 L(11) C(3)	
(41)	Preferred - Affiliated US P&C Not Subject to RBC	PR003 L(12) C(3)	
(42)	Preferred - Affiliated US Life Not Subject to RBC	PR003 L(13) C(3)	
(43)	Preferred - Affiliated US Health Insurer Not Subject to RBC	PR003 L(14) C(3)	
(44)	Preferred - Affiliated Non-insurer	PR003 L(15) C(3)	
(45)	Unaffiliated Preferred Stock, Including Hybrids	PR006 L(13) C(2) + PR014 L(16) C(2)	
(46)	Unaffiliated Common Stock	PR006 L(20) C(2) + PR014 L(17) C(2)	
(47)	Other Long-Term Assets - Real Estate	PR007 L(7) C(2)	
(48)	Other Long-Term Assets - Schedule BA Assets	PR007 L(13) C(2) + PR014 L(18) C(2) +	
		PR014 L(19) C(2)	
(49)	Misc Assets - Receivable for Securities	PR008 L(1) C(2)	
(50)	Misc Assets - Aggregate Write-ins for Invested Assets	PR008 L(2) C(2)	
(51)	Replication -Synthetic Asset: One Half	PR009 L(9999999)(7)	
(52)	Asset Concentration RBC - Equity	PR010 L(22) C(3) Grand Total Page	12,078,523
(53)	Total R2	$\begin{array}{ll} L(31)+L(32)+L(33)+L(34)+L(35)+L(36)\\ +L(37)+L(38)+L(39)+L(40)+L(41)+L(42)+L(43)+L(44)\\ +L(45)+L(46)+L(47)+L(48)+L(49)+L(50)+L(51)+L(52)\\ \end{array}$	24 , 157 , 046
	R3 - Asset Risk - Credit		
(54)	Other Credit RBC	PR011 L(16) C(4) - L(9) C(4)	
(55)	One Half of Rein Recoverables	0.5 x PR011 L(9) C(4)	
(56)	Other Half of Rein Recoverables	If R4 L(60)>(R3 L(54) + R3 L(55)),0,otherwise, R3 L(55)	(
(57)	Health Credit Risk	PR012 L(12) C(2)	
(58)	Total R3	L(54) + L(55) + L(56) + L(57)	346,997

PRBC

CONFIDENTIAL PHH BOGANSKY CFPB 003356

Company Code 10362

Atrium Insurance Corporation

CALCULATION OF TOTAL RISK-BASED CAPITAL AFTER COVARIANCE (PR029) R4-R5

	Description	PRBC O&I Reference	(1) RBC Amount
	R4 - Underwriting Risk - Reserves		
(59)	One half of Reinsurance RBC	. If R4 L(60)>(R3 L(54) + R3 L(55)), R3 L(55), otherwise, 0	(
(60)	Total Adjusted Unpaid Loss/Expense Reserve RBC	- PR016 L(15) C(20)	
(61)	Excessive Premium Growth - Loss/Expense Reserve	PR015 L(13) C(8)	
(62)	A&H Claims Reserves Adjusted for LCF	. PR023 L(5) C(2)	
(63)	Total R4	. L(59)+L(60)+L(61)+L(62)	10,970,000
	R5 - Underwriting Risk - Net Written Premium		
(64)	Total Adjusted NWP RBC	PR017 L(15) C(20)	9,492,000
(65)	Excessive Premium Growth - Written Premiums Charge	. PR015 L(14) C(8)	
(66)	Total Net Health Premium RBC	. PR021 L(21) C(2)	
(67)	Health Stabilization Reserves.	. PR024 L(8) C(2)	
(68)	Total R5	L(64)+L(65)+L(66)+L(67)	
(69)	Total RBC After Covariance = R0 + SQRT(R1^2+R2^2+R3^2+R4^2+R5^2)		
(70)	Authorized Control Level RBC = .5 x Total RBC After Covariance		14,094,52

PRBC

CONFIDENTIAL PHH BOGANSKY CFPB 003357

2014-CFPB-0002 Document 43-Q Filed 10/31/2014 Page 191 of 196 Atrium Insurance Corporation

TREND TEST PR030

			(1)	(2)
	Description	Annual Statement Source	Amount	Result
	Original RBC% Before Applying Trend Test			
(1)	Authorized Control Level Risk-Based Capital	- PR029, C(1) L(70)		
(2)	Total Adjusted Capital	PR026, C(2) L(14)		
(3)	RBC %	L(2)C(1) / L(1)C(1)	422.200	
	Combined Ratio Data			
(4)	Premiums Earned	. Pg 4, Col 1, L 1		
(5)	Losses Incurred	- Pg 4, Col 1, L 2	51,044,716	
(6)	Loss Expenses Incurred	. Pg 4, Col 1, L 3	0	
(7)	Other Underwriting Expenses Incurred	. Pg 4, Col 1, L 4	4, 738, 444	
(8)	Aggregate Write-ins for Underwriting Deductions	_ Pg 4, Col 1, L 5	0	
(9)	Dividends to Policyholders	- Pg 4, Col 1, L 17	0	
(10)	Net Written Premiums	. Pg 8, Col 6, L 35		
	Combined Ratio Calculation			
(11)	Loss Ratio	- [Pg 4, Col 1, L 2 + Pg 4, Col 1, L 3] / Pg 4, Col 1, L1		
(12)	Dividend Ratio	Pg 4, Col 1, L 17 / Pg 4, Col 1, L1	0.000	
(13)	Expenses Ratio	[Pg 4, Col 1, L 4 + Pg 4, Col 1, L 5] / Pg 8, Col 6, L35		
(14)	Combined Ratio	. L(11) + L(12) + (L13)	147.100	
(15)	Trend Test Result †	If L(3) Between 200% & 300% & L(14)>120%, L(15), YES, Otherwise, NO		NO

* The Trend Test applies only if L(15) = Yes.

‡ If result = YES, the company triggers regulatory attention at the Company Action Level based on the trend test.

Note: This page is for information only until the modifications made by Capital Adequacy Task Force to the Risk-Based Capital (RBC) FOR INSURERS MODEL ACT are implemented by states.

COMPARISON OF TOTAL ADJUSTED CAPITAL TO RISK-BASED CAPITAL (PR031)

	Description	Abbreviation	(1) Amount
Exclud	ing the Trend Test:		
(1)	Total Adjusted Capital (Post-Deferred Tax: PR026 Line 14)		
(2)	Company Action Level = 200% of Authorized Control Level	CAL	
(3)	Regulatory Action Level = 150% of Authorized Control Level	RAL	
(4)	Authorized Control Level = 100% of Authorized Control Level	ACL	
(5)	Mandatory Control Level = 70% of Authorized Control Level	MCL	9,866,169
(6)	Level of Action, if Any (excluding the trend test)		NOI
cludi	ng the Trend Test:		
(7)	Level of Action, if Any (including the trend test)		NON
	THE FOLLOWING NUMBERS MUST BE REPORTED IN THE FIVE YEAR HISTORY EXHIBIT ON THE INDICATED LINE		
	Total Adjusted Surplus to Policyholders	Five Yr Hist C1 L28	
	Authorized Control Level Risk-Based Capital	Five Yr Hist C1 L29	14,094,527

PRBC

CONFIDENTIAL PHH BOGANSKY CFPB 003359

UNDERWRITING AND INVESTMENT EXHIBIT - PREMIUMS WRITTEN (PR032)

(1) Did your company write Accident and Health insurance in 2007 ?	No
If answer is yes, please complete Column 2, 2007 Net Premiums Written.	
(2) Did your company write Accident and Health insurance in 2006 ?	No
If answer is yes, please complete Column 3, 2006 Net Premiums Written.	
(3) Were the total net Premiums written zero in 2007 ?	No
(4) Were the total net Premiums written zero in 2006 ?	No

		(1)	(2)	(1)
	Line of Business	2008	2007 Net Premiums Written	2006
1.	Fire			
1. 2.	Allied Lines		XXX	XXX
∠. 3.	Farmowners Multiple Peril		XXX	ххх ХХХ
3. 4.	Homeowners Multiple Peril		XXX	ххх ХХХ
4. 5.	Commercial Multiple Peril		XXX	хлл. ХХХ
5. 6.	Commercial Multiple Peni Mortgage Guaranty		XXX	XXX
8.	Nongage Guaranty		XXX	XXX
o. 9.	Inland marine		XXX	XXX
9. 10.			XXX	XXX
10.	Financial Guaranty		XXX	XXX
11.1	Medical Malpractice - Occurrence Medical Malpractice - Claims-Made		XXX	ХХХ
11.2 12.			XXX	ххх ХХХ
12. 13.	Earthquake			
13. 14.	Credit accident and health (group and individual)		0	0
14.	Other Accident And Health		0	
15. 16.			XXX	XXX
10.	Workers' compensation		XXX	ххх ХХХ
17.1	Other Liability - Occurrence	V	XXX	
17.2	Other Liability - Claims-Made		XXX	ххх ХХХ
	Products Liability - Occurrence		XXX	XXX
18.2			XXX	XXX
19.1,19	2 Private Passenger Auto Liability		XXX	XXX
19.3,19	.4 Commercial Auto Liability		XXX	XXX
21.	Auto Physical Damage		XXX	
22. 23.	Aircraft (all perils)		ххх	ххх
23. 24.	Fidelity		XXX	ХХХ
24. 26.	Surety		XXX	XXX
20. 27.	Burglary and theft	0	XXX	XXX
27. 28.	Boiler and machinery		XXX	XXX
20. 29.	Credit		XXX	XXX
	International	0	XXX	
30. 31.	Warranty		XXX	XXX
31. 32.	Reinsurance Property		XXX	XXX
32. 33.	Reinsurance Liability	37,918,283	XXX	XXX
	Reinsurance Financial Lines		XXX XXX	XXX
34. 35.	Aggregate write-ins for other lines of business			
చరి.	TOTALS	37,918,283	32,444,098	36,103,057

PRBC

CONFIDENTIAL PHH BOGANSKY CFPB 003360

SCH F PT 3 REINSURANCE CREDIT AND MED TABULAR RESERVE (PR035)

Cr	redit Risk for Receivables	P	R011	(1)
	Annual Statement Source: Adjustment For Reinsurance Penalty For Affiliates			
	Applicable to Schedule F	Line	Column	Value
(1) S	chedule F Part 3, L0199999, L0299999, L1099999 and L1199999	9		
(2) S	chedule F Part 3, L0799999, Amounts Attributable to Exempt Pools	9	3	
(3) S	chedule F Part 3, L1699999, Amounts Attributable to Exempt Pools	9		
Ui	nderwriting Risk Reserves	P	R016	Value
	Annual Statement Source: Medical Tabular Reserve Discount	Line	Column	(000 Omitted)
(4) H	omeowner/Farmowner	7	1	
	rivate Passenger Auto Liability	7	2	
	ommercial Auto Liability	7	3	
	Vorkers' Compensation	7	4	
	ommercial Multiple Peril	7	5	
	ledical Malpractice - Occurrence	7	6	
	ledical Malpractice – Claims Made	7	7	
	pecial Liability	7	8	
(12) O	ther Liability - Occurrence	7	9	
	ther Liability – Claims Made	7	9	
(14) Fi	idelity & Surety	7	10	
(15) S	pecial Property	7	11	
(16) A	uto Physical Damage	7	12	
(17) O	ther (Credit, A&H)	7	13	
(18) F	inancial Guaranty/Mortgage guaranty	7	14	
(19) In	iternational	7	15	
(20) M	ledical Tabular Reserve Discount – Reinsurance: Property	7	16	
(21) M	ledical Tabular Reserve Discount – Reinsurance: Liability	7	17	
(22) M	ledical Tabular Reserve Discount – Reinsurance: Financial Lines	7	16	
	roducts Liability occurrence	7	18	
	roducts Liability Claims Made	7	18	
(25) W	Varranty	7	19	
(26) T	otal	7	20	
	nderwriting Risk - Premiums	P	R016	
	nnual Statement Source: STMTINCOME (page 4, col. 1, In 4)	Line	Column	Value
	ther Underwriting Expenses Incurred	6	1	4,738,44

PRBC

CONFIDENTIAL PHH BOGANSKY CFPB 003361

Company Code 10362

Atrium Insurance Corporation

GROSS WRITTEN PREMIUMS (PR036)

			(1)
	Description	Annual Statement Source	Statement Value
(1)	2008 Company Gross Written Premium - Direct	Pg 8, PREMWRTN, Col 1, L35	0
(2)	2008 Company Gross Written Premium - Assumed	Pg 8, PREMWRTN, Col 3, L35	
(3)	2007 Company Gross Written Premium - Direct	Pg 8, PREMWRTN, Col 1, L34	0
(4)	2007 Company Gross Written Premium - Assumed	Pg 8, PREMWRTN, Col 3, L34	32,444,098
(5)	2006 Company Gross Written Premium - Direct	Pg 8, PREMWRTN, Col 1, L34	0
(6)	2006 Company Gross Written Premium - Assumed	Pg 8, PREMWRTN, Col 3, L34	
(7)	2005 Company Gross Written Premium - Direct	Pg 8, PREMWRTN, Col 1, L34	0
(8)	2005 Company Gross Written Premium - Assumed		
(9)	2008 Group Gross Written Premium - Direct	Pg 8, PREMWRTN, Col 1, L35	
(10)	2008 Group Gross Written Premium - Assumed	Pg 8, PREMWRTN, Col 3, L35	
(11)	2007 Group Gross Written Premium - Direct	Pg 8, PREMWRTN, Col 1, L34	0
(12)	2007 Group Gross Written Premium - Assumed	Pg 8, PREMWRTN, Col 3, L34	0
(13)	2006 Group Gross Written Premium - Direct	Pg 8, PREMWRTN, Col 1, L34	0
(14)	2006 Group Gross Written Premium - Assumed	Pg 8, PREMWRTN, Col 3, L34	0
(15)	2005 Group Gross Written Premium - Direct	Pg 8, PREMWRTN, Col 1, L34	0
(16)	2005 Group Gross Written Premium - Assumed	Pg 8, PREMWRTN, Col 3, L34	0

CONFIDENTIAL PHH BOGANSKY CFPB 003362

CFPB-PHH-00096534

PRBC

CAPITATIONS PAID DIRECTLY TO PROVIDERS

Name of Provider	1 Paid Capitations During Year	2 Letter of Credit Amount	3 Funds Withheld	4 Protection Percentage	5 Exempt Capitations
0199999 -Capitations Paid Directly to Providers	0	XXX	XXX	XXX	0

CAPITATIONS PAID TO UNREGULATED INTERMEDIARIES

Name of Provider	1 Paid Capitations During Year	2 Letter of Credit Arnount	3 Funds Withheld	4 Protection Percentage	5 Exempt Capitations
0299999 -Capitations Paid to Unregulated Intermediaries	0	XXX	XXX	XXX	0

CAPITATIONS PAID TO REGULATED INTERMEDIARIES

	1	2	5
	Paid Capitations		Exempt
Name of Provider	Paid Capitations During Year	State of Domicile	Capitations
0399999 -Capitations Paid to Regulated Intermediaries	0	XXX	0

TOTAL CAPITATIONS

	1	5
	Paid Capitations	Exempt
Name of Provider	During Year	Capitations
Total	0	0

CONFIDENTIAL PHH BOGANSKY CFPB 003363

EXHIBIT R

UNITED STATES OF AMERICA CONSUMER FINANCIAL PROTECTION BUREAU

IN THE MATTER OF PHH CORPORATION

Case No.: 2011-0024-02

PHH CORPORATION'S SUPPLEMENTAL NORA SUBMISSION

As a follow-up to the September 10, 2013 meeting with the CFPB and in response to the letter from Mr. Gordon dated September 12, 2013, PHH Corporation ("PHH" or the "Company"), provides this supplemental submission in further support of its previously-submitted response to the CFPB's Notice and Opportunity to Respond and Advise ("NORA") process. The purpose of this submission is to respond to the particular issues raised by the CFPB during the meeting. PHH appreciates the opportunity to provide this additional information.

As stated previously, PHH's reinsurance agreements, all of which have now been commuted, fully complied with all applicable laws and regulations, as well as all applicable accounting standards. Further, during the recent financial crisis, Atrium paid more than \$156 million in claims pursuant to its agreements with UGI and Genworth. Those funds supported those entities during a period when their financial viability was threatened. Indeed, several other pmi companies, Triad and PMI for example, ended up defaulting on their insurance obligations and are now under regulatory supervision. The fact of the matter is that PHH carefully evaluated and monitored its business partners and chose not to rely on Triad and PMI for any significant portion of its portfolio. As history now bears out, the Company's evaluations were correct.

Turning to the issues raised at the September 10 meeting, as well as the requests for additional information stated in Mr. Gordon's September 12 letter, PHH offers the following:

CONFIDENTIAL

I. RESPA

During the course of the September 10 meeting, it became apparent to PHH that the CFPB may believe that the Company's decision to limit its business to particular pmi providers constitutes a violation of RESPA. It does not.

In 1997, HUD, the agency responsible for enforcement of RESPA, issued guidance in the form of an informal letter. *See* Letter from Nicolas P. Retsinas, Assistant Secretary for Housing-Federal Housing Commissioner, to Sandor Samuels, General Counsel of Countrywide Funding Corporation (Aug. 6, 1997) ("HUD Letter"). HUD acknowledged in its guidance that a captive reinsurance arrangement will result in the lender "ha[ving] a financial interest in having the primary insurer in the captive reinsurance program selected to provide the mortgage insurance." Yet, HUD specifically allowed lenders to enter into such arrangements as long as the payments to the reinsurer "(1) are for reinsurance services 'actually furnished or for services performed' and (2) are <u>bona fide</u> compensation that does not exceed the value of such services." HUD Letter at 3. Simply stated, HUD recognized the potential incentive to use the primary insurer with which there was a reinsurance arrangement. Critically, HUD placed no limitation on a lender's use of the pmi provider under such circumstances. Indeed, if HUD had wanted to prohibit captive arrangements pursuant to its authority under RESPA, it had the opportunity to do so in 1997, but did not.

Further, as PHH has advised, it was always PHH's policy to provide disclosures to borrowers that there was an affiliated business arrangement between certain pmi providers and PHH's reinsurance entity, Atrium. In addition to advising consumers of the reinsurance arrangement, the disclosure also advised borrowers that they could select their own pmi provider. PHH did not "require" borrowers to use UGI or Genworth, and PHH disclosed the existence of

2

2014-CFPB-0002 Document 43-R Filed 10/31/2014 Page 4 of 16

the affiliated relationship between those two pmi providers, Atrium, the reinsurer, and PHH the lender. If the borrower elected to allow PHH to choose the pmi provider, PHH was free to send some or all of its business to one, or more, pmi providers of its own choosing. PHH is not aware of any borrower being denied his or her choice of a particular pmi provider.

Any assertion that PHH directed borrowers to particular pmi providers solely for the purpose of maximizing the number of loans in Atrium's book of reinsurance business is false and unsupported by the factual record. First and foremost, PHH is a lender and its primary interest is, and always has been, originating high quality mortgage loans for qualified borrowers. As a result, PHH needed to ensure that there were an adequate number of pmi providers that covered the available array of loan products being offered. Thereafter, PHH's interests were in working with pmi providers who had: a history of good customer service; solid financial footing, e.g., counter-party risk; and the ability to communicate electronically in terms of ordering and placing pmi insurance. See, e.g., Rosenthal Tr. at 26-7 (dialer decisions based on "counter-party strength of the MI," "payment history, the default payment, do they pay the claims when we need them to pay the claims," the establishment of electronic "transmissions" capability and a "balance" of product offerings). At no time did PHH inhibit or otherwise curtail its lending practices for the purpose of "driving" borrowers to a pmi provider with a reinsurance arrangement. Rather, the facts demonstrate that PHH dealt primarily with UGI prior to 2001, but expanded to include Genworth starting in 2001, and added other providers to its dialer in 2008 (MGIC) and 2009 (Republic and Radian). The fact that PHH never had a reinsurance relationship with MGIC or Republic, and that Radian was not added to the dialer until after its reinsurance arrangement had gone into run-off, further demonstrates that the existence of a reinsurance arrangement was not a

3

2014-CFPB-0002 Document 43-R Filed 10/31/2014 Page 5 of 16

primary consideration for PHH with respect to the selection of a pmi provider.¹ It is also worth noting that Genworth was reduced to 0.0% in the dialer for all of 2009. During that time, Atrium had a reinsurance arrangement with Genworth, yet it was not assigning any loans to Genworth through the dialer, and for the period from September 2009 to March 2010, the majority of the loans where PHH was responsible for selecting the pmi provider went to pmi companies with which Atrium did not have a reinsurance arrangement.

PHH is concerned with the CFPB's apparent position that RESPA limits a lender's decision to partner with specific pmi providers. RESPA has not, because it cannot, be interpreted to obligate a lender to conduct business with specific pmi providers. To hold otherwise would force a lender such as PHH to deal with pmi providers that provided poor customer service or that refused to properly process claims. Neither RESPA, nor any other statute, has been interpreted to require two independent businesses to enter into a business relationship under such circumstances. *See* Rosenthal Tr. at 89 ("I did not choose to do business with Triad or PMI. I did not choose to add them to the dialer and they were two companies that ended up defaulting and not paying their claims, first in this industry. So from a counter-party perspective, we did a pretty good job of evaluating which ones weren't good counter-parties.").

Finally, PHH again reiterates its position that there cannot be any alleged RESPA violation where, as here, Atrium provided services in the form of actual reinsurance payments. RESPA was enacted to prevent kickbacks and referral fees to parties "who did nothing in return for the portions they received." *Boulware v. Crossland Mortg. Corp.*, 291 F.3d 261, 268 (4th

¹ While Radian was not added to the dialer until August 2009, loans insured by Radian were included in books of loans where Atrium provided reinsurance. The loans that were placed in those books were generally either correspondent loans or loans where the pmi was lender-paid. Unlike borrower-paid pmi, where there is a monthly charge for pmi, under the lender-paid option, the borrower's monthly payment did not include a separate charge for pmi.

Cir. 2002) (citation omitted). Thus, in order to plead a RESPA claim, there must be an allegation that *no* services were provided. That allegation cannot be made here because Atrium paid more than \$156 million in claims pursuant to its reinsurance agreements with UGI and Genworth. Further, for its other two reinsurance agreements with Radian and CMG, Atrium forfeited all of its capital contributions in connection with the commutation of those agreements.

While PHH is not privy to the same information as the CFPB, from public filings made in connection with private lawsuits, the \$156 million in claims paid by Atrium stands in stark contrast to the significantly smaller claim amounts allegedly paid by other lender-affiliated reinsurers.² For example, according to the publicly-filed Complaints in the following cases, the reinsurance entity involved made the following claim payments during the years of 2004 through 2011:

Case	Alleged amount of reinsurance payments	Complaint Paragraph	
Cunninham v. M&T Bank, No. 12- cv-1238 (M.D. Pa.)	M&T RE paid approximately \$5.2 million in claims	Complaint ¶ 12	
Hill v. Flagstar Bank, No. 12-cv- 2770 (E.D. Pa.)	Flagstar RE paid approximately \$438,000 in claims	First Amended Complaint ¶ 11	
<i>Manner v. Fifth Third Bank</i> , No. 12-cv-0442 (W.D. Pa.)	Fifth Third RE paid approximately \$4.9 million in claims	Second Amended Complaint ¶ 12	
Orange v. Wachovia Bank, N.A., No. 12-cv-01683 (C.D. Cal.)	Wachovia RE paid approximately \$9.6 million in claims	Complaint ¶ 12	
<i>Riddle v. Bank of America Corp.</i> , No. 12-1740 (E.D. Pa.)	BoA RE paid approximately \$39 million in claims	First Amended Complaint ¶ 17	
<i>White v. PNC Fin. Servs. Grp.,</i> <i>Inc.</i> , No. 11-cv-7928 (E.D. Pa.)	National City Mortgage Insurance Company, Inc. ("NCMIC") paid approximately \$14 million	Second Amended Complaint ¶ 12	
<i>Ba v. HSBC</i> , No. 13-cv-72 (E.D. Pa.)	HSBC Re paid approximately \$7.9 million in claims	Complaint ¶ 10	

² In addition, as noted in its initial NORA submission, Atrium also paid Genworth \$37,149,869 and paid UGI \$48,592,201 in exchange for those entities' agreement to assume all future risks in connection with loans for which they provided mortgage insurance.

II. Trust Funding and Claim Payments by Atrium

During the meeting and in Mr. Gordon's September 12, 2013 letter, the CFPB requested information regarding, *inter alia*, deposits into and withdrawals from the trust accounts that were established for each of the reinsurance agreements. Contrary to the statements made at the meeting, and the implication in Mr. Gordon's letter, that information has been provided in a number of places in PHH's document production. For example, the cession statements for both Genworth and UGI each have a specific table that provides detailed information on the capital contributions that were made into each of the trust accounts. Attached hereto as Exhibit H are two such excerpt examples from the cession statements that were produced on June 29, 2012, and can be found at: CONFIDENTIAL PHH-CFPB-002061 (the 3Q06 GE cession statement); CONFIDENTIAL PHH-CFPB-002085 (the December 2011 UGI cession statement).³ These charts demonstrate, among other things, the capital contributions that were made to the Atrium trust accounts for the UGI and Genworth reinsurance agreements. Other information such as dividends to Atrium, for example, can be gleaned from these charts as well as from other documents such as the Atrium minutes and accounting documents that were produced. More to the point, however, is that if the CFPB had any question regarding information relating to the trust accounts, or it was unsure where such information was located, it should have contacted us.⁴

With respect to the question in Mr. Gordon's September 12 letter regarding PHH's purported receipt of "a 5% rate of return on its invested capital," we are concerned that the CFPB

 $^{^{3}}$ Further, the information regarding the trust accounts is cumulative so any of the multitude of cession statements that were produced would have contained the same information current as of the date of the particular cession statement.

⁴ See, e.g., Decision and Order dated September 20, 2012, at 2, 4 (Director Cordray noting that the "enforcement team . . . wanted to work with PHH to manage any challenges associated with compliance with the CID" and that "[h]onest and forthcoming communication between the parties is essential to work though disagreements").

is misinterpreting PHH's point with respect to the 5% figure on Mr. Bogansky's chart. During the "investigative interview" of Mr. Rosenthal, Mr. Gordon asked the following question:

Did you do any analysis, asking about Genworth first, did you do any analysis of over the life of the captive from whenever it was, 2000 or so to 2012 how much capital Atrium put in and how much came out in the form of dividends or the commutation payment?

Mr. Rosenthal responded that he had not done any such analysis and speculated that perhaps Milliman or Mr. Bogansky might have done such a calculation. Rosenthal Tr. at 141. While PHH is not aware of any such calculation, given the CFPB's question, Mr. Bogansky was asked to provide as part of his declaration a breakdown of capital contributions and payments, which included dividends and payments upon commutation for each reinsurance arrangement including the dates on which those amounts were paid. That information is set forth on the chart attached to his declaration. Once he had that information, he simply used the "IRR" formula in Microsoft Excel to obtain the numbers at the bottom of each column on the left-hand chart. In essence, the internal rate of return is the interest rate received for an investment consisting of payments and income that occur at regular periods. The rate of return in Mr. Bogansky's analysis was based on quarterly periodic intervals. The rate of return considers the fact that Atrium made investments in early periods, but was not entitled to receive distributions until later periods.

The purpose of this calculation was simply to show that, while Atrium did receive payments in the form of dividends and payments upon commutation, when taken in the context of the amount of capital contributions -- in excess of \$52 million -- and the amount of time such funds were encumbered by the funding requirements for the trust accounts, the overall rate of return for the capital invested by Atrium in the UGI and Genworth trusts was on the order of

CONFIDENTIAL

7

5%.⁵ In other words, had PHH invested the \$52 million in other investment vehicles or other opportunities, it would more than likely have exceeded the 5% return it ultimately received on the capital it invested in Atrium. Thus, from Atrium's perspective, and ultimately from PHH's perspective, the reinsurance arrangements were not the "lucrative money-making" arrangements as alleged by the *Munoz* plaintiffs and others.

Focusing on the 5% misses the mark. The fact of the matter is that PHH entered into the agreements with the expectation that if it could originate higher quality loans, then it could benefit financially from a lower-than-industry pmi claim rate and, thus, a correspondingly lower claim rate on its reinsurance obligations. For several years, that was the case, but for loans with UGI-provided pmi originated in 2003 and through 2009, the expectation was that losses suffered by UGI would penetrate the reinsurance layer thus requiring Atrium to pay claims.⁶ See Exhibit I, hereto (Projected Paid and Incurred Loss Emergence for UGI). Similarly, the expectation was that Atrium would pay claims on loans where Genworth provided the insurance commencing in book year 2004. See Exhibit J, hereto (Projected Ultimate Losses for Genworth). Further, as we explained during the meeting, prior to commuting the agreement with UGI, Atrium had already paid **more** in reinsurance claims than it would have ever collected in premiums for book years 2005, 2006 and 2007. See Exhibit K, hereto. For Genworth, prior to commutation, Atrium was projected to pay **more** in reinsurance claims that it would have ever collected in premiums for book years 2005 through 2008. See Exhibit L, hereto (Genworth Loss Ratios by Book Year)

⁵ By contrast, Atrium lost its entire capital investment in connection with the commutation of the Radian and CMG reinsurance arrangements.

⁶ PHH is providing herewith a supplemental production of Milliman reports which includes the last report received from Milliman dated March 31, 2013.

To reiterate the points we made during our meeting, Atrium provided catastrophic coverage in the form of reinsurance on a vulnerable layer of losses, a layer that could have been penetrated even without the meltdown of the mortgage market that occurred in 2007-2008. Further, when the meltdown occurred, Atrium stood by its agreements and fully funded its trusts and paid every claim presented. The payment of more than \$156 million in reinsurance claims unquestionably demonstrates that "services" were provided, and such services proved invaluable to the pmi providers with which Atrium dealt.

III. Alleged "Trust Caps"

During our meeting, a specific question was raised regarding § 2.02 of the Genworth agreement and whether that is a "trust cap." It is not. First, this particular provision was never invoked by Atrium to avoid any of its reinsurance obligations, so as a matter of fact Atrium never exercised any such "cap" on its obligations. Second, as a matter of contract as well, § 2.02 does not override § 9.05, which categorically provides that "[n]otwithstanding any termination as provided for in this Agreement . . . the Reinsurer shall continue to be liable, . . . with respect to all Reinsured loans" Thus, by its plain language, the liability obligation of § 9.05 overrides any purported "cap" contained in § 2.02. Third, whether or not § 2.02 by its terms even imposes any "cap" on the obligations of Atrium requires an actuarial analysis as to each quarter to ensure that the Trust Account contains "adequate funding" with respect to Genworth's liabilities. This is significant because it was Genworth, not Atrium, which was responsible for ensuring that the trust account was "adequately funded" and, in the event Genworth determined that the trust account "contains less than the Captial Requirement Amount," Genworth was required to send Atrium a notice "specifying the amount of the inadequacy and the Reinsurer shall deposit such amount in the Trust Account within thirty (30) days of receipt of such notice." Thus, it was

9

incumbent on Genworth to ensure that the trust account was adequately capitalized based on its outstanding liabilities and Atrium's obligations vis-à-vis those liabilities. If Genworth acted appropriately -- and Atrium/PHH has no evidence that it did not-- it would have insured that Atrium's trust account contained sufficient reserves for Atrium to meet its obligations. Given that there was no instance of Atrium ever refusing to deposit funds into the trust account when alerted to a deficiency by Genworth, and Atrium, having fully funded the trust account pursuant to § 12.06, the language of § 2.02 is not, nor was it ever, a "cap" on Atrium's ultimate exposure.

IV. The 1995 UGI Agreement

PHH was able to locate a reinsurance agreement between UGI and Atrium dated November 9, 1995. PHH is producing that agreement, along with several other documents it could locate, including a termination agreement effective January 1, 1997.

V. Dialer and "Preferred Provider"

During the meeting, the CFPB asked several questions regarding the dialer. As we explained, the dialer is the mechanism by which pmi is assigned if the borrower elects to have PHH select the pmi provider for his or her loan. Once again, it was PHH's policy to provide disclosures to borrowers advising them of the relationship between several pmi providers and Atrium, which is a subsidiary of PHH. Based on what we could ascertain, the dialer came into existence in 2001 at the point when PHH entered into a business relationship with Genworth. Prior to that time, when it was responsible for selecting a pmi provider, PHH relied upon UGI, an entity with which it had a long-standing and solid working relationship (as well as an electronic interface), to provide the pmi for the loan if UGI offered a product that suited the borrower's needs. If UGI did not have a product, PHH would always endeavor to locate a pmi provider

10

which did offer the product because originating the loan was always the primary consideration in selecting a pmi provider.

Attached as Exhibit M is a chart that contains the best historical information available regarding the settings on the dialer. As stated on the chart, prior to the addition of MGIC in 2008, the dialer settings fluctuated in allocating business between Genworth and UGI. Thereafter, as additional relationships were developed between PHH and other pmi providers such as Republic and Essent, the distribution of business among these various providers changed frequently. We trust that this is responsive to the CFPB's request for information regarding the dialer.⁷

In Mr. Gordon's letter, the CFPB requests information regarding the term "preferred provider." Specifically, the date the term was "first used" and the identity "of all of the MI companies that PHH has placed in this category, and during what period of time." Responding to this request will take significantly more time than allowed by the CFPB. PHH's initial investigation has revealed that the term "preferred provider" was used primarily in connection with the selection of loans originated through the correspondent loan channel; however, individuals at the Company have used the term in other contexts, to include, for example, referring to any pmi provider in the dialer. *See, e.g.,* Rosenthal Tr. at 26 ("I'm not real familiar with the term preferred provider, . . ."). In June 2009, PHH "retired" its "Preferred MI Provider Policy" and replaced it with "a simplified version to be called the 'PHH Mortgage Insurance

⁷ As explained in Section I, PHH's decisions regarding the allocation of business to particular pmi providers in those instances where the borrower chose not to exercise his or her option to select a pmi provider, are irrelevant to any RESPA analysis. To hold otherwise would be forcing PHH to conduct business with companies with which it believes the relationship would not be beneficial. In addition, as Exhibit M demonstrates, over the years PHH developed relationships with a number of pmi providers with which Atrium did not have a reinsurance arrangement, and even one entity that Atrium did have a relationship, Radian, was not added to the dialer until after the reinsurance arrangement was in run-off.

Provider Policy." *See* Document Bates Labeled PHH-Munoz 12261. Thus, today the term "approved pmi provider" is now used to designate those pmi providers from whom a correspondent can order a pmi policy for a loan to be sold to PHH. A copy of the current Approved Mortgage Insurance Provider Policy is attached as Exhibit N.

As stated above, we believe the term "preferred provider" was used predominately to refer to the selection of a pmi provider by a correspondent lender. While it varied somewhat over time, correspondent loans typically made up less than 20% of the Company's origination portfolio. *See* Rosenthal Tr. at 24 ("Typically over the whole period of time approximately 75 to 80 percent of PHH's business is retail."). PHH would, at various times, offer pricing incentives for correspondent lenders to use a "preferred provider," meaning a pmi provider with which PHH had an established relationship and the provider had an electronic data interface ("EDI") setup with PHH that allowed for the electronic ordering of pmi. A copy of a Preferred MI Provider Policy and Pricing Update is attached as Exhibit O.⁸ This particular policy included pmi providers with which Atrium did not have a captive reinsurance arrangement, *e.g.*, MGIC and Republic. At other times, however, the "preferred provider" list provided to correspondents included only pmi companies with which Atrium had a reinsurance arrangement. Accordingly, it would take a significant amount of time to "reconstruct" the historical information regarding the "preferred provider" designation.

More to the point, however, whether a particular pmi provider was designated as a "preferred provider" is not relevant to any purported RESPA claim. As explained previously, and as detailed in the current policy, Exhibit N, hereto, PHH affords correspondent lenders the choice of "allowing PHH to order the Mortgage Insurance (MI) commitment for [the

⁸ This document was produced to the CFPB at PHH Munoz 12257-59.

2014-CFPB-0002 Document 43-R Filed 10/31/2014 Page 14 of 16

correspondent's] loans or [the correspondent] can order the MI commitment [itself] on loans with a borrower-paid MI option from a PHH-approved MI provider." The correspondent lender is responsible for dealing with the borrower and the correspondent lender is under no obligation to use any particular pmi provider because it is under no obligation to sell its loans to PHH. *See* Rosenthal Tr. at 22 (for correspondent loans, PHH does not "communicate directly with the borrower, nor is PHH on any of the closing documents"); Danahy Tr. at 85-6 (correspondent lender lenders have the opportunity to choose a different pmi company if they want to). Further, the inclusion of various pmi providers on the list of "preferred providers" demonstrates that the driving factors were the quality of the existing relationship and ease of ordering pmi, and not the existence of a reinsurance arrangement with Atrium.

VI. Persons with Knowledge and the CFPB's Statute of Limitations

Finally, in the September 12 letter, the CFPB seeks information regarding the identity of "the person or persons at PHH . . . chiefly responsible for negotiating the original captive arrangements entered into with United Guaranty in 1995, GEMICO/Genworth in 2000, and Radian in 2004."

As an initial matter, PHH notes again that, for the most part, these reinsurance arrangements were presented to the Company by the pmi providers. PHH believes that much of the contractual arrangement was standard in the industry with one very significant exception. As previously noted, PHH understands that the Vermont regulator required the insertion of so-called "trust caps" into the reinsurance agreements entered into by Vermont-domiciled entities. PHH has explained how it was not required to insert such language into its agreements because Atrium was domiciled in New York.

CONFIDENTIAL

13

With respect to the UGI Reinsurance Agreement dated November 9, 1995, PHH has very little information regarding the identity of the persons "chiefly responsible" for the "negotiation" of that agreement. As you can see, it was executed by Messrs. Muoio and Priest, neither of whom are still employed with PHH. As for the operative UGI agreement that was entered into as of January 1, 1997, the Genworth Agreement, entered into in January 2001, and the Radian Agreement that was entered into in July 2004, the following individuals were involved in establishing those agreements: Terry Edwards, Mark Danahy, Bob Groody and Joe Suter. Once again, PHH takes issue with the implication of "negotiations" regarding these agreements and also notes that Messrs. Edwards, Danahy, Groody and Suter are no longer with the Company; accordingly, PHH cannot advise the CFPB regarding the extent of those four individuals' involvement in the establishment of these three agreements.⁹

The CFPB's question regarding the negotiation of these agreements in the 1990s and early 2000s raises an issue that was not discussed during the September 10 meeting; that is, the fact that any proposed action under RESPA involving loans closed prior to January 25, 2009, would be time-barred. Given the fact that three of the four reinsurance agreements were placed in run-off commencing in January 2009, there is only one year of the UGI reinsurance agreement that remains within the three-year statute of limitations for any potential RESPA claim. As explained in PHH's initial submission, the Supreme Court's decision in *Ledbetter v. Goodyear Tire & Rubber Co.*, 550 U.S. 618 (2007), eviscerates any argument that the continued pmi payments constitute a "continuing violation." Further, every court that has considered such an

⁹ As the CFPB knows from the documents produced by Mr. Rosenthal included in PHH's production, in 2006 PHH solicited proposals for new reinsurance arrangements. While no agreements were entered into as a result of that solicitation, what is clear from the materials provided by the pmi providers is that these arrangements were structured by the pmi providers and not PHH.

argument has rejected it, including two cases specifically in the context of pmi reinsurance claims. *See, e.g., Menichino v. Citibank, N.A.*, No. 12-0058, 2013 U.S. Dist. LEXIS 101102 (W.D. Pa. July 19, 2013); *Mullinax v. Radian Guar.*, 199 F. Supp. 2d 311 (M.D.N.C. 2002).

We trust that this submission is responsive to both the questions raised during the meeting on September 10, 2013, as well as those contained in Mr. Gordon's letter of September 12, 2013. Should additional questions arise, the Company requests the opportunity to provide additional information. PHH continues to believe that its reinsurance arrangements were fully compliant with all applicable laws and that Atrium provided real and genuine services to its counter-parties in the form of \$156 million in paid reinsurance claims in connection with the UGI and Genworth agreements. PHH also believes that there have been a number of misperceptions regarding reinsurance arrangements, many of which are based on misunderstandings, or even misreading, of relevant documents. PHH remains willing to continue to work with the CFPB to ensure that the agency gains a full and balanced understanding of these arrangements from the perspective of Atrium, which took seriously its contractual obligations, fully funded its trusts, and stood by its commitment to pay every reinsurance claim when presented for payment.

Respectfully submitted,

Mitchel H. Kider

EXHIBIT S



STATE OF NEW YORK INSURANCE DEPARTMENT 25 BEAVER STREET NEW YORK, NEW YORK 10004

David A. Paterson Governor James J. Wrynn Superintendent

January 25, 2010

Mr. Vincent L. Laurenzano Stroock & Stroock & Lavan LLP 180 Maiden Lane New York, NY 10038-4982

Re: Reinsurance Assumption and Novation Agreement between Atrium Insurance Corporation ("Atrium" or the "Company") and Atrium Reinsurance Corporation ("Atrium Re")

Dear Mr. Laurenzano:

This is in reference to your November 24, 2009 submissions through Ms. Carolyn Cox's email of December 23, 2009.

On behalf of Atrium, you notified the Superintendent of the New York State Insurance Department (the "Department"), pursuant to Sections 1308(e) and 1505(d) of the New York Insurance Law ("NYIL"), of the intention of Atrium, a reinsurer organized under the laws of New York, to enter into:

- (i) A Reinsurance Assumption and Novation Agreement (the "Genworth Reinsurance Assumption Agreement") with Genworth Mortgage Insurance Corporation, a mortgage guaranty insurance company organized under the laws of the State of North Carolina ("Genworth"), and Atrium Re, a Vermont captive insurance company and affiliate of Atrium; and
- (ii) A Reinsurance Assumption and Novation Agreement (the "United Reinsurance Assumption Agreement" and together with the Genworth Reinsurance Assumption Agreement, the "Reinsurance Assumption Agreements") with United Guaranty Residential Insurance Company, a mortgage guaranty insurance company organized under the laws of the State of North Carolina ("United" and together with Genworth, the "Original Cedents") and Atrium Re.

You indicated that under the terms of the Reinsurance Assumption Agreements, Atrium would transfer to and Atrium Re would assume all of Atrium's liabilities and obligations under (i) that certain Reinsurance Agreement, dated as of October 9, 2000, by and between Atrium and Genworth, and subsequent amendments thereto (the "Genworth Reinsurance Agreement") and (ii) that certain Reinsurance Agreement, dated as of January 1, 1997, by and between Atrium and

CONFIDENTIAL PHH BOGANSKY CFPB 019918 CFPB-PHH-00113025 United, and subsequent amendments thereto (the "United Reinsurance Agreement" and together with the Genworth Reinsurance Agreement, the "Reinsurance Agreements"), in order to effect novations of the Reinsurance Agreements, substituting Atrium Re for Atrium. Such liabilities and obligations under the Reinsurance Agreements include the assumption of obligations in connection with policies of mortgage guaranty insurance issued by the Original Cedents on loans made, purchased or serviced by PHH Mortgage Corporation ("PHH") or its affiliates. PHH is the common parent of Atrium and Atrium Re.

You also indicated that as part of the Reinsurance Assumption Agreements, the Original Cedents would consent to the transfer and release Atrium of all liabilities and obligations under the Reinsurance Agreements. Atrium would also transfer to Atrium Re all of its rights and obligations under (i) that certain Trust Agreement, by and among Genworth, Atrium and The Bank of New York, dated as of October 9, 2000 (the "Genworth Trust Agreement"), and (ii) that certain Trust Agreement, by and among United, Atrium and Wachovia Bank, N.A., dated as of January 15, 1998, as amended (the "United Trust Agreement" and together with the Genworth Trust Agreement, the "Trust Agreements"), which provide collateral to secure Atrium's obligations under the Reinsurance Agreements. Atrium and Atrium Re would also covenant to assign the Trust Agreements to Atrium Re under the Reinsurance Assumption Agreements.

As of September 30, 2009 Atrium's loss and loss adjustment expense reserve amounted to \$112,517,661, contingency reserves \$137,705,247, premiums receivable \$7,443,385 and balance in the trusts of \$277,538,611. In consideration of Atrium Re assuming all of Atrium's liabilities and obligations under the Reinsurance Agreements, Atrium would transfer to Atrium Re assets held in trust for the benefit of Genworth and United and premiums receivable as of the date of transfer.

Upon a review of the Genworth and United Reinsurance Assumption Agreements, the Reinsurance Agreements, the Trust Agreements, the additional submissions on January 20 and 21, 2010, your representations and in reliance on the truth of those representations, the Department hereby non-disapproves the Reinsurance Assumption Agreements pursuant to Sections 1308(e) and 1505(d) of the NYIL provided that the Original Cedents would consent to the transfer and release Atrium of all liabilities and obligations under the Reinsurance Agreements.

Implementation of the Reinsurance Assumption Agreements will be subject to review upon an examination of Atrium. Please furnish an executed copy of each of the Reinsurance Assumption Agreements for our file.

Very-truly yours,

Jack Buchmiller

Jack Buchmiller Supervising Risk Management Specialist Capital Markets Bureau

cc:

Kermitt Brooks Michael Moriarty Larry Levine Robert Easton

http://www.ins.state.ny.us

CONFIDENTIAL PHH BOGANSKY CFPB 019919 CFPB-PHH-00113026

EXHIBIT T

2014-CFPB-0002 Document 43-T Filed 10/31/2014 Page 2 of 8

Individual F	Final Opinion Listing (Int #2):		<indicates 11-27-13<="" added="" listing="" th="" to=""><th></th><th></th><th><indicates 2013<="" added="" dec="" listing="" th="" to=""><th></th><th></th><th></th><th></th><th></th></indicates></th></indicates>			<indicates 2013<="" added="" dec="" listing="" th="" to=""><th></th><th></th><th></th><th></th><th></th></indicates>					
							Subject Matter			Negative	Attorney-Client
Client Code		Date	Name #1	Name #2		Name #3	 Book Year / Description	Net Premium	ayer % Firs	t Loss % Opinion?	Privileged?
106-BAN	Chase Insurance Agency- CCIC		06 JP Morgan Chase & Co. (Chase)			Genworth Mortgage Insurance Corporation (Genworth)	2005	35.00%		3.00% No	No
106-BAN	Chase Insurance Agency- CCIC		06 JP Morgan Chase & Co. (Chase)			Mortgage Guaranty Insurance Corporation (MGIC)	2005	42.50%		0.00% No	No
106-BAN	Chase Insurance Agency- CCIC		06 JP Morgan Chase & Co. (Chase)			PMI Mortgage Insurance Co. (PMI)	2005	35.00%		3.00% No	No
106-BAN	Chase Insurance Agency- CCIC		06 JP Morgan Chase & Co. (Chase)			Radian Guaranty Inc. (Radian)	2005	35.00%		3.00% No	No
106-BAN	Chase Insurance Agency- CCIC		06 JP Morgan Chase & Co. (Chase)			Repub ic Mortgage Insurance Company (RMIC)	2005	35.00%		3.00% No	No
106-BAN	Chase Insurance Agency- CCIC		06 JP Morgan Chase & Co. (Chase)			Triad Guaranty Insurance Corporation (Triad)	2005	35.00%		3.00% No	No
106-BAN	Chase Insurance Agency- CCIC		06 JP Morgan Chase & Co. (Chase)			United Guaranty Residential Insurance Company (UGRIC)	2005	35.00%		3.00% No	No
106-CEN	PHH Mortgage Corp		9 PPH Mortgage Corporation (PPH)			Genworth Mortgage Insurance Corporation (Genworth)	2008A	40.00%		4.00% No	No
106-CEN	PHH Mortgage Corp		9 PPH Mortgage Corporation (PPH)			Genworth Mortgage Insurance Corporation (Genworth)	2008B	25.00%		4.50% No	No
106-CEN	PHH Mortgage Corp		9 PPH Mortgage Corporation (PPH)			United Guaranty Residential Insurance Company (UGRIC)	2008	40.00%		4.00% No	No
106-CEN	PHH Mortgage Corp		9 PPH Mortgage Corporation (PPH)			Genworth Mortgage Insurance Corporation (Genworth)	2006	40.00%		4.00% No	No
106-CEN	PHH Mortgage Corp		09 PPH Mortgage Corporation (PPH)			United Guaranty Residential Insurance Company (UGRIC)	2006	40.00%		4.00% No	No
106-CEN	PHH Mortgage Corp		09 PPH Mortgage Corporation (PPH)			Genworth Mortgage Insurance Corporation (Genworth)	2007	40.00%		4.00% No	No
106-CEN	PHH Mortgage Corp		09 PPH Mortgage Corporation (PPH)			United Guaranty Residential Insurance Company (UGRIC)	 2007	40.00%		4.00% No	No
106-CEN	PHH Mortgage Corp		07 PHH Mortgage Corporation (PHH)			Genworth Mortgage Insurance Corporation (Genworth)	2005	40.00%		4.00% No	No
106-CEN	PHH Mortgage Corp		07 PHH Mortgage Corporation (PHH)			United Guaranty Residential Insurance Company (UGRIC)	2005	40.00%		4.00% No	No
106-CEN	PHH Mortgage Corp		07 PHH Mortgage Corporation (PHH)			Radian Guaranty Inc (Radian)	2005	40.00%		4.00% No	No
106-CEN	PHH Mortgage Corp		05 PHH Mortgage Corporation (PHH)			Genworth Mortgage Insurance Corporation (Genworth)	2004	40.00%		4.00% No	No
106-CEN	PHH Mortgage Corp		05 PHH Mortgage Corporation (PHH)			United Guaranty Residential Insurance Company (UGRIC)	2004	40.00%		4.00% No	No
106-CEN	PHH Mortgage Corp		05 PHH Mortgage Corporation (PHH)			Radian Guaranty Inc (Radian)	2004	40.00%		4.00% No	No
106-CTI	Citibank, N.A.		09 CitiMortgage, Inc. (C t)			Genworth Mortgage Insurance Corporation (Genworth)	2008	40.00%		4.00% No	No
106-CTI	Citibank, N.A.		09 CitiMortgage, Inc. (C t)			Mortgage Guaranty Insurance Corporation (MGIC)	2008	25.00%		5.00% No	No
106-CTI	Citibank, N.A.		09 CitiMortgage, Inc. (C t)			PMI Mortgage Insurance Co. (PMI)	2008	35.00%		3.00% No	No
106-CTI	Citibank, N.A.		09 CitiMortgage, Inc. (C t)			Radian Guaranty Inc. (Radian)	2008	40.00%		4.00% No	No
106-CTI	Citibank, N.A.		09 CitiMortgage, Inc. (C t)			Repub ic Mortgage Insurance Company (RMIC)	2008	40.00%		4.00% No	No
106-CTI	Citibank, N.A.		09 CitiMortgage, Inc. (C t)			Triad Guaranty Insurance Corporation (Triad)	2008	40.00%		4.00% No	No
106-CTI	Citibank, N.A.		09 CitiMortgage, Inc. (C t)			United Guaranty Residential Insurance Company (UGRIC)	2008	40.00%		4.00% No	No
106-CTI	Citibank, N.A.		09 CitiMortgage, Inc. (C t)			Genworth Mortgage Insurance Corporation (Genworth)	2008	25.00%		5.00% No	No
106-CTI	Citibank, N.A.		09 CitiMortgage, Inc. (C t)			PMI Mortgage Insurance Co. (PMI)	2008	25.00%		5.00% No	No
106-CTI	Citibank, N.A.		09 CitiMortgage, Inc. (C t)			Repub ic Mortgage Insurance Company (RMIC)	2008	25.00%		5.00% No	No
106-CTI	Citibank, N.A.		09 CitiMortgage, Inc. (C t)			United Guaranty Residential Insurance Company (UGRIC)	 2008	25.00%		5.00% No	No
106-CTI	Citibank, N.A.		06 CitiMortgage, Inc. (C t)			Genworth Mortgage Insurance Corporation (Genworth)	2004	25.00%	5.00%	5.00% No	Yes
106-CTI	Citibank, N.A.		06 CitiMortgage, Inc. (C t)			PMI Mortgage Insurance Co. (PMI)	2004	25.00%	5.00%	5.00% No	Yes
106-CTI	Citibank, N.A.		06 CitiMortgage, Inc. (C t)			Repub ic Mortgage Insurance Company (RMIC)	2004	25.00%	5.00%	5.00% No	Yes
106-CTI	Citibank, N.A.	9/5/200	06 CitiMortgage, Inc. (C t)	Citibank M	Mortgage Reinsurance, Inc. (Citi Re)	United Guaranty Residential Insurance Company (UGRIC)	2004	25.00%	5.00%	5.00% No	Yes

2014-CFPB-0002 Document 43-T Filed 10/31/2014 Page 3 of 8

vidual Final Opinion Listing (Int #2):	<indicates 11-27-13<="" added="" listing="" th="" to=""><th></th><th><indicates 2013<="" added="" dec="" listing="" th="" to=""><th>Subject Matter</th><th>Nezeti</th><th>ive Attornev-Cl</th></indicates></th></indicates>		<indicates 2013<="" added="" dec="" listing="" th="" to=""><th>Subject Matter</th><th>Nezeti</th><th>ive Attornev-Cl</th></indicates>	Subject Matter	Nezeti	ive Attornev-Cl
nt Code Client Name	Date Name #1	Name #2	Name #3	Book Year / Description	Negativ Net Premium Laver % First Loss % Opinion	
CWM Countrywide Home Loans	12/17/2008 Countrywide Financial Copr. (Countrywide)	Balboa Reinsurance Company (Balboa)	Republic Mortgage Insurance Company (RMIC)	2007	37.00% 10.00% 4.00% No	No
CWM Countrywide Home Loans	11/6/2008 Countrywide Financial Copr. (Countrywide)	Balboa Reinsurance Company (Balboa)	Genworth Mortgage Insurance Corporation (Genworth)	2007	40.00% 10.00% 4.00% No	No
CWM Countrywide Home Loans	11/6/2008 Countrywide Financial Copr. (Countrywide)	Balboa Reinsurance Company (Balboa)	Mortgage Guaranty Insurance Corporation (MGIC)	2007	40.00% 10.00% 4.00% No	No
CWM Countrywide Home Loans	11/6/2008 Countrywide Financial Copr. (Countrywide)	Balboa Reinsurance Company (Balboa)	Radian Guaranty Inc. (Radian)	2007	40.00% 10.00% 4.00% No	No
CWM Countrywide Home Loans	11/6/2008 Countrywide Financial Copr. (Countrywide)	Balboa Reinsurance Company (Balboa)	Triad Guaranty Insurance Corporation (Triad)	2007	40.00% 10.00% 4.00% No	No
CWM Countrywide Home Loans	11/6/2008 Countrywide Financial Copr. (Countrywide)	Balboa Reinsurance Company (Balboa)	United Guaranty Residential Insurance Company (UGRIC)	2007	37.00% 10.00% 4.00% No	No
CWM Countrywide Home Loans	9/23/2008 Countrywide Financial Copr. (Countrywide)	Balboa Reinsurance Company (Balboa)	PMI Mortgage Insurance Co. (PMI)	2007	37.00% 10.00% 4.00% No	No
CWM Countrywide Home Loans	9/11/2007 Countrywide Financial Copr. (Countrywide)	Balboa Reinsurance Company (Balboa)	Genworth Mortgage Insurance Corporation (Genworth)	2006	40.00% 10.00% 4.00% No	No
CWM Countrywide Home Loans	9/11/2007 Countrywide Financial Copr. (Countrywide)	Balboa Reinsurance Company (Balboa)	Mortgage Guaranty Insurance Corporation (MGIC)	2006	40.00% 10.00% 4.00% No	No
CWM Countrywide Home Loans	9/11/2007 Countrywide Financial Copr. (Countrywide)	Balboa Reinsurance Company (Balboa)	PMI Mortgage Insurance Co. (PMI)	2006	37.00% 10.00% 4.00% No	No
CWM Countrywide Home Loans	9/11/2007 Countrywide Financial Copr. (Countrywide)	Balboa Reinsurance Company (Balboa)	Radian Guaranty Inc. (Radian)	2006	40.00% 10.00% 4.00% No	No
CWM Countrywide Home Loans	9/11/2007 Countrywide Financial Copr. (Countrywide)	Balboa Reinsurance Company (Balboa)	Repub ic Mortgage Insurance Company (RMIC)	2006	37.00% 10.00% 4.00% No	No
CWM Countrywide Home Loans	9/11/2007 Countrywide Financial Copr. (Countrywide)	Balboa Reinsurance Company (Balboa)	Triad Guaranty Insurance Corporation (Triad)	2006	40.00% 10.00% 4.00% No	No
CWM Countrywide Home Loans	9/11/2007 Countrywide Financial Copr. (Countrywide)	Balboa Reinsurance Company (Balboa)	United Guaranty Residential Insurance Company (UGRIC)	2006	37.00% 10.00% 4.00% No	No
CWM Countrywide Home Loans	1/12/2007 Countrywide Financial Copr. (Countrywide)	Balboa Reinsurance Company (Balboa)	PMI Mortgage Insurance Co. (PMI)	2005	37.00% 10.00% 4.00% No	No
CWM Countrywide Home Loans	1/12/2007 Countrywide Financial Copr. (Countrywide)	Balboa Reinsurance Company (Balboa)	Radian Guaranty Inc. (Radian)	2005	40.00% 10.00% 4.00% No	No
CWM Countrywide Home Loans	1/12/2007 Countrywide Financial Copr. (Countrywide)	Balboa Reinsurance Company (Balboa)	Repub ic Mortgage Insurance Company (RMIC)	2005	37.00% 10.00% 4.00% No	No
CWM Countrywide Home Loans	1/12/2007 Countrywide Financial Copr. (Countrywide)	Balboa Reinsurance Company (Balboa)	Triad Guaranty Insurance Corporation (Triad)	2005	40.00% 10.00% 4.00% No	No
CWM Countrywide Home Loans	1/12/2007 Countrywide Financial Copr. (Countrywide)	Balboa Reinsurance Company (Balboa)	United Guaranty Residential Insurance Company (UGRIC)	2005	37.00% 10.00% 4.00% No	No
CWM Countrywide Home Loans	4/14/2005 Countrywide Financial Copr. (Countrywide)	Balboa Reinsurance Company (Balboa)	Republic Mortgage Insurance Company (RMIC)	2003	37.00% 10.00% 4.00% No	No
CWM Countrywide Home Loans	4/14/2005 Countrywide Financial Copr. (Countrywide)	Balboa Reinsurance Company (Balboa)	Genworth Mortgage Insurance Corporation (Genworth)	2003	37.00% 10.00% 4.00% No	No
CWM Countrywide Home Loans	4/14/2005 Countrywide Financial Copr. (Countrywide)	Balboa Reinsurance Company (Balboa)	Mortgage Guaranty Insurance Corporation (MGIC)	2003	25.00% 5.00% 5.00% No	No
CWM Countrywide Home Loans	4/14/2005 Countrywide Financial Copr. (Countrywide)	Balboa Reinsurance Company (Balboa)	Radian Guaranty Inc. (Radian)	2003	40.00% 10.00% 4.00% No	No
CWM Countrywide Home Loans	4/14/2005 Countrywide Financial Copr. (Countrywide)	Balboa Reinsurance Company (Balboa)	Triad Guaranty Insurance Corporation (Triad)	2003	40.00% 10.00% 4.00% No	No
CWM Countrywide Home Loans	4/14/2005 Countrywide Financial Copr. (Countrywide)	Balboa Reinsurance Company (Balboa)	United Guaranty Residential Insurance Company (UGRIC)	2003	37.00% 10.00% 4.00% No	No
CWM Countrywide Home Loans	4/14/2005 Countrywide Financial Copr. (Countrywide)	Balboa Reinsurance Company (Balboa)	PMI Mortgage Insurance Co. (PMI)	2003	37.00% 10.00% 4.00% No	No
CWM Countrywide Home Loans	4/3/2006 Countrywide Financial Copr. (Countrywide)	Balboa Reinsurance Company (Balboa)	Repub ic Mortgage Insurance Company (RMIC)	2004	37.00% 10.00% 4.00% No	No
CWM Countrywide Home Loans	4/3/2006 Countrywide Financial Copr. (Countrywide)	Balboa Reinsurance Company (Balboa)	Genworth Mortgage Insurance Corporation (Genworth)	2004	40.00% 10.00% 4.00% No	No
CWM Countrywide Home Loans	4/3/2006 Countrywide Financial Copr. (Countrywide)	Balboa Reinsurance Company (Balboa)	Mortgage Guaranty Insurance Corporation (MGIC)	2004	37.00% 10.00% 4.00% No	No
CWM Countrywide Home Loans	4/3/2006 Countrywide Financial Copr. (Countrywide)	Balboa Reinsurance Company (Balboa)	Radian Guaranty Inc. (Radian)	2004	40.00% 10.00% 4.00% No	No
CWM Countrywide Home Loans	4/3/2006 Countrywide Financial Copr. (Countrywide)	Balboa Reinsurance Company (Balboa)	Triad Guaranty Insurance Corporation (Triad)	2004	40.00% 10.00% 4.00% No	No
CWM Countrywide Home Loans	2/2/2006 Countrywide Financial Copr. (Countrywide)	Balboa Reinsurance Company (Balboa)	United Guaranty Residential Insurance Company (UGRIC)	2004	37.00% 10.00% 4.00% No	No
CWM Countrywide Home Loans	4/3/2006 Countrywide Financial Copr. (Countrywide)	Balboa Reinsurance Company (Balboa)	PMI Mortgage Insurance Co. (PMI)	2004	37.00% 10.00% 4.00% No	No
CWM Countrywide Home Loans	4/19/2002 Second Charter Reinsurance Company (Second C		(UGC) Countrywide Credit Industries, Inc. (Countrywide)	2001	37.00% 10.00% 4.00% No	No
CWM Countrywide Home Loans	7/30/2001 Second Charter Reinsurance Company (Second C		Countrywide Credit Industries, Inc. (Countrywide)		37.00% 10.00% 4.00% No	No
CWM Countrywide Home Loans	7/18/2001 Second Charter Reinsurance Company (Second C 7/18/2001 Second Charter Reinsurance Corporation (Second		Countrywide Mortgage Corporation (Countrywide)		37.00% 10.00% 4.00% No	No

2014-CFPB-0002 Document 43-T Filed 10/31/2014 Page 4 of 8

Individual F	inal Opinion Listing (Int #2):	<indicates 11-27-13<="" added="" listing="" th="" to=""><th></th><th><indicates 2013<="" added="" dec="" listing="" th="" to=""><th></th><th></th><th></th><th></th></indicates></th></indicates>		<indicates 2013<="" added="" dec="" listing="" th="" to=""><th></th><th></th><th></th><th></th></indicates>				
					Subject Matter		Negative	e Attorney-Client
	Client Name	Date Name #1	Name #2	Name #3	Book Year / Description	Net Premium Layer % F		? Privileged?
106-FFS	Associated Financial Group	9/1/2000 FF Mortgage Reinsurance, Inc. (FF Mortgage)	General Electric Mortgage Insurance Corporation (GEI			25.00% 5.00%	5.00% No	No
106-FFS	Associated Financial Group	9/1/2000 FF Mortgage Reinsurance, Inc. (FF Mortgage)	Mortgage Guaranty Insurance Corporation (MGIC)	First Federal Savings Bank (FFSB)		25.00% 5.00%	5.00% No	No
106-FHM	First Horizon	11/14/2006 FT Reinsurance Company	Genworth Mortgage Insurance Corporation (Genworth)		2006	35.00% 8.00%	4.00% No	No
106-FHM	First Horizon	4/26/2005 FT Reinsurance Company	United Guaranty Residential Insurance Company (UG	C)	2004	35.00% 8.00%	4.00% No	No
106-FHM	First Horizon	4/26/2005 FT Reinsurance Company	Radian Guaranty Inc, (Radian)		2004	35.00% 8.00%	4.00% No	No
106-FHM	First Horizon	2/14/2005 FT Reinsurance Company	Repub ic Mortgage Insurance Company (RMIC)		2004	35.00% 8.00%	4.00% No	No
106-GEM	Genworth Financial	7/31/2007 Genworth Mortgage Insurance Corporation	NA	NA	Ceding Commission for Captives	NA NA	NA NA	No
106-GEM	Genworth Financial	7/6/2004 Genworth Financial, Inc. (Genworth)	CAP RE of Vermont, Inc.		2004	35.70% 10.00%	4.20% No	No
106-GEM	Genworth Financial	11/20/2003 General Electric Mortgage Insurance Corporation (GEMICO)	October 1 Oberten Dellementen October		0000	30.00% 45.00%	25.00% No	No
106-GEM 106-GEM	Genworth Financial Genworth Financial	8/26/2002 General Electric Mortgage Insurance Corporation (GEMICO)	Second Charter Reinsurance Company		2003 2002	37.00% 10.00% 25.00% 5.00%	4.00% No 5.00% No	No No
106-GEM	Genworth Financial Genworth Financial	7/30/2002 General Electric Mortgage Insurance Corporation (GEMICO) 5/7/2002 General Electric Mortgage Insurance Corporation (GEMICO)	M&T Mortgage Reinsurance Company, Inc. Commercial Federal Bank		2002 2002	25.00% 5.00%	5.00% No 5.00% No	No
106-GEM	Genworth Financial	2/21/2002 General Electric Mortgage Insurance Corporation (GEMICO)	FT Reinsurance Company		2002	25.00% 5.00%	4.00% No	No
106-GEM	Genworth Financial	2/21/2002 General Electric Mortgage Insurance Corporation (GEMICO) 2/21/2002 General Electric Mortgage Insurance Corporation (GEMICO)	Second Charter Reinsurance Company			25.00% 4.00%	5.80% No	No
106-GEM	Genworth Financial	11/7/2001 General Electric Mortgage Insurance Corporation (GEMICO)	Citibank Mortgage Reinsurance, inc.			25.00% 5.00%	5.00% No	No
106-GEM	Genworth Financial	9/28/2001 General Electric Mongage Insurance Corporation (GEMICO)	Second Charter Reinsurance Company			37.00% 10.00%	4.00% No	No
106-GEM	Genworth Financial	9/24/2001 General Electric Mortgage Insurance Corporation (GEMICO)	North Star Mortgage Guaranty Reinsurance Company			40.00% 10.00%	3.70% No	No
106-GEM	Genworth Financial	9/24/2001 General Electric Mortgage Insurance Corporation (GEMICO)	TFC Mortgage Corporation			25.00% 5.00%	5.00% No	No
106-GEM	Genworth Financial	9/24/2001 General Electric Mortgage Insurance Corporation (GEMICO)	AAMBG Reinsurance. Inc.			40.00% 10.00%	4.00% No	No
106-GEM	Genworth Financial	9/24/2001 General Electric Mortgage Insurance Corporation (GEMICO)	OS Reinsurance Company			35.00% 7.00%	3.00% No	No
106-GEM	Genworth Financial	9/24/2001 General Electric Mortgage Insurance Corporation (GEMICO)	Castle Mortgage Corporation			25.00% 5.00%	5.00% No	No
106-GEM	Genworth Financial	9/24/2001 General Electric Mortgage Insurance Corporation (GEMICO)	North Star Mortgage Guaranty Reinsurance Company			40.00% 10.00%	3.70% No	No
106-GEM	Genworth Financial	9/24/2001 General Electric Mortgage Insurance Corporation (GEMICO)	Cherokee Insurance Company			35.00% 8.00%	4.00% No	No
106-GEM	Genworth Financial	9/20/2001 General Electric Mortgage Insurance Corporation (GEMICO)	Atrium insurance Corporation			40.00% 10.00%	4.00% No	No
106-GEM	Genworth Financial	9/20/2001 General Electric Mortgage Insurance Corporation (GEMICO)	Principal Mortgage Reinsurance Company			25.00% 5.00%	5.00% No	No
106-GEM	Genworth Financial	9/20/2001 General Electric Mortgage Insurance Corporation (GEMICO)	Cross Country Insurance Company			35.00% 6.00%	3.00% No	No
106-GEM	Genworth Financial	9/20/2001 General Electric Mortgage Insurance Corporation (GEMICO)				40.00% 10.00%	4.00% No	No
106-GEM	Genworth Financial	9/20/2001 General Electric Mortgage Insurance Corporation (GEMICO)				25.00% 5.00%	5.00% No	No
106-GMC	GMAC Mortgage Corporation	5/18/2009 GMAC Mortgage, LLC (GMAC)	CAP RE of Vermont, LLC (CAP RE)	Genworth Mortgage Insurance Corporation (Genworth)	2007	37.50% 10.00%	4.20% No	No
106-GMC	GMAC Mortgage Corporation	5/18/2009 GMAC Mortgage, LLC (GMAC)	CAP RE of Vermont, LLC (CAP RE)	Mortgage Guaranty Insurance Corporation (MGIC)	2007	37.50% 10.00%	4.30% No	No
106-GMC	GMAC Mortgage Corporation	5/18/2009 GMAC Mortgage, LLC (GMAC)	CAP RE of Vermont, LLC (CAP RE)	PMI Mortgage Insurance Co. (PMI)	2007	40.00% 10.00%	4.00% No	No
106-GMC	GMAC Mortgage Corporation	5/18/2009 GMAC Mortgage, LLC (GMAC)	CAP RE of Vermont, LLC (CAP RE)	Radian Guaranty Inc. (Radian)	2007	40.00% 10.00%	4.00% No	No
106-GMC	GMAC Mortgage Corporation	5/18/2009 GMAC Mortgage, LLC (GMAC)	CAP RE of Vermont, LLC (CAP RE)	Repub ic Mortgage Insurance Company (RMIC)	2007	37.50% 10.00%	4.30% No	No
106-GMC	GMAC Mortgage Corporation	5/18/2009 GMAC Mortgage, LLC (GMAC)	CAP RE of Vermont, LLC (CAP RE)	Triad Guaranty Insurance Corporation (Triad)	2007	40.00% 10.00%	4.00% No	No
106-GMC	GMAC Mortgage Corporation	5/18/2009 GMAC Mortgage, LLC (GMAC)	CAP RE of Vermont, LLC (CAP RE)	United Guaranty Residential Insurance Company (UGRIC)	2007	37.50% 10.00%	4.20% No	No
106-GMC	GMAC Mortgage Corporation	7/7/2008 GMAC Mortgage, LLC (GMAC)	CAP RE of Vermont, LLC (CAP RE)		2008	25.00% 5.00%	4.50% No	No
106-GMC	GMAC Mortgage Corporation	2/5/2003 Cap Re of Vermont, Inc. (Cap Re)	Mortgage Guaranty Insurance Corporation (MGIC)	Peter Hender, Associate Counsel - GMAC Mortgage Legal Department for (37.50% 10.00%	4.30% No	Yes
106-GMC	GMAC Mortgage Corporation	2/5/2003 Cap Re of Vermont, Inc. (Cap Re)	Mortgage Guaranty Insurance Corporation (MGIC)	Peter Hender, Associate Counsel - GMAC Mortgage Legal Department for (25.00% 5.00%	5.00% No	Yes
106-GMC	GMAC Mortgage Corporation	12/26/2002 Cap Re of Vermont, Inc. (Cap Re)	Triad Guaranty Insurance Corporation (Triad)	Peter Hender, Associate Counsel - GMAC Mortgage Legal Department for (40.00% 10.00%	4.00% No	Yes
106-GMC	GMAC Mortgage Corporation	12/26/2002 Cap Re of Vermont, Inc. (Cap Re)	Repub ic Mortgage Insurance Company (RMIC)	Peter Hender, Associate Counsel - GMAC Mortgage Legal Department for (40.00% 10.00%	4.00% No	Yes
106-GMC	GMAC Mortgage Corporation	12/23/2002 Cap Re of Vermont, Inc. (Cap Re)	Radian Guaranty Inc, (Radian)	Peter Hender, Associate Counsel - GMAC Mortgage Legal Department for (40.00% 10.00%	4.00% No	Yes
106-GMC	GMAC Mortgage Corporation	12/23/2002 Cap Re of Vermont, Inc. (Cap Re)		C) Peter Hender, Associate Counsel - GMAC Mortgage Legal Department for C		37.50% 10.00%	4.20% No	Yes
106-GMC 106-GMC	GMAC Mortgage Corporation	12/13/2002 Cap Re of Vermont, Inc. (Cap Re)		MICPeter Hender, Associate Counsel - GMAC Mortgage Legal Department for C		30.00% 7.75%	5.25% No	Yes
106-GMC 106-GMC	GMAC Mortgage Corporation	12/13/2002 Cap Re of Vermont, Inc. (Cap Re)	PMI Mortgage Insurance Company (PMI)	Peter Hender, Associate Counsel - GMAC Mortgage Legal Department for 0		40.00% 10.00% 40.00% 10.00%	4.00% No 4.00% No	Yes
106-GMC 106-GMC	GMAC Mortgage Corporation GMAC Mortgage Corporation	11/1/2002 Cap Re of Vermont, Inc. (Cap Re) 11/1/2002 Cap Re of Vermont, Inc. (Cap Re)	Radian Guaranty Inc. (Radian) Radian Guaranty Inc. (Radian)	Peter Hender, Associate Counsel - GMAC Mortgage Legal Department for Peter Hender, Associate Counsel - GMAC Mortgage Legal Department for		40.00% 10.00% 40.00% 10.00%	4.00% No 4.00% No	Yes Yes
106-GMS	GMAC Montgage Corporation GE Montgage Services, Inc.	8/15/2000 Mortgage Services Captive Re, Inc.	Radian Guaranty Inc. (Radian) Radian Guaranty Inc. (Radian)	Feter menuer, Associate Counser - GMAC Mongage Legal Department for (0ap 12002	25.00% 5.00%	4.00% No 5.00% No	No
106-GMS	GE Mongage Services, Inc.	8/11/2000 Mortgage Services Captive Re, Inc.	PMI Mortgage Insurance Company (PMI)			25.00% 5.00%	5.00% No	No
106-GMS	GE Mongage Services, Inc.	8/11/2000 Mortgage Services Captive Re, Inc.	Mortgage Guaranty Insurance Company (PMI)			25.00% 5.00%	5.00% No	No
106-GMS	GE Mongage Services, Inc.	3/17/2000 Mortgage Services Captive Re, Inc.	Repub ic Mortgage Insurance Corporation (MGIC)			25.00% 5.00%	5.00% No	No
106-HSB	HSBC Bank USA	9/26/2006 HSBC Reinsurance (USA) Inc.	Repub ic Mortgage Insurance Company (RMIC)		2006	37.50% 7.00%	3.00% No	No
106-HSB	HSBC Bank USA	9/26/2006 HSBC Reinsurance (USA) Inc.	Mortgage Guaranty Insurance Corporation (MGIC)		2006	37.50% 7.00%	3.00% No	No
106-HSB	HSBC Bank USA	9/26/2006 HSBC Reinsurance (USA) Inc.	United Guaranty Residential Insurance Company (UG	C)	2006	39.00% 9.00%	3.50% No	No
106-HSB	HSBC Bank USA	9/14/2006 HSBC Reinsurance (USA) Inc.	Genworth Mortgage Insurance Corporation (Genworth		2006	39.00% 9.00%	3.50% No	No
				<i>,</i>		00.0070 0.0078	0.0070	

2014-CFPB-0002 Document 43-T Filed 10/31/2014 Page 5 of 8

			Subject Matter	Negative Attorne
nt Code Client Name	Date Name #1	Name #2 Name #3	Book Year / Description	Net Premium Layer % First Loss % Opinion? Privileg
HOM HomeStreet Mortgage, Inc. HOM HomeStreet Mortgage, Inc.	5/15/2001 HomeStreet Reinsurance, Ltd. 5/15/2001 HomeStreet Reinsurance, Ltd.	PMI Mortgage Insurance Company (PMI) United Guaranty Residential Insurance Corporation (UGRIC)		25.00% 5.00% 5.00% No No 25.00% 5.00% 5.00% No No
HOM HomeStreet Mortgage, Inc. HOM HomeStreet Mortgage, Inc.	5/15/2001 HomeStreet Reinsurance, Ltd.	Mortgage Guaranty Insurance Corporation (MGIC)		25.00% 5.00% 5.00% No No
IGI Mortgage Guaranty Insurance	2/20/2009 Mortgage Guaranty Insurance Corporation (MGIC)	wordgage duaranty insurance corporation (word)	2008	15.00% 3.00% 3.25% No No
IGI Mortgage Guaranty Insurance	2/20/2009 Mortgage Guaranty Insurance Corporation (MGIC)		2008	22.50% 5.00% 5.00% No No
IGI Mortgage Guaranty Insurance	2/20/2009 Mortgage Guaranty Insurance Corporation (MGIC)		2008	25.00% 5.00% 4.75% No No
IGI Mortgage Guaranty Insurance	6/24/2008 Mortgage Guaranty Insurance Corporation (MGIC)		2008	25.00% 5.00% 4.50% No No
IGI Mortgage Guaranty Insurance	2/12/2008 Mortgage Guaranty Insurance Corporation (MGIC)		2007	25.00% 5.00% No No
GI Mortgage Guaranty Insurance	2/12/2008 Mortgage Guaranty Insurance Corporation (MGIC)		2007	15.00% 3.00% 5.00% No No
IGI Mortgage Guaranty Insurance	2/12/2008 Mortgage Guaranty Insurance Corporation (MGIC)		2007	18.00% 3.50% 5.50% No No
GI Mortgage Guaranty Insurance	2/12/2008 Mortgage Guaranty Insurance Corporation (MGIC)		2007	25.00% 4.50% 4.50% No No
GI Mortgage Guaranty Insurance	2/12/2008 Mortgage Guaranty Insurance Corporation (MGIC) 2/12/2008 Mortgage Guaranty Insurance Corporation (MGIC)		2007 2007	35.00% 8.50% 4.00% No No 37.50% 10.00% 4.30% No No
IGI Mortgage Guaranty Insurance IGI Mortgage Guaranty Insurance	2/12/2008 Mortgage Guaranty Insurance Corporation (MGIC) 2/12/2008 Mortgage Guaranty Insurance Corporation (MGIC)		2007	37.50% 10.00% 4.30% NO NO 39.00% 9.00% 3.50% NO NO
GI Mortgage Guaranty Insurance	2/12/2008 Montgage Guaranty Insurance Corporation (MGIC) 2/12/2008 Montgage Guaranty Insurance Corporation (MGIC)		2007	40.00% 10.00% 3.25% No No
IGI Mortgage Guaranty Insurance	2/4/2008 Mortgage Guaranty Insurance Corporation (MGIC)		2007	40.00% 10.00% 4.00% No No
GI Mortgage Guaranty Insurance	1/3/2007 Mortgage Guaranty Insurance Corporation (MGIC)	New England Mortgage Insurance Exchange	2006	15.00% 3.00% 5.00% No No
GI Mortgage Guaranty Insurance	12/22/2006 Mortgage Guaranty Insurance Corporation (MGIC)	Ton English mongage induction Exonange	2006	18.00% 3.50% 5.50% No No
GI Mortgage Guaranty Insurance	12/22/2006 Mortgage Guaranty Insurance Corporation (MGIC)		2006	35.00% 6.00% 3.00% No No
GI Mortgage Guaranty Insurance	12/22/2006 Mortgage Guaranty Insurance Corporation (MGIC)		2006	35.00% 10.00% 4.00% No No
I Mortgage Guaranty Insurance	12/22/2006 Mortgage Guaranty Insurance Corporation (MGIC)		2006	37.50% 7.00% 3.00% No No
Mortgage Guaranty Insurance	12/22/2006 Mortgage Guaranty Insurance Corporation (MGIC)		2006	37.50% 10.00% 3.00% No No
Mortgage Guaranty Insurance	12/22/2006 Mortgage Guaranty Insurance Corporation (MGIC)		2006	37.50% 10.00% 4.30% No No
GI Mortgage Guaranty Insurance	12/22/2006 Mortgage Guaranty Insurance Corporation (MGIC)		2006	39.00% 9.00% 3.50% No No
GI Mortgage Guaranty Insurance	12/22/2006 Mortgage Guaranty Insurance Corporation (MGIC)		2006	40.00% 10.00% 3.25% No No
3I Mortgage Guaranty Insurance	12/22/2006 Mortgage Guaranty Insurance Corporation (MGIC)		2006	40.00% 10.00% 4.00% No No
G Mortgage Guaranty Insurance	10/26/2006 Mortgage Guaranty Insurance Corporation (MGIC)		2006	25.00% 5.00% No No
GI Mortgage Guaranty Insurance	9/23/2005 Mortgage Guaranty Insurance Corporation (MGIC)		2005	25.00% 5.00% No No
GI Mortgage Guaranty Insurance	9/22/2005 Mortgage Guaranty Insurance Corporation (MGIC)		2005	40.00% 10.00% 4.00% No No
GI Mortgage Guaranty Insurance	9/22/2005 Mortgage Guaranty Insurance Corporation (MGIC)		2005	18.00% 4.50% 5.50% No No
GI Mortgage Guaranty Insurance	9/22/2005 Mortgage Guaranty Insurance Corporation (MGIC)		2005	37.00% 10.00% 4.00% No No
Mortgage Guaranty Insurance Mortgage Guaranty Insurance	9/22/2005 Mortgage Guaranty Insurance Corporation (MGIC)		2005 2005	37.50% 10.00% 4.30% No No 35.00% 6.00% 3.00% No No
GI Mortgage Guaranty Insurance GI Mortgage Guaranty Insurance	9/22/2005 Mortgage Guaranty Insurance Corporation (MGIC) 8/12/2003 Mortgage Guaranty Insurance Corporation (MGIC)	Cross Country Insurance Company	2005	42.50% 50.00% 0.00% No No
		OS Reinsurance Company	2003 2003	42.50% 50.00% 0.00% No No Sliding 50.00% 0.00% No No
	7/21/2003 Mortgage Guaranty Insurance Corporation (MGIC)		2003 2003	Sliding 50.00% 0.00% No No
GI Mortgage Guaranty Insurance GI Mortgage Guaranty Insurance	7/21/2003 Mortgage Guaranty Insurance Corporation (MGIC) 4/29/2003 Mortgage Guaranty Insurance Corporation (MGIC)	National City Mortgage Insurance Company, Inc. Cross Country Insurance Company	2003	42.50% 50.00% 0.00% No No
GI Mortgage Guaranty Insurance	4/11/2003 Mortgage Guaranty Insurance Corporation (MGIC)	Home Loan Reinsurance Company of Rhode Island	2002	40.00% 10.00% 4.00% No No
GI Mortgage Guaranty Insurance	4/11/2003 Mortgage Guaranty Insurance Corporation (MGIC)	CAP RE of Vermont, Inc.	2002	37.50% 10.00% 4.30% No No
GI Mortgage Guaranty Insurance	4/11/2003 Mortgage Guaranty Insurance Corporation (MGIC)	Cross Country Insurance Company	2002	35.00% 6.00% 3.00% No No
GI Mortgage Guaranty Insurance	4/11/2003 Mortgage Guaranty Insurance Corporation (MGIC)	CAP RE of Vermont, Inc.	2002	25.00% 5.00% 5.00% No No
GI Mortgage Guaranty Insurance	4/11/2003 Mortgage Guaranty Insurance Corporation (MGIC)	WM Mortgage Reinsurance Company II, Inc.	2002	40.00% 10.00% 4.00% No No
GI Mortgage Guaranty Insurance	4/11/2003 Mortgage Guaranty Insurance Corporation (MGIC)	North Star Mortgage Guaranty Reinsurance Company	2002	40.00% 10.00% 4.00% No No
GI Mortgage Guaranty Insurance	4/11/2003 Mortgage Guaranty Insurance Corporation (MGIC)	M&T Mortgage Reinsurance Company, Inc.	2003	25.00% 5.00% S.00% No No
GI Mortgage Guaranty Insurance	4/11/2003 Mortgage Guaranty Insurance Corporation (MGIC)	WM Mortgage Reinsurance Company, Inc,	2002	40.00% 10.00% 4.00% No No
GI Mortgage Guaranty Insurance	4/11/2003 Mortgage Guaranty Insurance Corporation (MGIC)	Regions Reinsurance Corporation	2002	21.00% 25.00% 0.00% No No
GI Mortgage Guaranty Insurance	9/4/2002 Mortgage Guaranty Insurance Corporation (MGIC)	Dirigo Reinsurance Company, Ltd.	2003	25.00% 5.00% 5.00% No No
GI Mortgage Guaranty Insurance	9/4/2002 Mortgage Guaranty Insurance Corporation (MGIC)	Second Charter Reinsurance Company	2002	37.00% 10.00% 4.00% No No
GI Mortgage Guaranty Insurance	7/2/2002 Mortgage Guaranty Insurance Corporation (MGIC)	National City Mortgage Insurance Company, Inc.	2002	37.50% 10.00% 3.50% No No
GI Mortgage Guaranty Insurance	4/9/2002 Mortgage Guaranty Insurance Corporation (MGIC)	Dirigo Reinsurance Company, Ltd.	2002	24.25% 30.50% 0.00% No No
GI Mortgage Guaranty Insurance	4/5/2002 Mortgage Guaranty Insurance Corporation (MGIC)	CAP RE of Vermont, Inc.	2002	37.50% 10.00% 4.30% No No
GI Mortgage Guaranty Insurance	4/5/2002 Mortgage Guaranty Insurance Corporation (MGIC)	Bank of America Reinsurance Corporation	2002	25.00% 30.50% 0.00% No No
GI Mortgage Guaranty Insurance	4/5/2002 Mortgage Guaranty Insurance Corporation (MGIC)	Banc One Private Mortgage Insurance Company, Inc.	2002	41.50% 50.00% 0.00% No No
GI Mortgage Guaranty Insurance	4/5/2002 Mortgage Guaranty Insurance Corporation (MGIC)	Ross Reinsurance Company, LTD.	2002	25.00% 5.00% 5.00% No No
Mortgage Guaranty Insurance	4/5/2002 Mortgage Guaranty Insurance Corporation (MGIC)	Cherokee Insurance Company	2002	40.00% 10.00% 4.00% No No
Mortgage Guaranty Insurance Mortgage Guaranty Insurance	4/5/2002 Mortgage Guaranty Insurance Corporation (MGIC)	Moulton Reinsurance, Ltd.	2002	19.00% 4.00% 6.00% No No 25.00% 5.00% 5.00% No No
GI Mortgage Guaranty Insurance GI Mortgage Guaranty Insurance	4/5/2002 Mortgage Guaranty Insurance Corporation (MGIC) 4/5/2002 Mortgage Guaranty Insurance Corporation (MGIC)	WM Mortgage Reinsurance Company, Inc, Eustis Reinsurance, Ltd.	2002 2002	25.00% 5.00% 5.00% No No 20.00% 3.50% 4.50% No No
		Eustis Reinsurance, Ltd. OS Reinsurance Company	2002 2002	20.00% 3.50% 4.50% No No 35.00% 7.00% 3.00% No No
	3/26/2002 Mortgage Guaranty Insurance Corporation (MGIC) 3/25/2002 Mortgage Guaranty Insurance Corporation (MGIC)		2002 2002	35.00% 7.00% 3.00% No No 40.00% 10.00% 4.00% No No
Mortgage Guaranty Insurance Mortgage Guaranty Insurance	3/25/2002 Mortgage Guaranty Insurance Corporation (MGIC) 3/25/2002 Mortgage Guaranty Insurance Corporation (MGIC)	North Star Mortgage Guaranty Reinsurance Company Second Charter Reinsurance Company	2002	40.00% 10.00% 4.00% NO NO 25.00% 5.00% 5.00% No No
Mortgage Guaranty Insurance Mortgage Guaranty Insurance	3/25/2002 Mongage Guaranty Insurance Corporation (MGIC) 3/25/2002 Mongage Guaranty Insurance Corporation (MGIC)	Cross Country Insurance Company	2002 2002	25.00% 5.00% 5.00% NO NO 35.00% 6.00% 3.00% NO NO
Montgage Guaranty Insurance	3/25/2002 Mongage Guaranty Insurance Corporation (MGIC) 3/25/2002 Montgage Guaranty Insurance Corporation (MGIC)	AAMBG Reinsurance. Inc.	2002	40.00% 10.00% 4.00% No No
GI Mortgage Guaranty Insurance	3/25/2002 Mortgage Guaranty Insurance Corporation (MGIC)	Second Charter Reinsurance Company	2002	37.00% 10.00% 4.00% No No
Mortgage Guaranty Insurance Mortgage Guaranty Insurance	12/28/2001 Mortgage Guaranty Insurance Corporation (MGIC)	F fth Third Mortgage Insurance Reinsurance Company	2002	25.00% 5.00% 5.00% No No
GI Mortgage Guaranty Insurance	12/28/2001 Mortgage Guaranty Insurance Corporation (MGIC)	SCM Captive Reinsurance Company	2002	25.00% 5.00% 5.00% No No
GI Mortgage Guaranty Insurance	12/27/2001 Mortgage Guaranty Insurance Corporation (MGIC)	Peidmont Reinsurance, Ltd.	2002	25.00% 5.00% 5.00% No No
GI Mortgage Guaranty Insurance	12/27/2001 Mortgage Guaranty Insurance Corporation (MGIC)	PNC Reinsurance Corporation	2002	25.00% 5.00% 5.00% No No
GI Mortgage Guaranty Insurance	12/27/2001 Mortgage Guaranty Insurance Corporation (MGIC)	CAP RE of Vermont, Inc.	2002	40.00% 10.00% 4.00% No No
GI Mortgage Guaranty Insurance	12/27/2001 Mortgage Guaranty Insurance Corporation (MGIC)	M&I Mortgage Reinsurance Corporation	2002	25.00% 5.00% 5.00% No No
GI Mortgage Guaranty Insurance	12/27/2001 Mortgage Guaranty Insurance Corporation (MGIC)	Prince-Maine Investments Reinsurance, Ltd.	2002	25.00% 5.00% 5.00% No No
GI Mortgage Guaranty Insurance	12/27/2001 Mortgage Guaranty Insurance Corporation (MGIC)	Waterfield Reinsurance Corp.	2002	25.00% 5.00% No No
GI Mortgage Guaranty Insurance	12/27/2001 Mortgage Guaranty Insurance Corporation (MGIC)	HMC Reinsurance Company	2002	25.00% 5.00% No No
GI Mortgage Guaranty Insurance	12/27/2001 Mortgage Guaranty Insurance Corporation (MGIC)	CNI Reinsurance, LTD.	2002	25.00% 5.00% 5.00% No No
GI Mortgage Guaranty Insurance	4/20/2000 Mortgage Guaranty Insurance Corporation (MGIC)			18.00% 3.00% 6.00% No No
31 Mortgage Guaranty Insurance	4/13/2000 Mortgage Guaranty Insurance Corporation (MGIC)			25.00% 5.00% No No

2014-CFPB-0002 Document 43-T Filed 10/31/2014 Page 6 of 8

dual Final Opinion Listing (Int #2):	<indicates 11-27-13<="" added="" listing="" th="" to=""><th><indicates 2013<="" added="" dec="" listing="" th="" to=""><th>Subject Matter</th><th>Negative Attorn</th></indicates></th></indicates>	<indicates 2013<="" added="" dec="" listing="" th="" to=""><th>Subject Matter</th><th>Negative Attorn</th></indicates>	Subject Matter	Negative Attorn
Code Client Name	Date Name #1	Name #2 Name #3	Book Year / Description	Net Premium Layer % First Loss % Opinion? Privile
OR Morrison & Foerster, LLP	3/15/2004 Cherokee Insurance Company (Cherokee)	General Electric Mortgage Insurance Corporation (GEMICMorrison & Foerster, LLP (Cherokee's outside counsel)	2003	40.00% 10.00% 4.00% No No
OR Morrison & Foerster, LLP	3/15/2004 Cherokee Insurance Company (Cherokee)	Mortgage Guaranty Insurance Corporation (MGIC) Morrison & Foerster, LLP (Cherokee's outside counsel)	2003	25.00% 5.00% 5.00% No No
OR Morrison & Foerster, LLP	3/15/2004 Cherokee Insurance Company (Cherokee)	Republic Mortgage Insurance Company (RMIC) Morrison & Foerster, LLP (Cherokee's outside counsel)	2003	40.00% 10.00% 4.00% No No
OR Morrison & Foerster, LLP	3/15/2004 Cherokee Insurance Company (Cherokee)	Triad Guaranty Insurance Corporation (Triad) Morrison & Foerster, LLP (Cherokee's outside counsel)	2003	40.00% 10.00% 4.00% No No
OR Morrison & Foerster, LLP	3/15/2004 Cherokee Insurance Company (Cherokee)	United Guaranty Residential Insurance Company (UGC) Morrison & Foerster, LLP (Cherokee's outside counsel)	2003	40.00% 10.00% 4.00% No No
OR Morrison & Foerster, LLP	3/15/2004 Cherokee Insurance Company (Cherokee)	Radian Guaranty Inc, (Radian) Morrison & Foerster, LLP (Cherokee's outside counsel)	2003	40.00% 10.00% 4.00% No No
DR Morrison & Foerster, LLP	3/15/2004 Cherokee Insurance Company (Cherokee)	PMI Mortgage Insurance Company (PMI) Morrison & Foerster, LLP (Cherokee's outside counsel)	2003	40.00% 10.00% 4.00% No No
DR Wells Fargo Home Mortgage	10/30/2008 North Star Mortgage Guaranty Reinsurance Company (North Star)	Genworth Mortgage Insurance Corporation (Genworth) Wells Fargo Home Mortgage (Wells Fargo)	2007	40.00% 10.00% 3.91% No No
DR Wells Fargo Home Mortgage	10/30/2008 North Star Mortgage Guaranty Reinsurance Company (North Star)	PMI Mortgage Insurance Co. (PMI) Wells Fargo Home Mortgage (Wells Fargo)	2007	40.00% 10.00% 4.00% No No
DR Wells Fargo Home Mortgage	10/30/2008 North Star Mortgage Guaranty Reinsurance Company (North Star)	Radian Guaranty Inc. (Radian) Wells Fargo Home Mortgage (Wells Fargo)	2007	40.00% 10.00% 4.00% No No
R Wells Fargo Home Mortgage	10/30/2008 North Star Mortgage Guaranty Reinsurance Company (North Star)	Repub ic Mortgage Insurance Company (RMIC) Wells Fargo Home Mortgage (Wells Fargo)	2007	40.00% 10.00% 3.77% No No
DR Wells Fargo Home Mortgage	10/30/2008 North Star Mortgage Guaranty Reinsurance Company (North Star)	Triad Guaranty Insurance Corporation (Triad) Wells Fargo Home Mortgage (Wells Fargo)	2007	40.00% 10.00% 3.90% No No
R Wells Fargo Home Mortgage	10/30/2008 Wells Fargo Home Mortgage (We Is Fargo)	North Star Mortgage Guaranty Reinsurance Company (NcUnited Guaranty Residential Insurance Company (UGRIC)	2007	37.50% 10.00% 4.00% No No
R Wells Fargo Home Mortgage	10/30/2008 North Star Mortgage Guaranty Reinsurance Company (North Star)	Mortgage Guaranty Insurance Corporation (MGIC) Wells Fargo Home Mortgage (Wells Fargo)	2007	45.00% 50.00% 0.00% No No
R Wells Fargo Home Mortgage	7/24/2007 North Star Mortgage Guaranty Reinsurance Company (North Star)	Triad Guaranty Insurance Corporation (Triad) Wells Fargo Bank, N.A. (Wells Fargo)	2006	40.00% 10.00% 3.75% No No
R Wells Fargo Home Mortgage	7/20/2007 North Star Mortgage Guaranty Reinsurance Company (North Star)	Mortgage Guaranty Insurance Corporation (MGIC) Wells Fargo Bank, N.A. (Wells Fargo)	2006	40.00% 10.00% 3.80% No No
R Wells Fargo Home Mortgage	6/6/2007 North Star Mortgage Guaranty Reinsurance Company (North Star)	Genworth Mortgage Insurance Corporation (Genworth) Wells Fargo Bank, N.A. (Wells Fargo)	2006	40.00% 10.00% 4.00% No No
R Wells Fargo Home Mortgage	6/6/2007 North Star Mortgage Guaranty Reinsurance Company (North Star)	Mortgage Guaranty Insurance Corporation (MGIC) Wells Fargo Bank, N.A. (Wells Fargo)	2006	45.00% 50.00% 0.00% No No
R Wells Fargo Home Mortgage	6/6/2007 North Star Mortgage Guaranty Reinsurance Company (North Star)	PMI Mortgage Insurance Co. (PMI) Wells Fargo Bank, N.A. (Wells Fargo)	2006	40.00% 10.00% 4.00% No No
R Wells Fargo Home Mortgage	6/6/2007 Wells Fargo Bank, N.A. (Wells Fargo)	North Star Mortgage Guaranty Reinsurance Company (NcUnited Guaranty Residential Insurance Company (UGRIC)	2006	37.50% 10.00% 4.00% No No
R Wells Fargo Home Mortgage	6/5/2007 North Star Mortgage Guaranty Reinsurance Company (North Star)	Repub ic Mortgage Insurance Company (RMIC) Wells Fargo Bank, N.A. (Wells Fargo)	2006	40.00% 10.00% 3.80% No No
R Wells Fargo Home Mortgage	6/1/2007 North Star Mortgage Guaranty Reinsurance Company (North Star)	Radian Guaranty Inc. (Radian) Wells Fargo Bank, N.A. (Wells Fargo)	2006	40.00% 10.00% 4.00% No No
R Wells Fargo Home Mortgage	5/16/2006 North Star Mortgage Guaranty Reinsurance Company (North Star)	Republic Mortgage Insurance Company (RMIC) Wells Fargo Home Mortgage, Inc. (Wells Fargo)	2005	40.00% 10.00% 3.90% No No
R Wells Fargo Home Mortgage	5/16/2006 North Star Mortgage Guaranty Reinsurance Company (North Star)	Genworth Electric Mortgage Insurance Corporation Wells Fargo Home Mortgage, Inc. (Wells Fargo)	2005	40.00% 10.00% 4.20% No No
R Wells Fargo Home Mortgage	5/16/2006 North Star Mortgage Guaranty Reinsurance Company (North Star)	Triad Guaranty Insurance Corporation (Triad) Wells Fargo Home Mortgage, Inc. (Wells Fargo)	2005	40.00% 10.00% 4.10% No No
R Wells Fargo Home Mortgage	5/16/2006 North Star Mortgage Guaranty Reinsurance Company (North Star)	PMI Mortgage Insurance Company (PMI) Wells Fargo Home Mortgage, Inc. (Wells Fargo)	2005	40.00% 10.00% 4.10% No No
R Wells Fargo Home Mortgage	5/16/2006 Wells Fargo Home Mortgage, Inc. (Wells Fargo)	North Star Mortgage Guaranty Reinsurance Company (NcMortgage Guaranty Insurance Corporation (MGIC)	2005	25.00% 5.00% 4.60% No No
R Wells Fargo Home Mortgage	5/16/2006 Wells Fargo Home Mortgage, Inc. (Wells Fargo)	North Star Mortgage Guaranty Reinsurance Company (NcUnited Guaranty Residential Insurance Company (UGRIC)	2005	37.50% 10.00% 4.00% No No
R Wells Fargo Home Mortgage	5/16/2006 North Star Mortgage Guaranty Reinsurance Company (North Star)	Radian Guaranty Inc, (Radian) Wells Fargo Home Mortgage, Inc. (Wells Fargo)	2005	40.00% 10.00% 4.00% No No
R Wells Fargo Home Mortgage	11/11/2005 Wells Fargo Home Mortgage, Inc. (Wells Fargo)	North Star Mortgage Guaranty Reinsurance Company (NcUnited Guaranty Residential Insurance Company (UGRIC)	2004	37.50% 10.00% 4.10% No No
Wells Fargo Home Mortgage	11/11/2005 Wells Fargo Home Mortgage, Inc. (Wells Fargo)	North Star Mortgage Guaranty Reinsurance Company (NcRepub ic Mortgage Insurance Company (RMIC)	2004	40.00% 10.00% 4.10% No No
R Wells Fargo Home Mortgage	11/11/2005 Wells Fargo Home Mortgage, Inc. (Wells Fargo)	North Star Mortgage Guaranty Reinsurance Company (NcPMI Mortgage Insurance Co. (PMI)	2004	25.00% 5.00% 5.00% No No
R Wells Fargo Home Mortgage	11/11/2005 Wells Fargo Home Mortgage, Inc. (Wells Fargo)	North Star Mortgage Guaranty Reinsurance Company (NcPMI Mortgage Insurance Co. (PMI)	2004	40.00% 10.00% 4.37% No No
R Wells Fargo Home Mortgage	11/11/2005 Wells Fargo Home Mortgage, Inc. (Wells Fargo)	North Star Mortgage Guaranty Reinsurance Company (NcMortgage Guaranty Insurance Corporation (MGIC)	2004	25.00% 5.00% 4.70% No No
R Wells Fargo Home Mortgage	11/11/2005 Wells Fargo Home Mortgage, Inc. (Wells Fargo)	North Star Mortgage Guaranty Reinsurance Company (NcRadian Guaranty Inc. (Radian)	2004	40.00% 10.00% 4.00% No No
R Wells Fargo Home Mortgage	11/11/2005 Wells Fargo Home Mortgage, Inc. (Wells Fargo)	North Star Mortgage Guaranty Reinsurance Company (NcTriad Guaranty Insurance Corporation (Triad)	2004	40.00% 10.00% 4.40% No No
R Wells Fargo Home Mortgage	11/11/2005 Wells Fargo Home Mortgage, Inc. (Wells Fargo)	North Star Mortgage Guaranty Reinsurance Company (Nc Genworth Financial, Inc. (Genworth)	2004	40.00% 10.00% 4.30% No No
R Wells Fargo Home Mortgage	3/16/2004 North Star Mortgage Guaranty Reinsurance Company (North Star)	Triad Guaranty Insurance Corporation (Triad) Wells Fargo Home Mortgage, Inc. (Wells Fargo)	2003	40.00% 10.00% 4.10% No No
R Wells Fargo Home Mortgage	3/16/2004 North Star Mortgage Guaranty Reinsurance Company (North Star)	Mortgage Guaranty Insurance Corporation (MGIC) Well's Fargo Home Mortgage, Inc. (Well's Fargo)	2003	25.00% 5.00% 5.00% No No
R Wells Fargo Home Mortgage	3/16/2004 North Star Mortgage Guaranty Reinsurance Company (North Star)	Radian Guaranty Inc. (Radian) Wells Fargo Home Morgage, Inc. (Wells Fargo)	2003	40.00% 10.00% 4.00% No No
R Wells Fargo Home Mortgage	3/16/2004 North Star Mortgage Guaranty Reinsurance Company (North Star)	PMI Mortgage Insurance Company (PMI) Wells Fargo Home Mortgage, Inc. (Wells Fargo)	2003	40.00% 10.00% 3.90% No No
R Wells Fargo Home Mortgage	3/16/2004 North Star Mortgage Guaranty Reinsurance Company (North Star)	General Electric Mortgage Insurance Company (1 km) General Electric Mortgage, Inc. (Wells Fargo)	2003	40.00% 10.00% 4.10% No No
R Wells Fargo Home Mortgage	3/16/2004 North Star Mortgage Guaranty Reinsurance Company (North Star)	Repub ic Mortgage Insurance Company (RMIC) Wells Fargo Home Mortgage, Inc. (Wells Fargo)	2003	40.00% 10.00% 4.30% No No
R Wells Fargo Home Mortgage	3/16/2004 North Star Mortgage Guaranty Reinsurance Company (North Star)	United Guaranty Residential Insurance Company (UGC) Wells Fargo Home Motgage, Inc. (Wells Fargo)	2003	37.50% 10.00% 3.90% No No
R Wells Fargo Home Mortgage	6/16/2003 North Star Mortgage Guaranty Reinsurance Company (North Star)	PMI Mortgage Insurance Company (PMI) Wells Fargo Home Mortgage, Inc. (Wells Fargo)	2002	40.00% 10.00% 4.00% No No
R Wells Fargo Home Mongage		General Electric Mortgage Insurance Company (FWI) Weins Fargo Home Mortgage, Inc. (Weins Fargo)	2002	40.00% 10.00% 4.10% No No
R Wells Fargo Home Mongage	6/16/2003 North Star Mortgage Guaranty Reinsurance Company (North Star) 6/16/2003 North Star Mortgage Guaranty Reinsurance Company (North Star)	Mortgage Guaranty Insurance Corporation (MGIC) Wells Fargo Home Mortgage, Inc. (Wells Fargo)	2002	40.00% 10.00% 4.10% NO NO
R Wells Fargo Home Mortgage R Wells Fargo Home Mortgage	6/16/2003 North Star Mortgage Guaranty Reinsurance Company (North Star) 6/16/2003 North Star Mortgage Guaranty Reinsurance Company (North Star)	Radian Guaranty Inc, (Radian) Wells Fargo Home Montgage, Inc. (Wells Fargo) Wells Fargo Home Montgage, Inc. (Wells Fargo)	2002	40.00% 10.00% 4.00% No No 40.00% 10.00% 4.00% No No
R Wells Fargo Home Mortgage R Wells Fargo Home Mortgage	6/16/2003 North Star Mortgage Guaranty Reinsurance Company (North Star)	Triad Guaranty Insurance Corporation (Triad) Wells Fargo Home Mortgage, Inc. (Wells Fargo)	2002	
R Wells Fargo Home Mortgage R Wells Fargo Home Mortgage	6/16/2003 North Star Mortgage Guaranty Reinsurance Company (North Star)	United Guaranty Residential Insurance Company (UGC) Wells Fargo Home Mortgage, Inc. (Wells Fargo) Republic Mortgage Insurance Company (RMIC) Wells Fargo Home Mortgage. Inc. (Wells Fargo)	2002 2002	37.50% 10.00% 4.40% No No 40.00% 10.00% 3.80% No No
R Wells Fargo Home Mortgage	6/16/2003 North Star Mortgage Guaranty Reinsurance Company (North Star) 5/21/2001 Wells Fargo Home Mortgage, Inc. (Wells Fargo)	Repub ic Mortgage Insurance Company (RMIC) Wells Fargo Home Mortgage, Inc. (Wells Fargo) Mortgage Guaranty Insurance Corporation (MGIC) North Star Mortgage Guaranty Reinsurance Company (North Star Re)	2002	40.00% 10.00% 3.80% No No 40.00% 10.00% 3.80% No No
R Wells Fargo Home Mortgage Wells Fargo Home Mortgage		Radian Guaranty Insurance Corporation (MGIC) North Star Mortgage Guaranty Reinsurance Company (North Star Re) North Star Mortgage Guaranty Reinsurance Company (North Star Re)		40.00% 10.00% 3.80% NO NO 25.00% 5.00% 4.80% No No
	5/21/2001 Wells Fargo Home Mortgage, Inc. (Wells Fargo)			
R Wells Fargo Home Mortgage Wells Fargo Home Mortgage	5/21/2001 Wells Fargo Home Mortgage, Inc. (Wells Fargo)	PMI Mortgage Insurance Company (PMI) North Star Mortgage Guaranty Reinsurance Company (North Star Re)		40.00% 10.00% 3.90% No No 40.00% 10.00% 4.00% No No
	5/21/2001 Wells Fargo Home Mortgage, Inc. (Wells Fargo)	Radian Guaranty Inc, (Radian) North Star Mortgage Guaranty Reinsurance Company (North Star Re)		
	5/9/2001 United Guaranty Residential Insurance Corporation (UGC)	Wells Fargo Home Mortgage (Wells Fargo) People in Mortgage Insurance Company (North Stor Rev Mortgage Customer Reinsurance Company (North Stor Rev)		
R Wells Fargo Home Mortgage R Wells Fargo Home Mortgage	3/5/2001 Wells Fargo Home Mortgage, Inc. (Wells Fargo)	Republic Mortgage Insurance Company (RMIC) North Star Mortgage Guaranty Reinsurance Company (North Star Re)		40.00% 10.00% 4.00% No No
	2/14/2001 Wells Fargo Home Mortgage, Inc. (Wells Fargo)	United Guaranty Residential Insurance Corporation (UGC North Star Mortgage Guaranty Reinsurance Company (North Star Re)		35.00% 7.00% 3.65% No No
Wells Fargo Home Mortgage Wells Fargo Home Mortgage	1/24/2001 Wells Fargo Home Mortgage, Inc. (Wells Fargo)	Triad Guaranty Insurance Corporation (Triad) North Star Mortgage Guaranty Reinsurance Company (North Star Re)		40.00% 10.00% 3.60% No No
	1/16/2001 Wells Fargo Home Mortgage, Inc. (Wells Fargo)	General Electric Mortgage Insurance Corporation (GEMICNorth Star Mortgage Guaranty Reinsurance Company (North Star Re)		40.00% 10.00% 4.00% No No
	1/16/2001 Wells Fargo Home Mortgage (We Is Fargo)	General Electric Mortgage Insurance Corporation (GEMIC)		40.00% 10.00% 4.00% No No
Wells Fargo Home Mortgage	8/4/2000 Wells Fargo Home Mortgage, Inc. (Wells Fargo)	Radian Guaranty Inc, (Radian) North Star Mortgage Guaranty Reinsurance Company (North Star)		35.00% 7.00% 2.90% No No
Wells Fargo Home Mortgage	8/4/2000 Wells Fargo Home Mortgage, Inc. (Wells Fargo)	General Electric Mortgage Insurance Corporation (GEMICNorth Star Mortgage Guaranty Reinsurance Company (North Star)		35.00% 7.00% 3.50% No No
Wells Fargo Home Mortgage	8/4/2000 Wells Fargo Home Mortgage, Inc. (Wells Fargo)	PMI Mortgage Insurance Company (PMI) North Star Mortgage Guaranty Reinsurance Company (North Star)		35.00% 7.00% 3.40% No No
Wells Fargo Home Mortgage	7/28/2000 Wells Fargo Home Mortgage, Inc. (Wells Fargo)	North Star Mortgage Guaranty Reinsurance Company (NcMortgage Guaranty Insurance Corporation (MGIC)		35.00% 7.00% 3.00% No No
R Wells Fargo Home Mortgage	4/14/2000 Norwest Mortgage, Inc. (Norwest)	Republic Mortgage Insurance Company (RMIC) North Star Mortgage Guaranty Reinsurance Company (North Star Re)		35.00% 7.00% 3.00% No No
R Wells Fargo Home Mortgage	4/14/2000 Norwest Mortgage, Inc. (Norwest)	Repub ic Mortgage Insurance Company (RMIC)		35.00% 7.00% 3.00% No No
R Wells Fargo Home Mortgage	2/1/2000 North Star Mortgage Guaranty Reinsurance Company (North Star Re)	Norwest Mortgage, Inc. (Norwest)		35.00% 7.00% 3.00% No No
R Wells Fargo Home Mortgage	8/31/1999 North Star Mortgage Guaranty Reinsurance Company (North Star Re)	PMI Mortgage Insurance Company (PMI) Norwest Mortgage, Inc. (Norwest)		25.00% 5.00% No No
R Wells Fargo Home Mortgage	8/31/1999 North Star Mortgage Guaranty Reinsurance Company (North Star Re)	PMI Mortgage Insurance Company (PMI) Norwest Mortgage, Inc. (Norwest)		25.00% 5.00% No No
R Wells Fargo Home Mortgage	6/30/1999 North Star Mortgage Guaranty Reinsurance Company (North Star Re)	Republic Mortgage Insurance Company (RMIC) Norwest Mortgage, Inc. (Norwest)		25.00% 5.00% 4.80% No No
R Wells Fargo Home Mortgage	6/30/1999 North Star Mortgage Guaranty Reinsurance Company (North Star Re)	Republic Mortgage Insurance Company (RMIC) Norwest Mortgage, Inc. (Norwest)		25.00% 5.00% 4.80% No No
	6/28/1999 Norwest Mortgage, Inc. (Norwest)	Repub ic Mortgage Insurance Company (RMIC)		25.00% 5.00% 4.80% No No
R Wells Fargo Home Mortgage				

2014-CFPB-0002 Document 43-T Filed 10/31/2014 Page 7 of 8

Individual F	inal Opinion Listing (Int #2):	<indicates 11-27-13<="" added="" listing="" th="" to=""><th><indicates 2013<="" added="" dec="" listing="" th="" to=""><th></th><th></th></indicates></th></indicates>	<indicates 2013<="" added="" dec="" listing="" th="" to=""><th></th><th></th></indicates>		
Client Code	Client Name	Date Name #1	Name #2 Name #3	Subject Matter Book Year / Description	Negative Attorney-Client Net Premium Layer % First Loss % Opinion? Privileged?
106-OFB	OFB Reinsurance, LTD	5/14/2002 OFB Reinsurance, LTD	Name #2 Name #3	2002	25.00% 5.00% 5.00% No No
106-OFB	OFB Reinsurance, LTD	5/14/2002 OFB Reinsurance, LTD	Repub ic Mortgage Insurance Company (RMIC)	2002	25.00% 5.00% 5.00% No No
106-OFB	OFB Reinsurance, LTD	5/14/2002 OFB Reinsurance, LTD	General Electric Mortgage Insurance Corporation (GEMICO)	2002	25.00% 5.00% 5.00% No No
106-PRM	Principal Residential Mortgage, Inc.	12/18/2001 Principal Mortgage Reinsurance Company	Radian Guaranty Inc, (Radian)		25.00% 5.00% 5.00% No No
106-PRM 106-PRM	Principal Residential Mortgage, Inc. Principal Residential Mortgage, Inc.	4/13/2001 Principal Mortgage Reinsurance Company 3/16/2001 Principal Mortgage Reinsurance Company	PMI Mortgage Insurance Company (PMI) United Guaranty Residential Insurance Company (UGRIC)		25.00% 5.00% 5.00% No No 25.00% 5.00% 5.00% No No
106-PRM	Principal Residential Mortgage, Inc.	3/16/2001 Principal Mortgage Reinsurance Company 3/16/2001 Principal Mortgage Reinsurance Company	General Electric Mortgage Insurance Corporation (GEMICO)		25.00% 5.00% 5.00% No No
106-PRM	Principal Residential Mortgage, Inc.	7/7/2000 Principal Mortgage Reinsurance Company	Mortgage Guaranty Insurance Corporation (MGIC)		25.00% 5.00% 5.00% No No
106-PMI	The PMI Group, Inc.	7/9/2008 PMI Mortgage Insurance Co.		2008	21.50% 5.00% 5.00% No Yes
106-PMI 106-PMI	The PMI Group, Inc.	6/24/2008 PMI Mortgage Insurance Co.		2008 Deep Cade Applysia	25.00% 5.00% 4.50% No Yes
106-RDN	The PMI Group, Inc. Radian Guaranty Inc.	4/6/2005 PMI Mortgage Insurance Co. 12/13/2005 Radian Guaranty Inc. (Radian)	National City Home Loan Service. Inc.	Deep Cede Analysis 2005 - 2nd Lien	50.00% 50.00% 0.00% No No
106-RDN	Radian Guaranty Inc.	10/4/2004 Radian Guaranty Inc. (Radian)		2003	25.00% 5.00% 5.00% No No
106-RDN	Radian Guaranty Inc.	10/4/2004 Radian Guaranty Inc. (Radian)		2003	35.00% 6.00% 3.00% No No
106-RDN 106-RMI	Radian Guaranty Inc.	10/4/2004 Radian Guaranty Inc. (Radian)		2003 2005	40.00% 10.00% 4.00% No No 40.00% 10.00% 4.00% No No
106-RMI	Republic Mortgage Insurance Company Republic Mortgage Insurance Company	4/17/2006 Republic Mortgage Insurance Company 5/25/2006 Republic Mortgage Insurance Company	AAMBG Reinsurance, Inc. Balboa Reinsurance Company (Balboa)	2005	40.00% 10.00% 4.00% NO NO 37.00% 10.00% 4.00% NO NO
106-RMI	Republic Mortgage Insurance Company	5/25/2006 Republic Mortgage Insurance Company	Bank of America Reinsurance Corporation	2005	40.00% 9.00% 3.00% No No
106-RMI	Republic Mortgage Insurance Company	5/25/2006 Republic Mortgage Insurance Company	BB&T Mortgage Reinsurance Company	2005	25.00% 5.00% 5.00% No No
106-RMI	Republic Mortgage Insurance Company	5/25/2006 Republic Mortgage Insurance Company	Cherokee Insurance Company	2005	40.00% 10.00% 4.00% No No
106-RMI 106-RMI	Republic Mortgage Insurance Company Republic Mortgage Insurance Company	5/25/2006 Republic Mortgage Insurance Company 5/25/2006 Republic Mortgage Insurance Company	Cross Country Insurance Company North Star Mortgage Guaranty Reinsurance Company	2005 2005	35.00% 6.00% 3.00% No No 40.00% 10.00% 3.90% No No
106-RMI	Republic Mortgage Insurance Company	4/18/2006 Republic Mortgage Insurance Company	WM Mortgage Reinsurance Company, Inc.	2005	40.00% 10.00% 4.00% No No
106-RMI	Republic Mortgage Insurance Company	1/23/2006 Republic Mortgage Insurance Company		Generic Opinion	25.00% 5.00% 5.00% No No
106-RMI	Republic Mortgage Insurance Company	1/27/2005 Republic Mortgage Insurance Company	FT Reinsurance Company	2004	35.00% 8.00% 4.00% No No
106-RMI 106-RMI	Republic Mortgage Insurance Company	3/10/2005 Republic Mortgage Insurance Company	CAP RE of Vermont E*Trade Re. LLC	2004	37.50% 10.00% 4.30% No No 25.00% 5.00% 5.00% No No
106-RMI	Republic Mortgage Insurance Company Republic Mortgage Insurance Company	9/20/2004 Republic Mortgage Insurance Company 9/20/2004 Republic Mortgage Insurance Company	The Hometrust Bank	2003 2003	25.00% 5.00% 5.00% NO NO 25.00% 5.00% 5.00% No No
106-RMI	Republic Mortgage Insurance Company	9/20/2004 Republic Mortgage Insurance Company	Superior Mortgage Services	2003	25.00% 5.00% 5.00% No No
106-RMI	Republic Mortgage Insurance Company	9/20/2004 Republic Mortgage Insurance Company	Charter Insurance Company, Inc.	2003	25.00% 5.00% 5.00% No No
106-RMI 106-RMI	Republic Mortgage Insurance Company	9/20/2004 Republic Mortgage Insurance Company	Homebanc Mortgage Corporation WM Mortgage Reinsurance Company, Inc.	2003 2002	25.00% 5.00% 5.00% No No 40.00% 10.00% 4.00% No No
106-RMI	Republic Mortgage Insurance Company Republic Mortgage Insurance Company	4/25/2003 Republic Mortgage Insurance Company 4/24/2003 Republic Mortgage Insurance Company	WM Mortgage Reinsurance Company, Inc. Bank of America Reinsurance Corporation	2002	40.00% 10.00% 4.00% No No 40.00% 10.00% 4.00% No No
106-RMI	Republic Mortgage Insurance Company	7/9/2002 Republic Montgage Insurance Company 7/9/2002 Republic Montgage Insurance Company	Second Charter Reinsurance Company	2002 2002	37.00% 10.00% 4.00% No No
106-RMI	Republic Mortgage Insurance Company	3/6/2002 Republic Mortgage Insurance Company	TCF Mortgage Corporation		25.00% 5.00% 5.00% No No
106-RMI 106-RMI	Republic Mortgage Insurance Company Republic Mortgage Insurance Company	9/27/2001 Republic Mortgage Insurance Company 11/2/2001 Republic Mortgage Insurance Company	HSB Reinsurance (USA) Inc. Second Charter Reinsurance Company		35.00% 10.00% 4.00% No No 25.00% 5.00% 5.00% No No
106-RMI 106-RMI	Republic Mortgage Insurance Company Republic Mortgage Insurance Company	11/2/2001 Republic Mortgage Insurance Company 12/27/2001 Republic Mortgage Insurance Company	CAP RE of Vermont		25.00% 5.00% 5.00% No No 25.00% 6.75% 5.75% No No
106-SFB	AAMBG Reinsurance, Inc.	1/26/2006 AAMBG Reinsurance, Inc. (AAMBG)	Radian Guaranty Inc. (Radian) ABN AMRO Mortgage Group, Inc.	2004	40.00% 10.00% 4.00% No No
106-SFB	AAMBG Reinsurance, Inc.	1/26/2006 AAMBG Reinsurance, Inc. (AAMBG)	General Electric Mortgage Insurance Corporation (GEMICABN AMRO Mortgage Group, Inc.	2004	40.00% 10.00% 4.00% No No
106-SFB	AAMBG Reinsurance, Inc.	1/26/2006 AAMBG Reinsurance, Inc. (AAMBG)	United Guaranty Residential Insurance Company (UGRIC ABN AMRO Mortgage Group, Inc.	2004	40.00% 10.00% 4.00% No No
106-SFB 106-SFB	AAMBG Reinsurance, Inc. AAMBG Reinsurance, Inc.	1/26/2006 AAMBG Reinsurance, Inc. (AAMBG) 1/26/2006 AAMBG Reinsurance, Inc. (AAMBG)	Repub ic Mortgage Insurance Company (RMIC) ABN AMRO Mortgage Group, Inc. PMI Mortgage Insurance Company (PMI) ABN AMRO Mortgage Group, Inc.	2004 2004	40.00% 10.00% 4.00% No No 35.00% 7.00% 3.00% No No
106-SFB	AAMBG Reinsurance, Inc.	1/26/2006 AAMBG Reinsurance, Inc. (AAMBG)	Triad Guaranty Insurance Comparity (PMI) ABN AMRO Mongage Gloup, Inc.	2004	40.00% 10.00% 4.00% No No
106-SFB	AAMBG Reinsurance, Inc.	1/26/2006 AAMBG Reinsurance, Inc. (AAMBG)	Mortgage Guaranty Insurance Corporation (MGIC) ABN AMRO Mortgage Group, Inc.	2004	25.00% 5.00% 5.00% No No
106-SFB	AAMBG Reinsurance, Inc.	7/16/2004 AAMBG Reinsurance, Inc. (AAMBG)	Radian Guaranty Inc, (Radian) ABN AMRO Mortgage Group, Inc.	2003	40.00% 10.00% 4.00% No No
106-SFB 106-SFB	AAMBG Reinsurance, Inc. AAMBG Reinsurance, Inc.	7/16/2004 AAMBG Reinsurance, Inc. (AAMBG) 7/16/2004 AAMBG Reinsurance, Inc. (AAMBG)	General Electric Mortgage Insurance Corporation (GEMICABN AMRO Mortgage Group, Inc.	2003 2003	40.00% 10.00% 4.00% No No 40.00% 10.00% 4.00% No No
106-SFB	AAMBG Reinsurance, Inc.	7/16/2004 AAMBG Reinsurance, Inc. (AAMBG) 7/16/2004 AAMBG Reinsurance, Inc. (AAMBG)	United Guaranty Residential Insurance Company (UGRIC ABN AMRO Mortgage Group, Inc. Repub ic Mortgage Insurance Company (RMIC) ABN AMRO Mortgage Group, Inc.	2003 2003	40.00% 10.00% 4.00% No No 40.00% 10.00% 4.00% No No
106-SFB	AAMBG Reinsurance, Inc.	7/16/2004 AAMBG Reinsurance, Inc. (AAMBG)	PMI Mortgage Insurance Company (PMI) ABN AMRO Mortgage Group, Inc.	2003	40.00% 10.00% 4.00% No No
106-SFB	AAMBG Reinsurance, Inc.	7/16/2004 AAMBG Reinsurance, Inc. (AAMBG)	Triad Guaranty Insurance Corporation (Triad) ABN AMRO Mortgage Group, Inc.	2003	40.00% 10.00% 4.00% No No
106-SFB 106-SFB	AAMBG Reinsurance, Inc.	7/16/2004 AAMBG Reinsurance, Inc. (AAMBG) 11/11/2002 AAMBG Reinsurance, Inc. (AAMBG)	Mortgage Guaranty Insurance Corporation (MGIC) ABN AMRO Mortgage Group, Inc.	2003 2002	25.00% 5.00% 5.00% No No 40.00% 10.00% 4.00% No No
106-SFB	AAMBG Reinsurance, Inc.	11/11/2002 AAMBG Reinsurance, Inc. (AAMBG) 11/11/2002 AAMBG Reinsurance, Inc. (AAMBG)	Radian Guaranty Inc, (Radian) ABN AMRO Mortgage Group, Inc. General Electric Mortgage Insurance Corporation (GEMICABN AMRO Mortgage Group, Inc.	2002	40.00% 10.00% 4.00% No No
106-SFB	AAMBG Reinsurance, Inc.	11/11/2002 AAMBG Reinsurance, Inc. (AAMBG)	United Guaranty Residential Insurance Company (UGRIC ABN AMRO Mortgage Group, Inc.	2002	40.00% 10.00% 4.00% No No
106-SFB	AAMBG Reinsurance, Inc.	11/11/2002 AAMBG Reinsurance, Inc. (AAMBG)	Repub ic Mortgage Insurance Company (RMIC) ABN AMRO Mortgage Group, Inc.	2002	40.00% 10.00% 4.00% No No
106-SFB	AAMBG Reinsurance, Inc.	11/11/2002 AAMBG Reinsurance, Inc. (AAMBG)	PMI Mortgage Insurance Company (PMI) ABN AMRO Mortgage Group, Inc.	2002	40.00% 10.00% 4.00% No No
106-SFB 106-SFB	AAMBG Reinsurance, Inc. AAMBG Reinsurance, Inc.	11/11/2002 AAMBG Reinsurance, Inc. (AAMBG) 11/11/2002 AAMBG Reinsurance, Inc. (AAMBG)	Triad Guaranty Insurance Corporation (Triad) ABN AMRO Mortgage Group, Inc. Mortgage Guaranty Insurance Corporation (MGIC) ABN AMRO Mortgage Group, Inc.	2002 2002	40.00% 10.00% 4.00% No No 40.00% 10.00% 4.00% No No
106-SFB	AAMBG Reinsurance, Inc.	11/13/2001 AAMBG Reinsurance, Inc. (AAMBG)	Republic Mortgage Insurance Company (RMIC) ABN AMRO Mortgage Group, Inc.	2001	40.00% 10.00% 4.00% No No
106-SFB	AAMBG Reinsurance, Inc.	12/15/1998 Standard Federal Bank	General Electric Mortgage Insurance Company (GEMICO AAMBG Reinsurance, Inc.	Oninion on Excess Layer Reinsurance Agreement with GEMICO	25.00% 5.00% 5.00% No No
106-SFB	AAMBG Reinsurance, Inc.	12/15/1998 Standard Federal Bank	United Guaranty Residential Insurance Company (UGC) AAMBG Reinsurance, Inc.	Oninion on Excess Layer Reinsurance Agreement with UGC	25.00% 5.00% 5.00% No No
106-SFB 106-STM	AAMBG Reinsurance, Inc. SouthTrust Mortgage Corporation	12/15/1998 Standard Federal Bank 4/26/2004 SC Financial Insurance Corporation	Repub ic Mortgage Insurance Company (Repub ic) AAMBG Reinsurance, Inc. United Guaranty Residential Insurance Company (UGRIC)	Oninion on Excess Layer Reinsurance Agreement with Republic 2004	25.00% 5.00% 5.00% No No 25.00% 5.00% 5.00% No No
106-STM	SouthTrust Mortgage Corporation	4/26/2004 SC Financial Insurance Corporation	Republic Mortgage Insurance Company (RMIC)	2004	25.00% 5.00% 5.00% No No
106-SUN	SunTrust Mortgage, Inc.	9/6/2007 Twin Rivers Insurance Company (Twin Rivers)	Genworth Mortgage Insurance Corporation (Genworth) SunTrust Mortgage, Inc. (SunTrust)	2007	40.00% 10.00% 4.00% No No
106-SUN 106-SUN	SunTrust Mortgage, Inc.	9/6/2007 Twin Rivers Insurance Company (Twin Rivers)	Mortgage Guaranty Insurance Corporation (MGIC) SunTrust Mortgage, Inc. (SunTrust)	2007	25.00% 5.00% 5.00% No No 40.00% 10.00% 4.00% No No
106-SUN 106-SUN	SunTrust Mortgage, Inc. SunTrust Mortgage, Inc.	9/6/2007 Twin Rivers Insurance Company (Twin Rivers) 9/6/2007 Twin Rivers Insurance Company (Twin Rivers)	PMI Mortgage Insurance Company (PMI) SunTrust Mortgage, Inc. (SunTrust) Radian Guaranty, Inc. (Radian) SunTrust Mortgage, Inc. (SunTrust)	2007 2007	40.00% 10.00% 4.00% No No 40.00% 10.00% 4.00% No No
106-SUN	SunTrust Mortgage, Inc.	9/6/2007 Twin Rivers Insurance Company (Twin Rivers)	Republic Mortgage Insurance Company (RMIC) SunTrust Mortgage, Inc. (SunTrust)	2007	40.00% 10.00% 4.00% No No
106-SUN	SunTrust Mortgage, Inc.	9/6/2007 Twin Rivers Insurance Company (Twin Rivers)	United Guaranty Residential Insurance Company (UGRIC SunTrust Mortgage, Inc. (SunTrust)	2007	40.00% 10.00% 4.00% No No
106-SUN 106-SUN	SunTrust Mortgage, Inc.	5/8/2006 SunTrust Mortgage, Inc. (SunTrust)	Cherokee Insurance Company (Cherokee) Radian Guaranty Inc. (Radian)	2005	40.00% 10.00% 4.00% No No 35.00% 8.00% 4.00% No No
106-SUN 106-SUN	SunTrust Mortgage, Inc. SunTrust Mortgage, Inc.	10/25/2001 Cherokee Insurance Company (Cherokee) - subsidary of SunT 10/25/2001 Cherokee Insurance Company (Cherokee) - subsidary of SunT	rust wortga sun must wortgage, Inc. (Suntrust) rust Mortga SunTrust Mortgage, Inc. (Suntrust)		35.00% 8.00% 4.00% No No 40.00% 10.00% 4.00% No No
106-SUN	SunTrust Mortgage, Inc.	4/13/2001 Cherokee Insurance Company (Cherokee) - subsidary of SunT	rust Mortga SunTrust Mortgage, Inc. (Suntrust)		35.00% 7.00% 4.00% No No
106-SUN	SunTrust Mortgage, Inc.	10/7/2000 Cherokee Insurance Company (Cherokee) - subsidary of SunT	rust Mortga Repub ic Mortgage Insurance Company (Repub ic) SunTrust Mortgage, Inc. (Suntrust)		25.00% 5.00% 5.00% No No
106-TRD 106-TRD	Triad Guaranty Insurance Corp Triad Guaranty Insurance Corp	11/29/2006 Triad Guaranty Insurance Corp. (Triad) 8/19/2005 Triad Guaranty Insurance Corp. (Triad)		DFS Structure Analysis 2004	40.00% 105.00% 35.00% No No 25.00% 5.00% 5.00% No No
106-TRD	Triad Guaranty Insurance Corp Triad Guaranty Insurance Corp	8/19/2005 Triad Guaranty Insurance Corp. (Triad) 8/19/2005 Triad Guaranty Insurance Corp. (Triad)		2004 2004	25.00% 5.00% 5.00% No No 40.00% 10.00% 4.00% No No
106-TRD	Triad Guaranty Insurance Corp	7/10/2002 Triad Guaranty Insurance Corp. (Triad)			40.00% 10.00% 4.00% No No
106-TRD	Triad Guaranty Insurance Corp	1/4/2000 Triad Guaranty Insurance Corp. (Triad)			40.00% 7.00% 2.00% No No
106-TRD	Triad Guaranty Insurance Corp	1/4/2000 Triad Guaranty Insurance Corp. (Triad)			37.50% 6.50% 2.50% No No
106-TRD 106-TRD	Triad Guaranty Insurance Corp Triad Guaranty Insurance Corp	1/4/2000 Triad Guaranty Insurance Corp. (Triad) 1/4/2000 Triad Guaranty Insurance Corp. (Triad)			35.00% 6.00% 3.00% No No 32.50% 5.50% 3.50% No No
106-TRD	Triad Guaranty Insurance Corp	1/4/2000 Triad Guaranty Insurance Corp. (Triad)			30.00% 6.00% 4.00% No No
106-TRD	Triad Guaranty Insurance Corp	1/4/2000 Triad Guaranty Insurance Corp. (Triad)			27.50% 5.50% 4.50% No No
106-TRD 106-TRD	Triad Guaranty Insurance Corp	1/4/2000 Triad Guaranty Insurance Corp. (Triad)	Occurrent de Unite Lana (Occurrent de)	Ontoine On Operative Defensioners Provide Control of the state of the	25.00% 5.00% 5.00% No No
106-TRD	Triad Guaranty Insurance Corp Triad Guaranty Insurance Corp	12/1/1999 Triad Guaranty Insurance Corp. (Triad) 12/1/1999 Triad Guaranty Insurance Corp. (Triad)	Countrywide Home Loans (Countrywide)	Opinion On Captive Reinsurance Program for Countrywide Home Loans	27.50% 5.00% 4.50% No No 25.00% 5.00% 5.00% No No
106-TRD	Triad Guaranty Insurance Corp Triad Guaranty Insurance Corp	2/12/1999 Triad Guaranty Insurance Corp. (Triad) 2/12/1999 Triad Guaranty Insurance Corp. (Triad)		Opinion On the Loan Performance Guaranty Plus Program - 25% Net Fee	25.00% 5.00% 5.00% NO NO 25.00% NA 3.00% NO NO
106-TRD	Triad Guaranty Insurance Corp	2/12/1999 Triad Guaranty Insurance Compropation (Triad's)		Opinion on the Loan Performance Guaranty Plus Program - 25% Net Fee	25.00% NA 3.00% No No
106-TRD	Triad Guaranty Insurance Corp	1/7/1999 Triad Guaranty Insurance Corp. (Triad)		Opinion On the Prime Partners Plus Captive Reinsurance Program - 25% Net Premium	25.00% NA 3.00% No No
106-TRD 106-TRD	Triad Guaranty Insurance Corp Triad Guaranty Insurance Corp	1/7/1999 Triad Guaranty Insurance Compropation (Triad's)		Opinion on the Prime Partners Plus Captive Reinsurance Program - 25% Net Premium Opinion On the Prime Partners Plus Captive Reinsurance Program - 20% Net Premium	25.00% NA 3.00% No No 20.00% NA 2.50% No No
106-TRD 106-TRD	Triad Guaranty Insurance Corp Triad Guaranty Insurance Corp	1/6/1999 Triad Guaranty Insurance Corp. (Triad) 1/6/1999 Triad Guaranty Insurance Compropation (Triad's)		Opinion On the Prime Partners Plus Captive Reinsurance Program - 20% Net Premium Opinion on the Prime Partners Plus Captive Reinsurance Program - 20% Net Premium	20.00% NA 2.50% No No 20.00% NA 2.50% No No
106-TRD	Triad Guaranty Insurance Corp	7/13/1998 Triad Guaranty Insurance Corp. (Triad)		Opinion On the Loan Performance Guaranty Plus Program	20.00% NA 2.50% No No
106-TRD	Triad Guaranty Insurance Corp	7/13/1998 Triad Guaranty Insurance Compropation (Triad's)		Opinion on the Loan Performance Guaranty Plus Program	20.00% NA 2.50% No No

2014-CFPB-0002 Document 43-T Filed 10/31/2014 Page 8 of 8

	nal Opinion Listing (Int #2):		<indicates 11-27-13<="" added="" listing="" th="" to=""><th></th><th><indicates 2013<="" added="" dec="" listing="" th="" to=""><th>Subject Matter</th><th></th><th>Negativ</th><th>ive Attorney-Clier</th></indicates></th></indicates>		<indicates 2013<="" added="" dec="" listing="" th="" to=""><th>Subject Matter</th><th></th><th>Negativ</th><th>ive Attorney-Clier</th></indicates>	Subject Matter		Negativ	ive Attorney-Clier
Client Code	Client Name	Date	Name #1	Name #2	Name #3	Book Year / Description 2012	Net Premium Layer % First 19.50% 25.00%	st Loss % Opinion 0.00% No	n? Privileged?
106-UGC	United Guaranty Corporation United Guaranty Corporation	12/22/201	11 United Guaranty Residential Insurance Company and United Guar 08 United Guaranty Residential Insurance Company and United Guar	anty Mongage Indemnity Company (UGRIC/UGWIC) anty MoBank of America Reinsurance Corporation		2012 2008	19.50% 25.00% 25.00%	4.50% No	NO
106-UGC	United Guaranty Corporation	10/28/200	08 United Guaranty Residential Insurance Company and United Guar	anty Mortgage Indemnity Company (UGRIC/UGMIC)		2008	21.00% 5.00%	5.00% No	No
06-UGC	United Guaranty Corporation	8/4/200	08 United Guaranty Residential Insurance Company and United Guar	anty Mortgage Indemnity Company (UGRIC/UGMIC)		2008	25.00% 6.00%	4.00% No	No
06-UGC	United Guaranty Corporation		08 United Guaranty Residential Insurance Company and United Guar			2008	35.00% 8.50%	4.00% No	No
06-UGC	United Guaranty Corporation		07 United Guaranty Residential Insurance Company and United Guar			2007	40.00% 10.00%	4.00% No	No
06-UGC	United Guaranty Corporation		07 United Guaranty Residential Insurance Company and United Guar			2007	40.00% 9.00%	3.50% No	No
06-UGC	United Guaranty Corporation	9/18/200	07 United Guaranty Residential Insurance Company and United Guar	anty MoCAP Re of Vermont, Inc.		2007	37.50% 10.00%	4.20% No	No
106-UGC	United Guaranty Corporation United Guaranty Corporation		07 United Guaranty Residential Insurance Company and United Guar 07 United Guaranty Residential Insurance Company and United Guar			2007 2007	35.00% 6.00% 35.00% 8.00%	3.00% No 4.00% No	No No
06-UGC	United Guaranty Corporation		7 United Guaranty Residential Insurance Company and United Guar 07 United Guaranty Residential Insurance Company and United Guar			2007	35.00% 7.00%	3.00% No	No
106-UGC	United Guaranty Corporation		7 United Guaranty Residential Insurance Company and United Guar			2007	37.00% 10.00%	4.00% No	No
106-UGC	United Guaranty Corporation		07 United Guaranty Residential Insurance Company and United Guar			2007	40.00% 10.00%	4.00% No	No
106-UGC	United Guaranty Corporation	4/3/200	07 United Guaranty Residential Insurance Company and United Guar	anty MoWM Mortgage Reinsurance Company, Inc.		2007	40.00% 10.00%	4.00% No	No
106-UGC	United Guaranty Corporation		07 United Guaranty Residential Insurance Company and United Guar			2007	25.00% 5.00%	5.00% No	No
106-UGC	United Guaranty Corporation	3/15/200	07 United Guaranty Residential Insurance Company and United Guar	anty Mortgage Indemnity Company (UGRIC/UGMIC)		2007	25.00% 5.00%	5.00% No	No
106-UGC	United Guaranty Corporation		07 United Guaranty Residential Insurance Company and United Guar			2006	40.00% 10.00%	3.25% No	No
106-UGC 106-UGC	United Guaranty Corporation United Guaranty Corporation		07 United Guaranty Residential Insurance Company and United Guar			2006	40.00% 10.00% 40.00% 10.00%	5.25% No 5.00% No	No No
106-UGC	United Guaranty Corporation		07 United Guaranty Residential Insurance Company and United Guar 07 United Guaranty Residential Insurance Company of North Carolina		United Guaranty Corporation	2006	40.00% 10.00% 42.50% 50.00%	0.00% No	NO
106-UGC	United Guaranty Corporation	12/11/200	6 United Guaranty Residential Insurance Company of North Carolina 6 United Guaranty Residential Insurance Company of North Carolina	(UGC) National City Mortgage Insurance Company, Inc.	United Buaranty Corporation	2006	42.50% 50.00%	3.50% No	No
106-UGC	United Guaranty Corporation	5/2/200	06 United Guaranty Residential Insurance Company of North Carolina 06 United Guaranty Residential Insurance Company of North Carolina	(UGC) National City Mongage Insurance Company, Inc.		Second Lien Program	44.00% 50.00%	0.00% No	No
106-UGC	United Guaranty Corporation		05 United Guaranty Residential Insurance Company of North Carolina			2004	25.00% 4.50%	4.00% No	No
106-UGC	United Guaranty Corporation	3/18/200	05 United Guaranty Residential Insurance Company of North Carolina	a (UGC) Banc One Private Mortgage Insurance Company, Inc.		2004	42.00% 50.00%	0.00% No	No
106-UGC	United Guaranty Corporation	11/10/200	04 United Guaranty Residential Insurance Company of North Carolina	a (UGC) Myers Park Mortgage		2004	25.00% 4.50%	4.00% No	No
106-UGC	United Guaranty Corporation	11/10/200	04 United Guaranty Residential Insurance Company of North Carolina	a (UGC) Bank of America Reinsurance Corporation		2004	40.00% 9.00%	3.50% No	No
106-UGC	United Guaranty Corporation	8/14/200	D3 United Guaranty Corporation (UGC)	First Union		2003	25.00% 42.30%	40.35% No	No
106-UGC	United Guaranty Corporation		03 United Guaranty Corporation (UGC)			2002	40.00% 9.00%	2.00% No	No
106-UGC 106-UGC	United Guaranty Corporation		03 United Guaranty Corporation (UGC) 02 United Guaranty Corporation (UGC)			2002 2002	40.00% 10.00% 40.00% 10.00%	4.00% No 4.00% No	No
106-UGC 106-UGC	United Guaranty Corporation United Guaranty Corporation		J2 United Guaranty Corporation (UGC) 22 United Guaranty Corporation (UGC)			2002 2002	40.00% 10.00% 40.00% 12.00%	4.00% No 3.00% No	No No
106-UGC	United Guaranty Corporation United Guaranty Corporation		22 United Guaranty Corporation (UGC)			2002	40.00% 12.00% 37.50% 10.00%	4.20% No	No
106-UGC	United Guaranty Corporation		1 United Guaranty Residential Insurance Corporation (UGC)	Citimortgage, Inc. (Citimortgage)			25.00% 5.00%	5.00% No	No
106-UGC	United Guaranty Corporation	11/12/200	01 United Guaranty Residential Insurance Corporation (UGC)	Regions Bank (Regions)			21.675% 25.00%	0.00% No	No
106-UGC	United Guaranty Corporation	11/5/200	01 United Guaranty Residential Insurance Corporation (UGC)	Wells Fargo Home Mortgage (Wells Fargo)	North Star (Well Fargo's Captive Mortgage Reinsurance Subsidiary		37.50% 10.00%	3.70% No	No
106-UGC	United Guaranty Corporation		01 United Guaranty Residential Insurance Corporation (UGC)	Waterfield Reinsurance Corporation (Waterfield)			25.00% 5.00%	5.00% No	No
106-UGC	United Guaranty Corporation		01 United Guaranty Residential Insurance Corporation (UGC)	Irwin Mortgage Company (Irwin)			25.00% 5.00%	5.00% No	No
106-UGC	United Guaranty Corporation		01 United Guaranty Corporation (UGC)	United Guaranty Residential Insurance Company (UG			25.00% 5.00%	5.00% No	No
106-UGC 106-UGC	United Guaranty Corporation United Guaranty Corporation		01 United Guaranty Corporation (UGC) 01 United Guaranty Corporation (UGC)	United Guaranty Residential Insurance Company (UG United Guaranty Partners Insurance Company	Sponsored Cell Captive		25.00% 5.00% 25.00% 5.00%	5.00% No 5.00% No	No
106-UGC	United Guaranty Corporation United Guaranty Corporation		1 United Guaranty Corporation (UGC) 11 United Guaranty Corporation (UGC)	United Guaranty Partners Insurance Company	Sponsored Cell Captive		25.00% 5.00% 35.00% 8.00%	4.00% No	No
106-UGC	United Guaranty Corporation	3/27/200	1 United Guaranty Corporation (OGC)	Cendant Mortgage Services Corporation (Cendant)			40.00% 10.00%	4.00% No	No
106-UGC	United Guaranty Corporation		1 United Guaranty Corporation (UGC)	Stratford Mortgage (Stratford)			22.50% 3.50%	4.50% No	No
106-UGC	United Guaranty Corporation	3/9/200	01 United Guaranty Residential Insurance Corporation (UGC)	Citimortgage, Inc. (Citimortgage)			25.00% 5.00%	5.00% No	No
106-UGC	United Guaranty Corporation	3/9/200	01 United Guaranty Residential Insurance Corporation (UGC)	Wells Fargo Home Mortgage (Wells Fargo)			35.00% 7.00%	3.80% No	No
106-UGC	United Guaranty Corporation	12/22/199	99 United Guaranty Corporation (UGC)				25.00% 5.00%	5.00% No	No
106-UGC	United Guaranty Corporation		99 United Guaranty Corporation (UGC)				25.00% 5.00%	5.00% No	No
106-UGC	United Guaranty Corporation		99 United Guaranty Corporation (UGC)				25.00% 5.00%	5.00% No	No
106-UGC 106-UGC	United Guaranty Corporation United Guaranty Corporation		99 United Guaranty Corporation (UGC) 99 United Guaranty Corporation (UGC)				25.00% 5.00% 36.45% 10.00%	5.00% No 4.00% No	No No
106-UGC	United Guaranty Corporation		99 United Guaranty Corporation (UGC) 99 United Guaranty Corporation (UGC)				36.45% 10.00% 36.45% 10.00%	4.00% No 4.00% No	No
106-UGC	United Guaranty Corporation	12/29/199	38 United Guaranty Corporation (UGC)				36.45% 10.00%	4.00% No	No
106-WMU	Washington Mutual	5/15/200	09 Washington Mutual, Inc. (WaMu)	WM Mortgage Reinsurance Company, Inc. (WM Re)	Genworth Mortgage Insurance Corporation (Genworth)	2007	40.00% 10.00%	4.00% No	No
106-WMU	Washington Mutual		09 Washington Mutual, Inc. (WaMu)	WM Mortgage Reinsurance Company, Inc. (WM Re)	Mortgage Guaranty Insurance Corporation (MGIC)	2007	40.00% 10.00%	4.00% No	No
106-WMU	Washington Mutual		09 Washington Mutual, Inc. (WaMu)	WM Mortgage Reinsurance Company, Inc. (WM Re)	PMI Mortgage Insurance Co. (PMI)	2007	40.00% 10.00%	4.00% No	No
106-WMU	Washington Mutual		09 Washington Mutual, Inc. (WaMu)	WM Mortgage Reinsurance Company, Inc. (WM Re)	Radian Guaranty Inc. (Radian)	2007	40.00% 10.00%	4.00% No	No
106-WMU	Washington Mutual		09 Washington Mutual, Inc. (WaMu)	WM Mortgage Reinsurance Company, Inc. (WM Re)	Repub ic Mortgage Insurance Company (RMIC)	2007	40.00% 10.00%	4.00% No	No
106-WMU	Washington Mutual	5/15/200	09 Washington Mutual, Inc. (WaMu)	WM Mortgage Reinsurance Company, Inc. (WM Re)	Triad Guaranty Insurance Corporation (TGIC)	2007	40.00% 10.00%	4.00% No	No
106-WMU 106-WMU	Washington Mutual	5/15/200	09 Washington Mutual, Inc. (WaMu)	WM Mortgage Reinsurance Company, Inc. (WM Re)	United Guaranty Residential Insurance Company (UGRIC)	2007	40.00% 10.00% 40.00% 10.00%	4.00% No 4.00% No	No No
106-WMU 106-WMU	Washington Mutual Washington Mutual		08 Washington Mutual, Inc. (WaMu) 08 Washington Mutual, Inc. (WaMu)	WM Mortgage Reinsurance Company, Inc. (WM Re) WM Mortgage Reinsurance Company, Inc. (WM Re)	Genworth Mortgage Insurance Corporation (Genworth) Mortgage Guaranty Insurance Corporation (MGIC)	2006 2006	40.00% 10.00% 40.00% 10.00%	4.00% No 4.00% No	No
106-WMU	Washington Mutual		08 Washington Mutual, Inc. (WaMu) 08 Washington Mutual, Inc. (WaMu)	WM Mortgage Reinsurance Company, Inc. (WM Re) WM Mortgage Reinsurance Company, Inc. (WM Re)	PMI Mortgage Insurance Corporation (MGIC)	2006	40.00% 10.00%	4.00% No 4.00% No	No
106-WMU	Washington Mutual		08 Washington Mutual, Inc. (WaMu)	WM Mortgage Reinsurance Company, Inc. (WM Re)	Radian Guaranty Inc. (Radian)	2006	40.00% 10.00%	4.00% No	No
106-WMU	Washington Mutual	4/21/200	08 Washington Mutual, Inc. (WaMu)	WM Mortgage Reinsurance Company, Inc. (WM Re)	Repub ic Mortgage Insurance Company (RMIC)	2006	40.00% 10.00%	4.00% No	No
106-WMU	Washington Mutual	4/21/200	08 Washington Mutual, Inc. (WaMu)	WM Mortgage Reinsurance Company, Inc. (WM Re)	Triad Guaranty Insurance Corporation (TGIC)	2006	40.00% 10.00%	4.00% No	No
106-WMU	Washington Mutual	4/21/200	08 Washington Mutual, Inc. (WaMu)	WM Mortgage Reinsurance Company, Inc. (WM Re)	United Guaranty Residential Insurance Company (UGRIC)	2006	40.00% 10.00%	4.00% No	No
106-WMU	Washington Mutual		07 Washington Mutual, Inc. (WaMu)	WM Mortgage Reinsurance Company, Inc. (WM Re)	Mortgage Guaranty Insurance Corporation (MGIC)	2005	40.00% 10.00%	4.00% No	No
106-WMU	Washington Mutual		07 Washington Mutual, Inc. (WaMu)	WM Mortgage Reinsurance Company, Inc. (WM Re)	PMI Mortgage Insurance Co. (PMI)	2005	40.00% 10.00%	4.00% No	No
106-WMU 106-WMU	Washington Mutual		07 Washington Mutual, Inc. (WaMu)	WM Mortgage Reinsurance Company, Inc. (WM Re)	Radian Guaranty Inc. (Radian)	2005	40.00% 10.00% 40.00% 10.00%	4.00% No 4.00% No	No No
106-WMU 106-WMU	Washington Mutual Washington Mutual	4/30/200	07 Washington Mutual, Inc. (WaMu) 07 Washington Mutual, Inc. (WaMu)	WM Mortgage Reinsurance Company, Inc. (WM Re) WM Mortgage Reinsurance Company, Inc. (WM Re)	Repub ic Mortgage Insurance Company (RMIC) Triad Guaranty Insurance Corporation (TGIC)	2005 2005	40.00% 10.00% 40.00% 10.00%	4.00% No 4.00% No	No
106-WMU	Washington Mutual		07 Washington Mutual, Inc. (WaMu) 07 Washington Mutual. Inc. (WaMu)	WM Mortgage Reinsurance Company, Inc. (WM Re) WM Mortgage Reinsurance Company, Inc. (WM Re)	United Guaranty Residential Insurance Company (UGRIC)	2005	40.00% 10.00%	4.00% No 4.00% No	No
106-WMU	Washington Mutual		07 Washington Mutual, Inc. (WaMu)	WM Mortgage Reinsurance Company, Inc. (WM Re)	Genworth Mortgage Insurance Corporation (Genworth)	2005	40.00% 10.00%	4.00% No	No
106-WMU	Washington Mutual		06 Washington Mutual, Inc. (WaMu)	WM Mortgage Reinsurance Company, Inc. (WM Re)	Genworth Mortgage Insurance Corporation (Genworth)	2004	40.00% 10.00%	4.00% No	No
106-WMU	Washington Mutual		06 Washington Mutual, Inc. (WaMu)	WM Mortgage Reinsurance Company, Inc. (WM Re)	Mortgage Guaranty Insurance Corporation (MGIC)	2004	25.00% 5.00%	5.00% No	No
106-WMU	Washington Mutual	7/21/200	06 Washington Mutual, Inc. (WaMu)	WM Mortgage Reinsurance Company, Inc. (WM Re)	PMI Mortgage Insurance Co. (PMI)	2004	40.00% 10.00%	4.00% No	No
06-WMU	Washington Mutual	7/21/200	06 Washington Mutual, Inc. (WaMu)	WM Mortgage Reinsurance Company, Inc. (WM Re)	Radian Guaranty Inc. (Radian)	2004	40.00% 10.00%	4.00% No	No
106-WMU	Washington Mutual	7/21/200	06 Washington Mutual, Inc. (WaMu)	WM Mortgage Reinsurance Company, Inc. (WM Re)	Repub ic Mortgage Insurance Company (RMIC)	2004	40.00% 10.00%	4.00% No	No
106-WMU 106-WMU	Washington Mutual		06 Washington Mutual, Inc. (WaMu) 06 Washington Mutual, Inc. (WaMu)	WM Mortgage Reinsurance Company, Inc. (WM Re)	Triad Guaranty Insurance Corporation (TGIC) United Guaranty Residential Insurance Company (UGRIC)	2004	40.00% 10.00% 40.00% 10.00%	4.00% No 4.00% No	No
106-WMU 106-WMU	Washington Mutual			WM Mortgage Reinsurance Company, Inc. (WM Re)		2004 2004	40.00% 10.00% 40.00% 9.00%	4.00% No 3.00% No	No No
106-WMU	Washington Mutual Washington Mutual	1/31/200	05 Washington Mutual, Inc. (WaMu) 05 Washington Mutual, Inc. (WaMu)	WM Mortgage Reinsurance Company, Inc. (WM Re) WM Mortgage Reinsurance Company, Inc. (WM Re)	Genworth Mortgage Insurance Corporation (Genworth) Repub ic Mortgage Insurance Company (RMIC)	2004 2003	40.00% 9.00% 40.00% 10.00%	3.00% No 4.00% No	NO NO
106-WMU	Washington Mutual		04 Washington Mutual, Inc. (WaMu)	WM Mortgage Reinsurance Company, Inc. (WM Re) WM Mortgage Reinsurance Company, Inc. (WM Re)	United Guaranty Residential Insurance Company (UGRIC)	2003	40.00% 10.00%	4.00% No	No
106-WMU	Washington Mutual		04 Washington Mutual, Inc. (WaMu)	WM Mortgage Reinsurance Company, Inc. (WM Re)	Mortgage Guaranty Insurance Corporation (MGIC)	2003	25.00% 5.00%	5.00% No	No
106-WMU	Washington Mutual		04 Washington Mutual, Inc. (WaMu)	WM Mortgage Reinsurance Company, Inc. (WM Re)	Genworth Mortgage Insurance Corporation (Genworth)	2003	40.00% 10.00%	4.00% No	No
06-WMU	Washington Mutual	10/21/200	04 Washington Mutual, Inc. (WaMu)	WM Mortgage Reinsurance Company, Inc. (WM Re)	PMI Mortgage Insurance Co. (PMI)	2003	40.00% 10.00%	4.00% No	No
106-WMU	Washington Mutual		04 Washington Mutual, Inc. (WaMu)	WM Mortgage Reinsurance Company, Inc. (WM Re)	Radian Guaranty Inc. (Radian)	2003	40.00% 10.00%	4.00% No	No
							40.00% 10.00%	4.00% No	No
06-WMU 06-WMU	Washington Mutual Washington Mutual		04 Washington Mutual, Inc. (WaMu) 00 Letter of Transm ttal for a "analysis of the proposed 25% net premi	WM Mortgage Reinsurance Company, Inc. (WM Re)	Triad Guaranty Insurance Corporation (TGIC)	2003	40.0076 10.0076	4.0070110	110

EXHIBIT U



Milliman home Contact Info E-mail us

Captive Insurance

Captive Insurance

Home

About Us

Captive FAQs

Joining an Association Captive

Forming a Single Parent Captive

Art cle Index

More Milliman Sites

Milliman Inc. MG-ALFA

Care Gu delines

Back to Art cle Index

Using a Bank Captive Subsidiary To Reinsure Mortgage Insurance

In the past year a number of banks and other mortgage lenders have set up captive reinsurance companies. Eight have been set up in Vermont, the leading US captive domicile. Several other lenders are currently evaluating the feasibility of establishing mortgage insurance captives.

Why the recent activity? Mortgage insurance has been profitable for the past several years. Lenders, who essentially produce the business for the mortgage insurers, have been seeking ways to share in these profits. Mortgage insurers are prohib ted from making payments (such as sales commiss ons) to lenders by the Real Estate Settlement Procedures Act ("RESPA"). Also, lenders are generally prohib ted from underwriting the insurance directly in house. However, in October, 1996, the Office of the Comptroller of the Currency ("OCC") cleared the way for banks to assume risk, via captive reinsurance subsidiaries, on mortgage loans originated or purchased by the bank.

Banks and other mortgage lenders generally require mortgage insurance on loans where the borrower's down payment is less than 20% of the property value. Trad t onally, lenders purchase the mortgage insurance from a third-party insurer and charge the premium back to the borrower. Now, a lender can set up a captive reinsurance subs diary to assume a portion of the premium (and a portion of the risk) on loans t originates.

In general, a mortgage captive program works as follows:

The lender forms a subsidiary company licensed to reinsure mortgage insurance. The subsidiary, called a captive, reinsures the lender's mortgage insurer. The captive must meet the capital requirements of the l censing domicile and the primary mortgage insurer. Generally, the mortgage insurer also requires the captive to maintain a trust account where funds are held to pay for future claims. Cap tal and trust fund requirements are commensurate with the risk assumed by the captive. The lender originates loans, which are insured as usual by the primary mortgage insurer. The captive assumes a portion of the premium levels are 15% to 20% of the total premium). The captive is then responsible for certain losses as defined by the contract. Typ cally, an aggregate excess approach is used, where the captive is responsible for losses w thin a certain tier.

For example, on a \$1 bill on block of loans, the expected (average) losses might be \$10 million. The captive might cover losses in the tier from \$15\$ mill on to \$22.5 million (i.e., maximum losses of \$7.5 mill on). Over the ten-year term of a reinsurance contract covering this block of loans, the captive might collect \$5 mill on in premium.

As in this example, the captive's coverage tier is usually set above the level of expected losses. However, the captive is usually exposed to some risk of loss in order for the program to qualify as reinsurance under financial accounting standards.

as reinsurance under financial accounting standards. In the example above, the captive's exposure on one loan origination year is capped at \$7.5 million. Generally, the captive's total exposure across all loan origination years also is capped by an aggregate limit (e.g., based on funds available in the trust account). If actual losses develop to the expected level, the above arrangement, from the lender's perspective, is financially equivalent to receiving a commission or prof t sharing equal to a percentage of premium, less any administrative expenses incurred to set up and operate the captive. However, there is risk involved as actual long-term results are uncertain.

It typically takes from two to four months for a captive program to be licensed and begin operat ons. Certain domiciles are conducive to forming a captive, due to their regulatory environment and service provider infrastructure. Formation costs can vary from \$25,000 to \$50,000 or more. Annual operating costs typically are in the \$25,000 to \$50,000 range.

We expect that there will more of these captive mortgage reinsurance companies formed in the future.

By: Timothy J. Cremin Milliman, Inc. 289 Edgewater Drive Wakefield, MA 01880 Telephone: (781) 213 - 6200 Fax: (781) 213-6201 E-mail: tim.cremin@milliman.com

Contact our webmaster if you experience website problems or broken links

EXHIBIT V

2014-CFPB-0002 Document 43-V Filed 10/31/2014 Page 2 of 3

0	
From:	Rosenthal, Sam (MBS) [Sam.Rosenthal@mortgagefamily.com]
Sent:	8/13/2009 4:00:54 PM
To:	Bahr, Alan [Alan.Bahr@cmgmi.com]; Kinkler, Fred [Fred.Kinkler@mortgagefamily.com]
CC:	Dillon, Joe [Joe.Dillon@cmgmi.com]; Berkowitz, Mark [Mark.Berkowitz@cmgmi.com]; Hunter,Jeffrey
	[jeffrey.hunter@pmigroup.com]
Subject:	RE: CMG Mortgage Insurance Co Electronic Payment Notification

Hi Alan - thank you for the response. We will forward some signed documents shortly. Thanks. Sam

-----Original Message-----

From: Bahr, Alan [mailto:Alan.Bahr@cmgmi.com]

Sent: Thursday, August 13, 2009 11:56 AM Eastern Standard Time

To: Rosenthal, Sam (MBS)

Cc: Dillon, Joe; Berkowitz, Mark; Hunter, Jeffrey

Subject: RE: CMG Mortgage Insurance Co. - Electronic Payment Notification

Hi, Sam:

Message

I called your office this morning and learned that you'll be on vacation until Tuesday. I hope you're having an enjoyable time.

While we understand the economics behind PHH's choice not to fund the Atrium trust deficiency and concur that commutation of the captive is the resulting next step, I must express CMG MI's deep disappointment in the decision. We had anticipated a resolution that would support the integrity of the structure in place. That being said, our legal people have looked at the commutation document you drafted and we've agreed to execute it. Perhaps you can begin the process by sending us two signed copies?

Thanks for your assistance in this matter.

Alan

From: Rosenthal, Sam (MBS) [mailto:Sam.Rosenthal@mortgagefamily.com] Sent: Wednesday, August 12, 2009 7:40 AM To: Bahr, Alan Subject: FW: CMG Mortgage Insurance Co. - Electronic Payment Notification

Hi Alan - how are we doing on the commutation agreement?

-----Original Message-----From: era@pmigroup.com [mailto:era@pmigroup.com] Sent: Tue 8/11/2009 6:33 PM To: Rosenthal, Sam (MBS); era@pmigroup.com Subject: CMG Mortgage Insurance Co. - Electronic Payment Notification

ELECTRONIC PAYMENT INFORMATION

Date: 08-11-09

Dear: ATRIUM/CMG MORTGAGE INS. COM

From: CMG Mortgage Insurance Co.

The following payment has been processed by accounts payable and the funds will be available in your account 2 business days after the date of this remittance advice.

Invoice Date: 06-30-09 Invoice Number: 8900267674/063009 Amount: 00000297379.44 Description: 2Q09 PREM CESS PHH MORT CORP

If you have any questions concerning this payment, please respond to this e-mail.

Thank You.

This email message, including all attachments, is for the sole use of the intended recipient(s). If you are not the intended recipient, you may not use, disclose, copy, or disseminate this information. If you have received this communication in error, please contact the sender immediately, and then delete or destroy the material in its entirety.

EXHIBIT W

UNITED STATES DISTRICT COURT SOUTHERN DISTRICT OF FLORIDA

CASE NO.: 1:13-cv-21189-KMW (Williams)

CONSUMER FINANCIAL PROTECTION BUREAU,

Plaintiff,

v.

UNITED GUARANTY CORPORATION,

Defendant.

_____/

FINAL CONSENT JUDGMENT AND ORDER

Plaintiff, the Consumer Financial Protection Bureau ("CFPB" or "Bureau"), has filed a Complaint for Permanent Injunction and Other Relief (the "Complaint"), pursuant to Section 1054 of the Consumer Financial Protection Act of 2010 ("CFPA"), 12 U.S.C. § 5564, and Sections 8 and 16 of the Real Estate Settlement Procedures Act ("RESPA"), 12 U.S.C. §§ 2607, 2614.

The Complaint alleges that defendant United Guaranty Corporation ("United Guaranty" or "Defendant") has violated Section 8 of the Real Estate Settlement Procedures Act ("RESPA"), 12 U.S.C. § 2607.

The parties, by and through their respective counsel, have agreed to entry of this Proposed Final Consent Judgment and Order ("Order") by this Court, without trial or adjudication of any issue of fact or law, to settle and resolve all matters of dispute arising from

Case 1:13-cv-21189-KMW Document 5 Entered on FLSD Docket 04/08/2013 Page 2 of 15 2014-CFPB-0002 Document 43-W Filed 10/31/2014 Page 3 of 16

the conduct alleged in the Complaint. Defendant waives all rights to seek judicial review or otherwise challenge or contest the validity of this Order, and Defendant waives any right that may arise under the Equal Access to Justice Act, 28 U.S.C. § 2412. Defendant has waived service of the Summons and Complaint.

The parties having requested the Court to enter this Order, it is therefore ORDERED, ADJUDGED, and DECREED as follows:

FINDINGS

1. This Court has jurisdiction of the subject matter of this case and has jurisdiction over Defendant. Venue in this District is proper.

2. The Complaint states a claim upon which relief may be granted under Section 8 of RESPA, 12 U.S.C. § 2607, and Sections 1054 and 1055 of the CFPA, 12 U.S.C. §§ 5564 and 5565.

3. The Bureau and United Guaranty stipulate and agree to entry of this Order, without trial or final adjudication of any issue of fact or law, to settle and resolve all matters in dispute arising from the conduct of the Defendant alleged in the Complaint to the date of entry of this Order. This settlement does not settle or resolve any matters not alleged in the Complaint. United Guaranty has consented to entry of this Order without admitting or denying any of the allegations set forth in the Complaint.

4. The parties intend that this Order a) not be an adjudication of any fact or legal conclusion, and b) not have any preclusive effect in any other action or proceeding. By agreeing

Case 1:13-cv-21189-KMW Document 5 Entered on FLSD Docket 04/08/2013 Page 3 of 15 2014-CFPB-0002 Document 43-W Filed 10/31/2014 Page 4 of 16

to the entry of this Order, United Guaranty is not making any evidentiary admissions of liability for the specific practices alleged in the Complaint.

5. The relief provided in this Order is appropriate and available pursuant to Sections 1054 and 1055 of the CFPA, 12 U.S.C. §§ 5564 and 5565, and Sections 8 and 16 of RESPA, 12 U.S.C. §§ 2607 and 2614.

6. Entry of this Order is in the public interest.

DEFINITIONS

For the purpose of this Order:

A. "Captive Mortgage Reinsurance Arrangement" shall refer to any contract, agreement, or other business arrangement to which United Guaranty is or was a party, pursuant to which a Lender or Lender affiliate reinsures any portion of mortgage insurance provided by United Guaranty on any federally related mortgage loan, as defined by RESPA and its implementing regulations, in exchange for a percentage of premiums paid for that mortgage insurance coverage, and any actions necessitated by, attendant or ancillary to the execution of such an agreement and its provisions, including but not limited to (1) the referral of borrowers to United Guaranty in connection with loans originated by Lenders, (2) the creation or operation of one or more Lender affiliates to provide reinsurance services to United Guaranty or other mortgage insurance providers, (3) the receipt by or through such Lender affiliate or affiliates of some portion of the premiums paid by borrowers to United Guaranty or other forms of payment in connection with such loans, and (4) any other services provided pursuant to such an agreement.

3

Case 1:13-cv-21189-KMW Document 5 Entered on FLSD Docket 04/08/2013 Page 4 of 15 2014-CFPB-0002 Document 43-W Filed 10/31/2014 Page 5 of 16

B. The "Company" or "United Guaranty" means United Guaranty Corporation and its successors and assigns, by whatever names they might be known.

C. "Captive Trust" means any trust used in connection with a Captive Mortgage Reinsurance Arrangement to which United Guaranty is a party, including any accounts, funds, or property held in the name of such trust.

D. "Lender(s)" means any and all entities that offer or provide residential mortgage loans.

E. "Captive Reinsurer" means any Lender or affiliate thereof that reinsures mortgage insurance pursuant to a Captive Mortgage Reinsurance Arrangement.

<u>ORDER</u>

I. PROHIBITED CONDUCT

IT IS THEREFORE ORDERED THAT that United Guaranty, its affiliates, officers, agents, representatives, and employees, and all other persons or entities in active concert or participation with it who receive actual notice of this Order by personal service or otherwise, directly or through any corporation, subsidiary, division, or other device, are hereby permanently restrained and enjoined from:

A. Except as otherwise expressly provided herein, participating in any Captive Mortgage Reinsurance Arrangement ("Arrangement") for a period of ten years from the date of entry of this Order, by:

- 1. Entering into any such new Arrangement;
- Revising, or agreeing to revise, including by failing to object upon being given notice, any existing Arrangement without the prior written consent of the Bureau,

Case 1:13-cv-21189-KMW Document 5 Entered on FLSD Docket 04/08/2013 Page 5 of 15 2014-CFPB-0002 Document 43-W Filed 10/31/2014 Page 6 of 16

except that such consent shall not be necessary in the case of purely ministerial or clerical changes, provided that the Bureau is given a copy of all documents reflecting any such changes no fewer than thirty (30) days before they take effect; or

 Obtaining reinsurance from a Captive Reinsurer on any new mortgage transactions after the date of entry of this Order.

Nothing in this Order shall be construed, however, as preventing the ceding of premiums on policies originated as of, and subject to Arrangements already in existence as of, the date of entry of this Order.

B. Giving any thing of value to any person pursuant to an agreement that mortgage insurance business shall be referred by such person to United Guaranty, in violation of Section 8 of RESPA, 12 U.S.C. § 2607, and its implementing regulations.

C. Failing to comply with any provision of RESPA, 12 U.S.C. § 2601 *et seq.*, and its implementing regulations.

IT IS FURTHER ORDERED THAT United Guaranty, its affiliates, officers, agents, servants, representatives, and employees, and all persons in active concert or participation with it who receive actual notice of this Order by personal service or otherwise, will:

D. Relinquish to the CFPB any and all rights possessed by United Guaranty to receive, claim, or utilize any funds held in any Captive Trust pursuant to any existing Captive Mortgage Reinsurance Arrangement, except for the purpose of reimbursing United Guaranty for reinsurance claims that have accrued or will accrue under the terms of any Captive Mortgage Reinsurance Arrangement; for the purpose of obtaining reinsurance credit against loss reserves;

or for the purpose of paying United Guaranty ceding commissions due under any such Arrangement in force as of the date of entry of this Order.

IT IS FURTHER ORDERED THAT United Guaranty, its officers, agents, servants, and employees, hereby waive any and all claims or defenses of United Guaranty to resist enforcement of or monitoring for compliance with this Order on the ground that the CFPB lacks authority to undertake such enforcement or monitoring.

II. CIVIL MONEY PENALTY

IT IS FURTHER ORDERED that by reason of the alleged violations of law or regulations as set forth in the Complaint, and after taking into account the appropriateness of the penalty with respect to the financial resources and good faith of United Guaranty, the gravity of the conduct by United Guaranty, the severity of the risks to and losses of consumers, the history of previous conduct by United Guaranty, and such other matters as justice may require, pursuant to section 1055(c) of the CFPA, 12 U.S.C. § 5565(c): United Guaranty shall pay a total civil money penalty of \$4,500,000 to the CFPB within thirty (30) days after the date of entry of this Order, in accordance with section 1017(d) of the CFPA, 12 U.S.C. § 5497(d), as directed by the CFPB. United Guaranty shall pay such civil money penalty itself, and is prohibited from seeking or accepting indemnification from such payment from any third party.

III. NOTIFICATION AND REPORTING REQUIREMENTS

A. CIVIL INVESTIGATIVE DEMANDS

IT IS FURTHER ORDERED that, in connection with any Civil Investigative Demand ("CID") or subpoena issued in any investigation, enforcement action, or civil action of the Bureau related to or associated with the transactions or the occurrences that are the subject of the Complaint, United Guaranty shall respond on an expedited basis to any such CID or subpoena.

B. DATA

IT IS FURTHER ORDERED that, to facilitate consumer redress, United Guaranty shall provide the Bureau or its designated agent, within thirty (30) calendar days after receiving a written request by the Bureau or its designated agent, with all information reasonably required to administer payment of any funds pursuant to Section 1017(d) of the CFPA. United Guaranty shall provide a complete electronically stored data set in a compatible format (as reasonably determined by the Bureau or its agent).

C. COMPLIANCE MONITORING

IT IS FURTHER ORDERED that, for the purposes of monitoring compliance with this Order:

- Within thirty (30) days of receipt of written notice from the CFPB, United Guaranty shall submit written reports, sworn to under penalty of perjury; produce documents for inspection and copying in the form and format by which they are maintained by United Guaranty; and make available a designated representative of United Guaranty to appear for deposition.
- 2. In addition, the CFPB is authorized to use any or all lawful means to monitor compliance with this Order, including, but not limited to, obtaining documents,

Case 1:13-cv-21189-KMW Document 5 Entered on FLSD Docket 04/08/2013 Page 8 of 15 2014-CFPB-0002 Document 43-W Filed 10/31/2014 Page 9 of 16

information, answers to questions, or sworn testimony from any person without further leave of the Court, and using any of the procedures available to the CFPB pursuant to the provisions of Section 1052 of the CFPA.

3. United Guaranty shall permit the CFPB to interview any employer, consultant, independent contractor, representative, agent, or employee who has agreed to such an interview, relating in any way to any conduct subject to this Order. The interview shall occur at a mutually agreeable time and place and the person interviewed may have counsel present upon their request.

D. COMPLIANCE REPORTING

IT IS FURTHER ORDERED that for the purpose of assessing United Guaranty's compliance with this Order:

1. For a period of four (4) years from the date of entry of this Order, United Guaranty shall notify the CFPB of any changes in corporate structure that may affect compliance obligations arising under this Order, including but not limited to a dissolution, assignment, sale, merger, or other action that would result in the emergence of a successor entity; the creation or dissolution of a subsidiary, parent, or affiliate that engages in any acts or practices subject to this Order, expressly to include, without limitation, the sale of private mortgage insurance; the filing of a bankruptcy petition; or a change in the corporate name or address, at least thirty (30) days prior to such change, *provided that*, with respect to any proposed change in the corporation about which United Guaranty learns less than thirty (30) days prior to the date such action is to take place, United Guaranty shall notify the CFPB as soon as it is practicable after obtaining such knowledge.

Case 1:13-cv-21189-KMW Document 5 Entered on FLSD Docket 04/08/2013 Page 9 of 15 2014-CFPB-0002 Document 43-W Filed 10/31/2014 Page 10 of 16

- 2. One-hundred eighty (180) days after the date of entry of this Order and annually on this date until such time as each and every one of the Captive Trusts are terminated, ended, or otherwise closed, United Guaranty shall provide a written report to the CFPB, sworn to under penalty of perjury, setting forth in detail the manner and form in which it has complied and is complying with this Order since entry of this Order, or during the most recent annual period, as appropriate. This report shall include, but not be limited to:
 - a) The balance of all funds held in any Captive Trust;
 - b) The amount of all payments, funds, or other disbursements received by United Guaranty during the preceding year (or, in the case of the first such report, six months) pursuant to any existing Captive Mortgage Reinsurance Arrangement for the purpose of reimbursement for reinsurance claims;
 - c) The amount of all payments, funds, or other disbursements that United Guaranty projects or anticipates it may claim within the subsequent year pursuant to any existing Captive Mortgage Reinsurance Arrangement for the purpose of reimbursement for reinsurance claims;
 - d) Confirmation that United Guaranty has exercised for the benefit of the CFPB any and all rights, if any, previously possessed by it under any Captive Mortgage Reinsurance Arrangement to obtain any other funds held within any Captive Trust, other than funds held within a Captive Trust for any purpose permitted in Section I.D above, notified all parties to the Captive Mortgage Reinsurance Arrangement that it has relinquished any continuing rights over

9

such funds to the CFPB, and the amount of any such funds obtained and delivered to the CFPB;

- e) The amount of all payments, funds, or other disbursement paid or ceded by United Guaranty pursuant to any existing Captive Mortgage Reinsurance Arrangement;
- f) The amount of all payments, funds, or other disbursements that United
 Guaranty projects or anticipates it may pay or cede within the subsequent year
 pursuant to any existing Captive Mortgage Reinsurance Arrangement;
- g) Any changes required to be reported under subparagraph 1 of this Section; and
- h) A copy of each acknowledgement of receipt of this Order, obtained pursuant to Section V of this Order.
- 3. For a period of ten (10) years from the date of entry of this Order, beginning one year from the date of entry of this Order, and each year thereafter, United Guaranty shall certify in writing to the CFPB that, since the date of entry of this Order, United Guaranty has complied with subsection A of Section I of this Order.
- 4. For the purposes of this Order, United Guaranty shall, unless otherwise directed by the CFPB's authorized representatives, mail all written notification to the CFPB via Federal Express, to:

Consumer Financial Protection Bureau ATTENTION: Enforcement Director 1700 G Street NW Washington, D.C. 20552

RE: CFPB v. United Guaranty, File No. 2011-0024-02

IV. RECORD-KEEPING PROVISION

IT IS FURTHER ORDERED that, for a period of six (6) years from the date of entry of

this Order, United Guaranty and its successors and assigns shall retain all records and documents necessary to demonstrate full compliance with this Order, including but not limited to:

A. All contracts reflecting reinsurance policies or arrangements sought or obtained by United Guaranty following the date of this Order, or otherwise in force as of the date of this Order.

B. All copies of acknowledgements of receipt of this Order required by Section V, and all reports submitted to the CFPB pursuant to Section III.

C. All customer files, including any records of customer complaints, on accounts including Captive Mortgage Reinsurance Arrangements.

D. All records of any reinsurance claims pursued by the Company under a Captive Mortgage Reinsurance Arrangement, the disposition of those claims, and a complete accounting of all funds received by United Guaranty in connection with those claims.

V. DISTRIBUTION OF ORDER

IT IS FURTHER ORDERED that, during the ten (10) years after entry of this Order, United Guaranty shall deliver a copy of this Order to all principals, officers, and directors. United Guaranty must also deliver copies of this Order to all of its employees, agents, and representatives who had responsibilities or business duties relating to Captive Mortgage Reinsurance Arrangements. United Guaranty must also deliver copies of this Order to all of its employees, agents, or representatives who are engaged in or otherwise responsible for

Case 1:13-cv-21189-KMW Document 5 Entered on FLSD Docket 04/08/2013 Page 12 of 15 2014-CFPB-0002 Document 43-W Filed 10/31/2014 Page 13 of 16

compliance with this Order. United Guaranty shall deliver this Order to current personnel within thirty (30) days after the date of service of this Order, and to new personnel or personnel whose responsibilities have changed to include duties covered by this Order, within thirty (30) days after the person assumes such position or responsibilities. United Guaranty must secure a signed and dated statement acknowledging receipt of this Order within thirty (30) days of delivery from all persons receiving a copy of this Order under this Section.

VI. ACKNOWLEDGMENT OF RECEIPT OF ORDER

IT IS FURTHER ORDERED that United Guaranty, within thirty (30) days of receipt of this Order as entered by the Court, must submit to the CFPB a duly sworn statement acknowledging receipt of this Order.

VII. RELEASE

The CFPB releases and discharges United Guaranty, and its affiliates, directors, officers, agents, servants and employees from all potential liability that has been or might have been asserted by the CFPB based on the captive mortgage reinsurance practices described in the Complaint, to the extent such practices occurred prior to the entry of this Order. Notwithstanding the foregoing, the practices alleged in the Complaint may be utilized by the CFPB in future enforcement actions against United Guaranty and its affiliates, including, without limitation, to establish a pattern or practice of violations or the continuation of a pattern or practice of violations, or to calculate the amount of any penalty. This release shall not preclude or affect any right of the CFPB to determine and ensure compliance with the terms and provisions of this Order, or to seek penalties for any violations thereof.

Case 1:13-cv-21189-KMW Document 5 Entered on FLSD Docket 04/08/2013 Page 13 of 15 2014-CFPB-0002 Document 43-W Filed 10/31/2014 Page 14 of 16

VIII. RETENTION OF JURISDICTION

IT IS FURTHER ORDERED that this Court shall retain jurisdiction of this matter for

purposes of construction, modification, and enforcement of this Order.

IX. FINAL JUDGMENT AND ORDER

The parties hereby consent to the terms and conditions of this Order as set forth above

and consent to the entry thereof.

IT IS DONE AND ORDERED this $\frac{54}{1000}$ day of $\frac{1}{1000}$, 2013 in Chambers in Micano, Florida. UNITED STATES DISTRICT JUDGE

Conformed Copies to:

All Parties

Case 1:13-cv-21189-KMW Document 5 Entered on FLSD Docket 04/08/2013 Page 14 of 15 2014-CFPB-0002 Document 43-W Filed 10/31/2014 Page 15 of 16

THE UNDERSIGNED HEREBY CONSENT TO ENTRY OF THIS ORDER

On behalf of Plaintiff Consumer Financial Protection Bureau

Kent Markus Enforcement Director

Donald R. Gordon (Special Florida Bar Number #A5501854) Kimberly J. Ravener Navid Vazire Crystal Sumner Attorneys for Plaintiff

Consumer Financial Protection Bureau 1700 G Street, NW Washington, DC 20552 (202)435-7357

DATED April 4, 2013.

THE UNDERSIGNED HEREBY CONSENT TO ENTRY OF THIS ORDER

On behalf of Defendant United Guaranty

Brian M. Gould

Chief Operating Officer United Guaranty Corporation

2/ _____, 2013. DATED

William A. Burck

Attorney for Defendant United Guaranty Corporation

3/19, 2013. DATED_

EXHIBIT X



August 6, 1997

OFFICE OF THE ASSISTANT SECRETARY FOR HOUSING-FEDERAL HOUSING COMMISSIONER

> Mr. Sandor Samuels General Counsel Countrywide Funding Corporation 155 N. Lake Avenue Pasadena, California 91109

Dear Mr. Samuele;

· Last year the Department of Housing and Urban Development (the Department) sought from you information on the captive reinsurance program of Amerin Guaranty Corporation (Amerin) with Countrywide Home Loans (Countrywide) and its affiliated reinsurer, Charter Reinsurance (Charter). You then requested that the Department clarify the applicability of Section 8 of the Real Estate Settlement Procedures Act (RESPA) to captive reinsurance programs. For the reasons set forth below, we have concluded that, so long as payments for reinsurance under captive reinsurance arrangements are solely "payment for goods or facilities actually furnished or for services actually performed, " these arrangements are permissible under RESPA. See paragraph $\theta(c)(2)$ of RESPA, 12 U.S.C. § 2607(c)(2). The following details the facts concerning captive reinsurance programs as we understand them, relevant law, and how the Department will scrutinize these arrangements to determine whether any specific captive reinsurance program is permissible under RESPA.

I. <u>BACKGROUND</u>

A typical captive reinsurance arrangement involves a mortgage lender acting in concert with a fully licensed reinsurance affiliate of the mortgage lender and an unaffiliated primary mortgage insurer. The sole purpose of the reinsurance affiliate is to reinsure loans which the affiliated mortgage lender originates and which the unaffiliated, primary mortgage insurance company insures. The primary mortgage insurer and the reinsurer enter into a contract under which the primary insurer agrees to pay the reinsurer an agreed upon portion of the mortgage insurance premiums for loans originated by the lender and insured by the primary insurer. The lender, therefore, has a financial interest in having the primary insurer in the captive reinsurance program selected to provide the mortgage insurance. Premiums paid for the reinsurance may be net of an agreed upon "ceding commission," which represents the reinsurer's share of the costs of administering the book of insured business.

Under the contract between the primary insurer and the reinsurer, the reinsurer posts capital and reserves satisfying the laws of the state in which it is chartered and may also establish an additional security fund to ensure that, when a claim against the reinsurer is made, funds will exist to satisfy the claim. In exchange for a portion of mortgage insurance premiums (minus a ceding commission, if applicable) to be paid by the primary insurer, the reinsurer obligates itself to reimburse the primary insurer for an agreed portion of claims that may require payment under the contract. Under different reinsurance arrangements, the reinsurance obligations generally take one of two forms. The first is an "excess loss" arrangement, under which the primary insurer pays, and is solely responsible for, claims arising out of a given book of business up to a predetermined amount, after which the reinsurer is obligated to reimburse the primary insurer's claims up to another predetermined amount. Thereafter, the primary insurer is solely responsible for claims in excess of the reinsurer's tier of losses on a given book. A second type of contract is the "quota share" contract, under which the reinsurer would bear a portion of all insured losses.

Under captive arrangements of which the Department is aware, some degree of disclosure is provided to the consumer about the arrangement and some opportunity is accorded to the consumer to choose whether or not to have the loan insured through a captive reinsurance program.

II. LEGAL ANALYSIS

Subsection 8(a) of RESPA provides that "[n]o person shall give and no person shall accept any fee, kickback, or thing of value pursuant to any agreement or understanding, oral or otherwise, that business incident to or a part of a real estate settlement service involving a federally related mortgage loan shall be referred to any person." 12 U.S.C. § 2607(a). "Thing of value" is further described in the Department's regulations as including "without limitation, monies, things, discounts, salaries, commissions, fees, duplicate payments of a charge, ' stock, dividends, distributions of partnership profits, franchise royalties, credits representing monies that may be paid at a

5

future date, the opportunity to participate in a money-making program...." 24 C.F.R. § 3500.14(d). In addition, subsection 8(b) prohibits the giving or receipt of any portion, split or percentage of any charge made or received for the rendering of a real estate settlement service "other than for services actually performed." 12 U.S.C. § 2607(b). These prohibitions against paying for referrals and against splitting fees are very broad and cover a variety of activities.

Subsection 8(c) of RESPA sets forth various exemptions from these prohibitions. It provides, in relevant part, that nothing in section 8 shall be construed as prohibiting "(2) the payment to any person of a bona fide salary or compensation or other payment for goods or facilities actually furnished or for services actually performed." 12 U.S.C. § 2607(c)(2).

The Department's view of captive reinsurance is that the arrangements are permissible under RESPA if the payments to the reinsurer: (1) are for reinsurance services "actually furnished or for services performed" and (2) are <u>bona fide</u> compensation that does not exceed the value of such services.

The rationale behind this two-step analysis is that in instances in which a lender selects the mortgage insurer, including under a captive reinsurance arrangement, the lender's actions would constitute a referral of loans to a mortgage insurer, by influencing the borrower's selection of his or her mortgage insurer. See 24 C.F.R. § 3500.14(f) (definition of "referral"). If the lender or its reinsurance affiliate is merely given a thing of value by the primary insurer in return for this referral, in monies or the opportunity to participate in a money-making program, then section 8 would be violated; the payment would be regarded as payment for the referral of business or a split of fees for settlement services. If, however, the lender's reinsurance affiliate actually performs reinsurance services and compensation from the primary insurer is bona fide and does not exceed the value of the reinsurance, then such payments would be permissible under subsection $\vartheta(c)$. Conversely, any captive reinsurance arrangement in which reinsurance services are not actually performed or in which the payments to the reinsurer are not bona fide and exceed the value of the reinsurance would violate section 8 as an impermissible referral fee.

З

ĸ

A. Analysis of Specific Captive Reinsurance Arrangements

The Department will analyze captive reinsurance arrangements to determine if the arrangements comply with RESPA. Factors which may cause the Department to give particular scrutiny to an arrangement and cause it to apply the test set forth in Part II(B) of this analysis include, but are not limited to, the following:

1. The amount charged directly or indirectly to the consumer for mortgage insurance in a captive program is greater than the amount charged to the consumer for mortgage insurance not involving reinsurance for a similar risk.

2. The costs (premiums minus a ceding commission, if applicable) paid to the captive reinsurer are greater than the cost for comparable non-captive reinsurance available in the market.

3. The lender restricts its mortgage insurance business in whole or to a large extent to a primary mortgage insurer that has a reinsurance agreement with the lender's captive reinsurer.

4. Any major secondary market institution refuses to purchase mortgages insured under a particular captive reinsurance agreement or places special conditions on such purchases.

5. Any credit rating agency reduces the rating of the primary mortgage insurer in whole or in part because of agreements with captive reinsurers.

6. Any State regulatory body questions the adequacy of the reserves maintained by the primary mortgage insurer or the captive reinsurer.

7. The primary insurer's agreement to reinsure is conditioned on the affiliated lender's agreement to refer all of or a predetermined volume of its mortgage insurance business to the primary insurer, or the terms of the agreement (such as the percentage of the premium per loan reinsured that is paid to the reinsurer by the primary insurer) fluctuate depending on the volume of the primary insurance business referred by the lender to the primary insurer. The presence of either of these conditions makes it more likely that at least a portion of the compensation paid to the reinsurer is for the referral of mortgage insurance business.

4

5

8. Adequate consumer disclosure is not provided. The Department believes that consumers would be well served by a meaningful disclosure¹ and a meaningful choice² for consumers about having their loans included in a captive reinsurance program. A demonstrated willingness to provide such a disclosure may indicate that the arrangement is designed to provide real reinsurance.

The Department does not consider any of these eight factors to be determinative of whether an arrangement merits scrutiny by the Department, nor does it regard the absence of any of these factors to be determinative that further scrutiny is not merited. In addition, as noted in Part II(B), the Department may consider these eight factors in applying the test in Part II(B), to the extent applicable.

B. <u>Test for Whether a Captive Reinsurance Arrangement Violates</u> <u>RESPA</u>

Where the Department scrutinizes a captive reinsurance arrangement, it will apply a two-part test for determining whether the arrangement violates RESPA. The Department will first determine whether the reinsurance arrangement meets three requirements that establish that reinsurance is actually being provided in return for the compensation. If one or more of the requirements is not met, the inquiry will end, and the arrangement will be regarded as an impermissible captive reinsurance arrangement under RESPA. If all of the requirements are met, the Department will determine whether the compensation exceeds the value of the reinsurance. To facilitate its analysis, the Department may use information obtained from the lender, the primary insurer, the captive reinsurer, or other sources, including data on the rate, magnitude, and timing of default losses and mortgage insurance payments and any other

A meaningful disclosure would reveal that the captive reinsurance arrangement exists, that the lender stands to gain financially under the arrangement, and that the consumer may choose not to have his or her insurance provided by an insurer in such an arrangement.

² A meaningful choice whether to participate would provide the consumer an easy, non-burdensome opportunity to opt out by, for example, indicating a preference one way or the other on a form.

information necessary to undertake the analysis and may exercise its subpoena authority pursuant to 24 C.F.R. part 3800 to obtain such information.

1. Determining that Reinsurance is Actually Being Provided in Return for the Compensation

To determine that a real service--reinsurance--is performed by the reinsurer for which it may legally be compensated, the following requirements must be satisfied:

a. <u>There must be a legally binding contract for</u> reinsurance with terms and conditions conforming to industry standards.

b. The reinsurer must post capital and reserves satisfying the laws of the state in which it is chartered and the reinsurance contract between the primary insurer and the reinsurer must provide for the establishment of adequate reserves to ensure that, when a claim against the reinsurer is made, funds will exist to satisfy the claim. Unless the reinsurer is adequately capitalized and adequate reserves (which may include letters of credit or guarantee arrangements) and funds are available to pay claims, real services are not being provided.

c. <u>There must be a real transfer of risk.</u> The reinsurance transaction cannot be a sham under which premium payments (minus a ceding commission, if applicable) are given to the reinsurer even though there is no reasonable expectation that the reinsurer will ever have to pay claims. This requirement for a real transfer of risk would clearly be satisfied by a quota share arrangement, under which the reinsurer is bound to participate <u>pro rata</u> in every claim. The requirement could also be met by excess loss arrangements, if the band of the reinsurer's potential exposure is such that a reasonable business justification would motivate a decision to reinsure that band. Unless there is a real transfer of risk, no real reinsurance services are actually being provided. In either case, the premiums paid (minus a ceding commission, if applicable) must be commensurate to the risk, as discussed in Part II(B) (2).

In evaluating these requirements, the Department may also consider the factors in Part II(A), to the extent relevant. If any of the requirements in this Part II(B)(1) is not met, the arrangement will be regarded as an impermissible reinsurance arrangement under RESPA. If any of the requirements is not met, the "service" being compensated would appear to be the lender's referral of business to the mortgage insurer, which RESPA prohibits.

2. <u>Determining that the Compensation Paid for Reinsurance Does</u> Not Exceed the Value of the Reinsurance

If the requirements in Part II(B)(1) for determining that reinsurance is actually being provided in return for the compensation are met, the Department will then determine whether the compensation paid for reinsurance does not exceed the value of the reinsurance. The Department will evaluate whether the compensation is commensurate with the risk and, where warranted, administrative costs. The Department's evaluation of this requirement may:

-- Compare, using relevant mathematical models, the risk borne by the captive reinsurer with the payments provided by the primary insurer.

-- Analyze the likelihood of losses occurring, the magnitude and volatility of possible losses, the amount of payments received, the timing of the payments and potential losses, current market discount rates, and other relevant factors.

-- Take into account the relative risk exposure of the primary lender and the captive reinsurer.

-- Consider the extent to which the lender or the firm controlling the captive reinsurer is shielded from potential losses by inadequate reserves and a corporate structure that segregates risks.

-- Examine other financial transactions between the lender, primary insurer, and captive reinsurer to determine whether they are related to the reinsurance agreement.

-- Examine whether the ceding commission is commensurate with the administrative costs assumed by the primary insurer.

In making this evaluation, the Department may also consider the factors in Part II(A), to the extent relevant. If the Department concludes that the compensation paid for the reinsurance exceeds the value of the reinsurance pursuant to the analysis in this Part II(B)(2), the arrangement will be regarded as an impermissible reinsurance arrangement under RESPA and the payments exceeding the value of the reinsurance will be considered a referral fee or unearned fee.

III. CONCLUSION

In setting forth this analysis, the Department notes the trend in the mortgage market toward increased diversification of risk. The Department welcomes such trends to the extent that such arrangements increase the availability of mortgage credit. Where RESPA would not preclude such arrangements, the Department would generally support them.

The Department believes the system of mortgage insurance and reinsurance is not necessarily comparable to other types of settlement services. Thus, the Department could analyze other settlement service programs differently, depending on the facts of the particular program.

I trust that this guidance will assist you to conduct your business in accordance with RESPA.

Sincerely,

limbuo P.

Nicolas P. Retsinas Assistant Secretary for Housing-Federal Housing Commissioner

cc: Mr. Randolph C. Sailer II Senior Vice President and General Counsel Amerin Guaranty Corporation 200 East Randolph Drive, 49th Floor Chicago, IL 60601-7125

EXHIBIT Y



2009 WL 3288775 (E.D.Cal.)

Page 1

For Opinion See 2013 WL 5816730, 2013 WL 3935054, 2013 WL 2146925, 2013 WL 1278509, 2013 WL 684388, 659 F.Supp.2d 1094

United States District Court, E.D. California. Dept.: 2 Fresno Division Efrain MUNOZ, et al., individually and on behalf of all others similarly situated, Plaintiffs, v. PHH CORPORATION, et al., Defendants.

No. 108CV00759. January 26, 2009.

Date: February 2, 2009 Time: 1:30 p m.

Defendants' Reply in Further Support of Their Motion for Judgment On the Pleadings

Joseph S. Genshlea, State Bar No. 36369, weintraub genshlea chediak, a law corporation, 400 Capitol Mall, 11th Floor, Sacramento, CA 95814, (916) 558-6000-Main, (916) 446-1611 -Facsimile.

Mitchel H. Kider, State Bar No. 116479, David M. Souders (admitted pro hac vice), Vanessa I. Lam, State Bar No. 223254, Weiner Brodsky Sidman Kider PC, 1300 Nineteenth Street, NW, 5th Floor, Washington, DC 20036, (202) 628-2000-Main, (202) 628-2011-Facsimile, Attorneys for Defendants, Phh Corporation, Phh Mortgage, Corporation, PHH Home Loans, LLC, and Atrium Insurance Corporation.

Judge: Hon. Anthony W. Ishii.

INTRODUCTION

Plaintiffs' Opposition misses the mark. While plaintiffs attempt to recharacterize the subject of their Complaint as "private mortgage insurance," the fact remains that the allegations focus squarely on the reinsurance process that occurs on behalf of pools of loans, pursuant to contracts between the primary insurers and the reinsurers, and without borrower involvement. As such, mortgage reinsurance is not a "settlement service" covered by RESPA, and plaintiffs' claim fails as a matter of law.

As to defendants' lack of standing argument, plaintiffs acknowledge that the filed rate doctrine precludes them from relying on an "overcharge" allegation to confer standing. While plaintiffs attempt to argue that the filed rate doctrine does not bar a claim seeking relief under a consumer protection statute such as RESPA, in fact, because plaintiffs are challenging a structure and process that fall within the primary jurisdiction of the California and Pennsylvania De-

partments of Insurance, they lack standing to pursue their claim under the guise of RESPA. Indeed, plaintiffs' Complaint is a baseless attempt to intrude on the authority of the California Insurance Commissioner, as well as on the insurance commissioners of other states. While plaintiffs repeatedly refer to private mortgage reinsurance as a "scheme," nowhere in their lengthy memorandum do they even mention the fact that the California legislature has specifically authorized the practice of private mortgage reinsurance; thus, this attempt by plaintiffs to litigate the legitimacy of such reinsurance directly infringes on the authority of the California Insurance Commissioner.

Plaintiffs' alternative argument that, even in the absence of any overcharge, they are entitled to a "kickback-free" settlement, is not supported by the plain language of RESPA or the most recent case law on the subject. Once again, the fundamental premise of plaintiffs' argument is that private mortgage reinsurance is a sham based on their assertion that no risk has been assumed by the reinsurer, Atrium. But this is an argument plaintiffs are not entitled to make since the California legislature has specifically authorized the use of reinsurance in connection with private mortgage insurance, and it is now up to the California Insurance Commissioner, not the courts, to determine the validity of the reinsurance arrangements at issue here. Therefore, the Court should conclude that plaintiffs lack standing to pursue their RESPA claim.

ARGUMENT

I.THIS CASE IS UNDENIABLY ABOUT REINSURANCE

As explained in defendants' opening brief, plaintiffs' RESPA claim fails for the fundamental reason that the reinsurance process plaintiffs complain about is not a "settlement service" under REPSA. The mortgage reinsurance process is a transaction separate and apart from the borrower's loan closing. As plaintiffs described it, mortgage reinsurance is acquired pursuant to contracts between the primary insurers and the reinsurers, on behalf of pools of loans. Compl.¶¶ 39, 61. The application of RESPA Section 8 is limited, however, to services performed, and costs payable, at or before the closing of an individual borrower's loan. 12 U.S.C. § 2617; *Bloom v. Martin*, 77 F.3d 318, 321 (9th Cir. 1996).

In their Opposition, plaintiffs attempt to rewrite their Complaint and assert that this case "addresses not reinsurance but rather, private mortgage insurance 'provided in connection with a real estate settlement." Opp. at 1. Plaintiffs' claim is belied, however, by their Complaint allegations which are directed solely at the reinsurance process whereby "the primary insurer pays Atrium a percentage of the premiums paid by borrowers on a particular pool of loans; in return, Atrium agrees to assume a portion of the insurer's risk with respect to the loans involved." Compl. 61. See also Id. ¶¶ 39-69 (discussing mortgage reinsurance industry, HUD's commentary on captive reinsurance arrangements, and PHH's captive reinsurance arrangements).^[FN1]

FN1. Had plaintiffs intended to complain about their private mortgage insurance, it is axiomatic that they would have named the private mortgage insurance companies, i.e., the so-called "givers" of the alleged kickbacks or unearned fees, as parties to this action. The fact that those entities are not named as parties is further indication that the focus of this suit is squarely on the reinsurance process.

While plaintiffs cite to cases finding that private mortgage insurance is a settlement service under RESPA, see Opp. at 7-8, those cases are inapposite to the issue here. Defendants are not claiming that private mortgage insurance is not a

settlement service under RESPA; rather, it is the mortgage reinsurance transaction, which occurs which respect to pools of loans, pursuant to contracts between the primary insurers and the reinsurers, and without borrower involvement, that is not a settlement service and, therefore, not covered by RESPA. Plaintiffs attempt to sidestep this fact by claiming that defendants' "focus on the timing and nature of the reinsurance is inappropriate and irrelevant." Opp. at 8. Contrary to plaintiffs' assertion, the "timing and nature" of reinsurance" is certainly relevant to the inquiry of whether it constitutes a settlement service under RESPA. Indeed, under plaintiffs' theory that timing is of no consequence, any future provision of services in connection with a loan could be actionable under Section 8 of RESPA. This is not what Congress intended, as is clear from RESPA's definition of "settlement services" which is limited to services provided "in connection with a real estate settlement." 12 U.S.C. § 2602. Moreover, the nature of the mortgage reinsurance process is important because, like secondary market transactions involving the purchase and sale of mortgage loans, it is conducted separate and apart from the closing, involves pools of loans, and is accomplished through contracts between the parties. As such, the reinsurance process falls outside the scope of RESPA.

Therefore, the Court should find that defendants are entitled to judgment on the pleadings because reinsurance is not a "settlement service" covered by RESPA.

II. PLAINTIFFS CANNOT AVOID THE FILED RATE DOCTRINE AND THE SPECIFIC STATUTORY AUTHORITY PERMITTING REINSURANCE ARRANGEMENTS

As pointed out in defendants' opening brief, plaintiffs lack standing to pursue their RESPA claim for two independent reasons. First, the filed rate doctrine precludes plaintiffs from relying on an "overcharge" allegation to confer standing. Second, the purpose and plain language of RESPA defeat plaintiffs' assertion that they have standing in the absence of an overcharge.

In their Opposition, plaintiffs tacitly concede that the filed rate doctrine defeats any claim of an alleged overcharge. Opp. at 9 ("Plaintiffs do not dispute that filed rates are per se reasonable under the filed rate doctrine and thus, no action may be brought directly challenging their fairness. Nor do Plaintiffs contest Defendants' assertion that mortgage insurance rates are filed in Pennsylvania and California."). As explained in a recent decision by a Pennsylvania district court examining a factually identical case: "Plaintiffs paid the only legal rate they could have paid for mortgage insurance in Pennsylvania. Regardless of how Defendants may have distributed the mortgage insurance premiums Plaintiffs paid, the mortgage insurance rates that Plaintiffs paid are per se reasonable in Pennsylvania." *Alston v. Countrywide Fin. Corp.*, No. 07-3508, 2008 WL 4444243, at *4 (E.D. Pa. Sept. 29, 2008).^[FN2]

FN2. Unpublished cases are arranged in alphabetical order and attached hereto as Exhibit A.

Accordingly, to the extent plaintiffs' RESPA claim is premised on the allegation that they were overcharged for mortgage insurance, the Court should conclude that plaintiffs lack standing to bring such a claim. *Id.* ("To the extent that Plaintiffs claim they have paid an artificially inflated mortgage insurance rate, Plaintiffs have no standing to bring such a claim.").

Plaintiffs contrive to escape application of the filed rate doctrine by claiming that it does not bar a suit "seeking redress under consumer protection statutes such as RESPA...." Opp. at 10. Plaintiffs rely on two cases, Kay v. Wells Fargo and

Alexander v. Washington Mutual, which both concluded that the filed rate doctrine does not bar a plaintiff from pursuing a RESPA claim alleging illegal kickbacks from a primary mortgage insurer to a reinsurer. Defendants respectfully submit that the Kay and Alexander courts' conclusion that this type of action is maintainable under RESPA is fundamentally flawed.

As set forth in defendants' opening brief, private mortgage insurance rates must be filed with and approved by the state Insurance Commissioners, who are authorized to disapprove any rate that is excessive or inadequate. 40 Pa. Stat. Ann. §§ 710-5(a); 710-7; Cal. Code Regs. Tit. 10, §§ 2641.3; 2642.7(c) & (d)(I). Thus, as plaintiffs now acknowledge, they cannot challenge the rates they paid for private mortgage insurance. Instead, what plaintiffs are complaining about is the process and structure by which the primary mortgage insurers ceded a portion of plaintiffs' premiums to Atrium for the purchase of reinsurance. According to plaintiffs, Atrium assumed little or no risk in exchange for the premiums ceded to it, and this constitutes an improper "kickback" or "fee split" in violation of RESPA.

The problem with plaintiffs' attempt to pursue their claim under RESPA, and the reasoning of Kay and Alexander, is that reinsurance falls within the jurisdiction of the California and Pennsylvania Insurance Commissioners. Under California law, a private mortgage insurer or "mortgage guarantee insurer" is authorized to reinsure with one of two types of reinsurers, as defined by statute, to write "[i]nsurance against financial loss by reason of nonpayment of principal, interest, and other sums agreed to be paid under the terms of any note or bond or other evidence of indebtedness secured by a mortgage, deed of trust, or other instrument constituting a junior lien or charge on real estate...." Cal. Code Ins. § 12640.02; see also Id. §§ 12640.095; 12640.09. [FN3] California has established specific requirements for reinsurers, including capital and reserves requirements. Id. § 12640.09. Pennsylvania also has a comprehensive regulatory scheme for reinsurers conducting business in the Commonwealth. 40 Pa. Stat. Ann. § 442 ("Reinsurance regulated").^[FN4] The regulation of insurance is the business of the states, not the federal government. McCarran-Ferguson Act, 15 U.S.C. § 1011, Declaration of Policy ("Congress hereby declares that the continued regulation and taxation by the several States of the business of insurance is in the public interest, and that silence on the part of the Congress shall not be construed to impose any barrier to the regulation or taxation of such business by the several States."). Indeed, Congress has declared that "[n]o Act of Congress shall be construed to invalidate, impair, or supersede any law enacted by any State for the purpose of regulating the business of insurance, or which imposes a fee or tax upon such business, unless such Act specifically relates to the business of insurance."). 15 U.S.C. § 1012. Given this statutory structure, RESPA cannot be used to regulate the business of reinsurance provided in connection with private mortgage insurance.^[FN5]

FN3. The applicable sections of the California and Pennsylvania Codes are attached hereto as Exhibits B and C, respectively.

FN4. Further, the Court may take judicial notice of the fact that Atrium is a New York corporation that is subject to audit and examination by the New York Department of Insurance. *See Bradberry v. T-Mobile USA, Inc.,* No. C-06-6567, 2007 WL 1241936, at *3 (N.D. Cal. Apr. 27, 2007) ("Under Rule 201 of the Federal Rules of Evidence, a court may take judicial notice of facts that are not subject to reasonable dispute because they are either generally known or capable of accurate and ready determination.").

FN5. The facts of this case are distinguishable from the case of Patton v. Triad Guaranty Ins. Corp., 277 F.3d

1294 (11th Cir. 2002), wherein the Eleventh Circuit concluded that because RESPA "specifically relates" to mortgage insurance, the action was not barred by the McCarran-Ferguson Act "which only protects against inadvertent federal regulation of insurance." 277 F.3d at 1300 (emphasis in original). Here, by contrast, because reinsurance is not a "settlement service" under RESPA, allowing plaintiffs to pursue their reinsurance suit as a RESPA claim would constitute "inadvertent federal regulation of insurance." Id.

Thus, because plaintiffs are alleging improprieties with the reinsurance structure and process, their recourse is with the Insurance Commissioners who approved the mortgage insurance rates at issue in this case and have regulatory autority over the process by which reinsurance was obtained for plaintiffs' loans. Stated otherwise, the issue of whether Atrium assumed a sufficient amount of risk for the premiums ceded to it is a question for the Insurance Commissioners to examine pursuant to the actuarial guidelines established by those regulators.^[FN6]

FN6. On the issue of whether Atrium's claims payment history has any bearing on the risk of loss it assumed, and continues to assume today, with respect to plaintiffs' loans, the Kay court was correct in its observation that "it is an indisputable fact in this case that [the reinsurer] was and remains obligated to operate as the reinsurer for each borrower's private mortgage insurance. That [the reinsurer] has yet to be called upon to make any payments in no way means that it does not continue to be liable in the event that any of the requisite contingencies occur. [The reinsurer] continues to provide a service, namely reinsurance. By definition, therefore, [the reinsurer] has provided and will continue to provide a service." *Kay v. Wells Fargo & Co.*, 247 F.R.D. 572, 576 (N.D. Cal. 2007).

III. PLAINTIFFS' INABILITY TO MAINTAIN AN OVERCHARGE ALLEGATION IS FATAL TO THEIR STANDING UNDER RESPA

As clarified in their Opposition, plaintiffs are not really complaining about the mortgage insurance rate they paid; rather, they are pursuing "a claim for the relief expressly provided to consumers by RESPA to remedy the use of prohibited unfair business practices." Opp. at 11. It is this theory, plaintiffs assert, that gives them standing to pursue their RESPA claim in the absence of any overcharge. Plaintiffs' alternative theory fails as well.

In contrast to the cases cited by plaintiffs, defendants submit that the cases cited in their opening brief, and the most recently decided Alston case, more correctly analyze the issue. The purpose of RESPA is specific: to protect individuals "from unnecessarily high settlement charges." 12 U.S.C. § 2601. It is not, as plaintiffs contend, more generally intended "to remedy the use of prohibited unfair business practices." Opp. at 11. Thus, even assuming for the sake of argument that defendants engaged in a kickback or fee splitting scheme as alleged in the Complaint, the fact that plaintiffs did not incur an inflated settlement charge, precludes them from having standing under RESPA. Alston, 2008 WL 4444243, at *5 ("The question for this court is whether a claim of such a violation, not having resulted in an inflated rate paid by Plaintiffs, can be brought by private individuals. The court finds it cannot.").

"The damages provision of Section 2607(d)(2) is the focal point of the standing analysis." Id. (quoting Carter v. Welles-Bowen Realty, Inc., 493 F. Supp. 2d 921, 924 (N.D. Ohio 2007)). According to RESPA's damages provision, [a]ny person or persons who violate the prohibitions or limitations of this section shall be jointly and severally liable to the person or persons charged for the settlement service involved in the violation in an amount equal to three times the

amount of any charge paid for such settlement service.

12 U.S.C. § 2607(d)(2).

As explained by the Alston court:

Clearly, the statute entitles persons who paid for any settlement service in violation of RESPA to receive damages equal to three times the amount of any charge paid for settlement services in violation of the statute. However, the purpose of RESPA is to protect individuals "from unnecessarily high settlement charges." 12 U.S.C. § 2601; Carter, 493 F.Supp.2d at 927. Here, where Plaintiffs have not been overcharged because of any illegal kickback or fee splitting, the court does not construe RESPA's damages provision as authorizing Plaintif's to sue for damages. Cf. *Carter*, 492 F.Supp.2d. at 924-27 (discussing the legislative history of RESPA and concluding that plaintiffs do not satisfy the injury-in-fact requirement for Article III standing where they have not been overcharged for settlement services); *Mullinax v. Radian Guar., Inc.*, 311 F.Supp.2d 474, 483 (M.D.N.C.2004) ("absent an overcharge that is contestable by the plaintiff, a plaintiff does not have standing to sue under RESPA").

Accordingly, this Court should apply the reasoning and analysis of the recent Alston decision, as well as the other cases cited in defendants' opening brief, to conclude that plaintiffs lack standing to pursue the sole count of their Complaint for violation of RESPA.

IV. PLAINTIFFS CANNOT IGNORE THE TRUE IMPLICATIONS OF THIS ACTION

Plaintiffs' Opposition makes clear that the intent of this action is to have this Court declare as illegal under RESPA the reinsurance arrangements that Atrium has with various private mortgage insurance providers. Setting aside the fact that plaintiffs and their counsel are attempting to "step into the shoes" of the California Insurance Commissioner, the other obvious implication of this lawsuit, if successful, will be to eliminate the availability of reinsurance to the private mortgage insurers who are relying on such reinsurance as part of their business models.

This Court can certainly take judicial notice of the current state of the American economy and, more specifically, the financial state of the residential mortgage industry. Foreclosures are at an all time high and lenders, including PHH Mortgage, are faced with huge potential losses. Losses suffered from foreclosures are recovered in part from private mortgage insurance which, as plaintiffs acknowledge, is purchased from independent third party providers such as PMI, Inc., and Triad Guaranty Inc. These private mortgage insurance providers rely on their reinsurance arrangements with entities such as Atrium to cover a portion of the payments that must be made under the private mortgage insurance agreements with the lenders. See, e.g., Triad Guaranty Inc.'s Form 10K, dated April 1, 2008, relevant excerpts of which are attached hereto as Exhibit D, at 32 (the fact that two lenders with whom Triad had reinsurance agreements with affiliates are in bankruptcy exposes Triad to additional potential losses since Triad must still pay on the primary insurance policies even without the ability to obtain the reinsurance payments); id. at 89-90 ("Reinsurance contracts do not relieve Triad from its obligations to policyholders. Failure of the reinsurer to honor its obligations could result in losses to Triad[.]").^[FN7] Plaintiffs attempt here to litigate the legitimacy of these reinsurance agreements without joining the entities that have both a real and substantial interest in the outcome is problematic at best, and more likely, impossible.

FN7. The Court may take judicial notice of SEC filings. Plevy v. Haggerty, 38 F. Supp. 2d 816, 821 (C.D.

Cal. 1998) (citing Kramer v. Time Warner, Inc., 937 F.2d 767, 774 (2nd Cir. 1991)).

CONCLUSION

Plaintiffs' Opposition consists almost entirely of unsupported assertions that reinsurance in connection with private mortgage insurance is a "sham transaction." While plaintiffs concede they cannot sue for purported "overcharging" in connection with the price they paid for private mortgage insurance, they claim that they are entitled to invalidate the reinsurance "arrangements" as a violation of RESPA. But plaintiffs' attempted use of RESPA for this purpose fails for a variety of reasons. First, the use of reinsurance in connection with private mortgage insurance has been specifically authorized in California. Therefore, this suit constitutes an action to take over the duties and responsibilities of the California Insurance Commissioner. Second, the question whether the reinsurance arrangements are a "sham," as plaintiffs allege, is the responsibility of the state regulators, not plaintiffs and their counsel. Third, plaintiffs' effort to challenge reinsurance, which is not a settlement service, through the purported referral of private mortgage insurance, epitomizes a fundamental problem with plaintiffs' action, that is, that the parties who will be significantly affected by this litigation, the primary mortgage insurance providers, have not been named in the suit.

For all these reasons set forth in defendants' opening brief and herein, the Court should conclude that defendants are entitled to judgment in their favor on the pleadings.

Dated: January 26, 2009

END OF DOCUMENT